

Profit from the Eagle Advantage®

### **Specification Sheet**

#### **Short Form Specifications**

Eagle Spec-Bar® Three Compartment Bar sink, model \_\_\_\_\_\_. Heavy gauge type 304 stainless steel sink bowls, body, legs, leg channels and cross rails. Three 10" x 14" x 9½"-deep stainless steel drawn sink bowls with drains and standpipe overflows. Stainless steel drainboards feature independent drains and removable perforated stainless steel inserts. T&S splash mounted faucet. Stainless steel adjustable bullet feet.



3-compartment sink with optional speed rail

#### **Options / Accessories**

- ☐ Speed rail
- ☐ Scrap basket

# 

# Spec-Bar® Three-Compartment Sinks

#### MODELS:

<b>□</b> <i>B3-3-19</i>	<b>□</b> <i>B5-3-R-24</i>	□ <i>B6-3-R-19</i>
<b>□</b> <i>B3-3-24</i>	□ B5-3-LR-19	□ <i>B6-3-R-24</i>
<b>□</b> <i>B4-3-L-19</i>	■ B5-3-LR-24	□ <i>B6-3-LR-19</i>
<b>□</b> <i>B4-3-L-24</i>	□ <i>B5.5-3-L-19</i>	□ B6-3-LR-24
<b>□</b> <i>B4-3-R-19</i>	□ <i>B5.5-3-L-24</i>	□ <i>B7-3-LR-19</i>
<b>□</b> <i>B4-3-R-24</i>	□ <i>B5.5-3-R-19</i>	□ <i>B7-3-LR-24</i>
<b>□</b> <i>B5-3-L-19</i>	□ <i>B5.5-3-R-24</i>	□ <i>B8-3-LR-19</i>
<b>□</b> <i>B5-3-L-24</i>	□ <i>B6-3-L-19</i>	□ <i>B8-3-LR-24</i>
⊐ <i>B5-3-R-19</i>	□ <i>B6-3-L-24</i>	

#### **Design and Construction Features**

- Body, legs and crossbracing constructed of type 304 stainless steel for strength and corrosion resistance.
- Backsplash, sides, bottom, front panel, drain pans, perforated inserts and bowls are constructed of 20 gauge stainless steel. Leg channels, legs and crossbracing are 16 gauge stainless steel.
- Legs are 1%" (41mm) diameter type 304 stainless steel with stainless steel bullet feet.
- Sink compartments are 10" x 14" x  $9\frac{1}{2}$ " (254 x 356 x 241mm) with T&S hot and cold water faucet.
- 19" (483mm) units feature faucet with 12" (305mm) spout; 24" (610mm) units feature double-hinged faucet.
- All faucets are backsplash mounted T&S, on 4" (102mm) centers and ½" (13mm) NPT inlet. Hot and cold water connections required.
- All models feature a backsplash mounted double-hinged T&S faucet.
- Stainless steel workboard on one or both sides with independent drain.
- Workboards feature removable perforated stainless steel insert.
- Drains are 1½" (38mm) I.P.S. threaded with nut and washer.

#### **EAGLE GROUP**

100 Industrial Boulevard, Clayton, DE 19938-8903 USA Phone: 302-653-3000 • Fax: 302-653-2065

Filolie. 302-033-3000 • Fax. 302-033-200

www.eaglegrp.com

Foodservice Division: Phone 800-441-8440 MHC/Retail Display Divisions: Phone 800-637-5100

For custom configuration or fabrication needs, contact our **SpecFAB® Division**. Phone: 302-653-3000 • Fax: 302-653-3091 • e-mail: specfab@eaglegrp.com





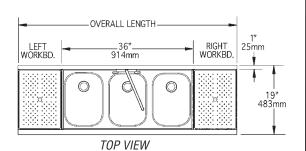


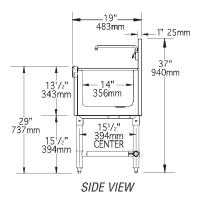
EG40.38 Rev. 04/11



# **Spec-Bar® Three-Compartment Sinks**

### 19" wide (483mm)

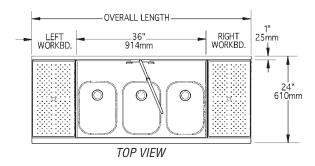


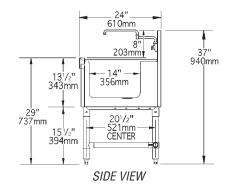


		erall ngth	drainboard length		drainboard	we	ight
model #	in.	mm	in.	mm	location	lbs.	kg
B3-3-19	36″	914	n/	/a	n/a	60	27.2
B4-3-L-19	48″	1219	12″	305	left	70	31.8
B4-3-R-19	48″	1219	12″	305	right	70	31.8
B5-3-L-19	60″	1524	24″	610	left	80	36.3
B5-3-R-19	60″	1524	24"	610	right	80	36.3
B5-3-LR-19*	60″	1524	12″	305	left & right	180	81.6
B5.5-3-L-19	66″	1676	30″	762	left	85	38.6
B5.5-3-R-19	66″	1676	30"	762	right	85	38.6
B6-3-L-19	72″	1829	36″	914	left	90	40.8
B6-3-R-19	72"	1829	36"	914	right	90	40.8
B6-3-LR-19*	72″	1829	18″	457	left & right	190	86.2
B7-3-LR-19*	84″	2134	24"	610	left & right	205	93.0
B8-3-LR-19*	96″	2438	30″	762	left & right	220	99.8

<sup>\*</sup> Sinks with two drainboards are shipped wood-crated. All others are boxed.

### 24" wide (610mm)





		rerall drainboard			drainboard	weight	
model #	in.	•	in.	•	location	lbs.	•
		mm		mm			kg
B3-3-24	36″	914	n/	′a	n/a	65	29.5
B4-3-L-24	48″	1219	12″	305	left	75	34.0
B4-3-R-24	48″	1219	12″	305	right	75	34.0
B5-3-L-24	60"	1524	24"	610	left	85	38.6
B5-3-R-24	60″	1524	24"	610	right	85	38.6
B5-3-LR-24*	60"	1524	12″	305	left & right	185	83.9
B5.5-3-L-24	66″	1676	30″	762	left	90	40.8
B5.5-3-R-24	66"	1676	30"	762	right	90	40.8
B6-3-L-24	72″	1829	36″	914	left	95	43.1
B6-3-R-24	72"	1829	36"	914	right	95	43.1
B6-3-LR-24*	72″	1829	18″	457	left & right	195	88.5
B7-3-LR-24*	84″	2134	24"	610	left & right	210	95.3
B8-3-LR-24*	96″	2438	30″	762	left & right	225	102.1

#### **EAGLE GROUP**

100 Industrial Boulevard, Clayton, DE 19938-8903 USA

Phone: 302-653-3000 • Fax: 302-653-2065

www.eaglegrp.com

Foodservice Division: Phone 800-441-8440

MHC/Retail Display Divisions: Phone 800-637-5100

Printed in U.S.A. ©2011 by Eagle Group

Rev. 04/11