

Profit from the Eagle Advantage®

Specification Sheet

Short Form Specifications

Eagle 2200 Series Cocktail Workstation, model _. Top, front, backsplash, and ice bin to be heavy gauge type 304 stainless steel. Fabricated ice bin is 8" deep, fully insulated, with 1½" drain. Unit furnished with stainless steel speed rail. Work board section to have 11/2" drain in top. 1%" galvanized tubular legs with adjustable bullet feet. Eagle 2200 Series Cocktail Workstation with Sealed-In Cold Plate, model _____. Top, front, backsplash, and ice bin to be heavy gauge type 304 stainless steel. Fabricated ice bin is 8" deep, fully insulated, with sealed-in 7-circuit cold plate and 11/2" drain. 11/4" O.D. galvanized tubular legs with adjustable bullet feet.

| Item No.: | |
|--------------|--|
| Project No.: | |
| S.I.S. No.: | |

2200 Series Cocktail **Workstations**

MODELS:

□ CWS4-22R

□ CWS4-22L

□ CWS5-22R

□ CWS5-22L

□ CWS4-22R-7

□ CWS4-22L-7

□ CWS5-22R-7

□ CWS5-22L-7



Design and Construction Features

- New bullnose front edge.
- All type 304 stainless steel work surface.
- Fabricated ice bin is insulated, 8" (203mm) deep, 75-lb. (34 kg) ice capacity, and can be located either on left or right end of unit.
- End panels are stainless steel type 430. Back and bottom are galvanized.
- 24" (610mm) stainless steel speed rail.
- Leg fixtures are welded in place.
- Non-marking plastic bullet feet.
- 1½" (38mm) NPT drain with 1½" x 4" (38 x 102mm) tailpiece.

Options / Accessories

- ☐ Stainless steel leg kits
- Additional speed rail

EAGLE GROUP

100 Industrial Boulevard, Clayton, DE 19938-8903 USA

Phone: 302-653-3000 • Fax: 302-653-2065

www.eaglegrp.com

Foodservice Division: Phone 800-441-8440 MHC/Retail Display Divisions: Phone 800-637-5100

For custom configuration or fabrication needs, contact our SpecFAB® Division.

Phone: 302-653-3000 • Fax: 302-653-3091 • e-mail: specfab@eaglegrp.com







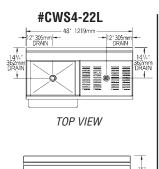
EG40.10 Rev. 08/11

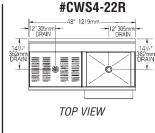


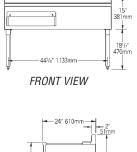
| Item No.: | |
|----------------|--|
| Project No.: _ | |
| S.I.S. No.: | |
| | |

2200 Series Cocktail Workstations

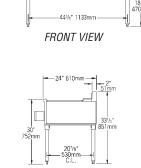








SIDE VIEW



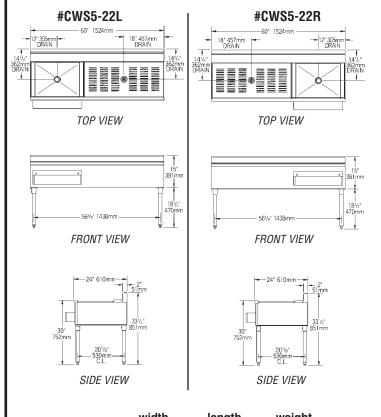
SIDE VIEW

| | width | | length | weight | |
|-----------------------|-------|-----|----------|---------|--|
| model # | in. | mm | in. mm | lbs. kg | |
| CWS4-22R | 24" | 610 | 48″ 1219 | 65 29.5 | |
| CWS4-22L | 24" | 610 | 48″ 1219 | 65 29.5 | |
| UNITS WITH COLD PLATE | | | | | |
| CWS4-22R-7 | 24" | 610 | 48″ 1219 | 95 43.1 | |

610

48" 1219

5 (1524mm) Models



| | WI | um | iei | igin | wei | gnı |
|----------------|------|------|-----|------|------|------|
| model # | in. | mm | in. | mm | lbs. | kg |
| CWS5-22R | 24" | 610 | 60″ | 1524 | 75 | 34.0 |
| CWS5-22L | 24" | 610 | 60″ | 1524 | 75 | 34.0 |
| UNITS WITH COL | D PL | .ATE | | | | |
| CWS5-22R-7 | 24" | 610 | 60″ | 1524 | 105 | 47.6 |
| CWS5-22L-7 | 24" | 610 | 60″ | 1524 | 105 | 47.6 |

Optional Stainless Steel Leg Kits

43.1

95

| add suffix # | description |
|--------------|--|
| -SL | stainless steel leg assemblies |
| -SLF | stainless steel leg assemblies & stainless steel feet |
| -SLG | stainless steel leg assemblies & stainless steel gussets |
| -SLGF | stainless steel leg assemblies, stainless steel feet & gussets |

EAGLE GROUP

CWS4-22L-7

100 Industrial Boulevard, Clayton, DE 19938-8903 USA

Phone: 302-653-3000 • Fax: 302-653-2065

24"

www.eaglegrp.com

Foodservice Division: Phone 800-441-8440 MHC/Retail Display Divisions: Phone 800-637-5100

Printed in U.S.A. ©2011 by Eagle Group

Rev. 08/11