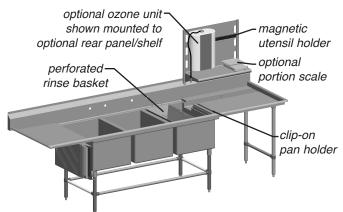
Spec-Master[®] FNP Series Coved Corner Three-Compartment Prep Sinks



Specification Sheet

Short Form Specifications

Eagle Spec-Master[®] FNP Series Three-Compartment Prep Sink, model ______. Unit constructed of 14/304, 18-8 stainless steel throughout. Sink bowls fabricated with a %" radius, with 14" water level. Drainboard "V" creased for positive drainage. Prep area with 6"-wide slanted trough and two flush nozzles. 9%" high backsplash with 1" upturn and tile edge. Legs to be 1%" O.D., stainless steel, with stainless steel gussets, stainless steel crossbracing and adjustable stainless steel bullet feet.



"R" model with trough and prep area at right end -shown with optional ozone unit

Options / Accessories

- 🗅 Lever drain
- Lever drain with overflow
- Twist handle drains
- $\hfill\square$ Overflow hole
- Sink kits
- Faucets
- Polyboard sink covers
- □ Stainless steel sink covers □ Rear panel/shelf (factory-
- Disposer collar

- Disposer switch bracket
 Undercounter refrigeration
- □ Waste disposal unit
- Trough nozzle flow controls
- Additional trough locations
- Portion scale
- Ozone unit
- Rear panel/shelf (factoryinstalled through backsplash)

Features:

- Sink with prep area.
- Multi-polyboard assembly, affixed to sink bowl in drainboard area, includes three colored polyboards.
- Includes magnetic utensil holder, custom-fit rinse basket, and removable bun pan holder.

EAGLE GROUP

100 Industrial Boulevard, Clayton, DE 19938-8903 USA Phone: 302-653-3000 • Fax: 302-653-2065 www.eaglegrp.com

Foodservice Division: Phone 800-441-8440 MHC/Retail Display Divisions: Phone 800-637-5100

For custom configuration or fabrication needs, contact our **SpecFAB® Division**. Phone: 302-653-3000 • Fax: 302-653-2065 • e-mail: quotes@eaglegrp.com

Item No.:	
Project No.:	
S.I.S. No.:	

Spec-Master[®] FNP Series Coved Corner Three-Compartment Prep Sinks

MODELS: FNP2860348TR FNP2860348TL FNP286031848TR FNP286031848TL FNP286032448TR FNP286032448TL

Top:

- Prep area with 6" (152mm)-wide slanted trough supplied with two flush nozzles.
- Optional rear panel/shelf is factory-installed through backsplash in prep area of sink (see illustration).
- Drainboard, prep area, backsplash and rolled rims are integrally welded 14 gauge type 304 stainless steel.
- All rolled edges are highlighted for enhanced appearance.
- $9\frac{1}{2}$ high backsplash with 1" upturn and tile edge.
- 1¹/₄" (29mm) faucet holes punched on 8" (203mm) centers.

Base:

- Legs: 1%" (41mm)-diameter stainless steel tubing with stainless steel gussets and fully adjustable stainless steel bullet feet.
- Crossbracing: Adjustable, 1¹/₄" (32mm)-diameter stainless steel; running left-to-right and front-to-back.
- Leg locations fall directly under sink bowl, providing increased stability and maximum weight support.
- Additional leg locations and crossbracing under prep area and drainboards longer than 24" (610mm).
- Leg gussets welded to a die-cut heavy-gauge stainless steel reinforcing corner plate.

Sink Bowls:

- 14 gauge type 304 stainless steel.
- 14" (356mm) water level, 17" (432mm) flood level.
- Sink compartments fabricated with a %" (41mm) radius, using state-of-the-art seamless welding techniques.
- Basket-type waste drain fits sink bowl's 3½" (89mm) opening and features 1½" (38mm) outlet.

Certifications / Approvals

NSF





EG20.62 Rev. 04/13

Spec sheets available for viewing, printing or downloading from our online literature library at www.eaglegrp.com

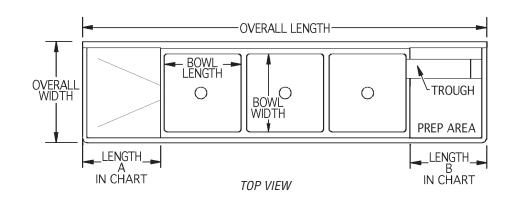
orykoplach

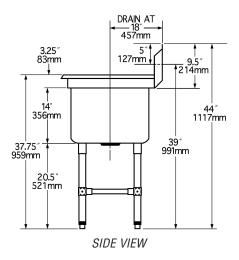
gn locations



Item No.:	
1011110	
Project No.:	
S.I.S. No.:	

Spec-Master[®] FNP Series Coved Corner Prep Sinks —Three-Compartment





		BOWL				DRAIN-		PREP		OVERALL			
		DIMENSIONS		BOARD AREA			DIMENSIONS						
	trough & prep	width		length		LENGTH A		LENGTH B		width		length	
model #	area located	in.	mm	in.	mm	in.	mm	in.	mm	in.	mm	in.	mm
FNP2860348TL	at left end	28″	711	20″	508	r	n/a	48″	1219	35″	889	115½″	2934
FNP2860348TR	at right end	28″	711	20″	508	r	n/a	48″	1219	35″	889	115½″	2934
FNP286031848TL	at left end	28″	711	20″	508	18″	457	48″	1219	35″	889	132″	3353
FNP286031848TR	at right end	28″	711	20″	508	18″	457	48″	1219	35″	889	132″	3353
FNP286032448TL	at left end	28″	711	20″	508	24″	610	48″	1219	35″	889	138″	3505
FNP286032448TR	at right end	28″	711	20″	508	24″	610	48″	1219	35″	889	138″	3505

Units with 30" and 36" drainboards ("LENGTH A") also available.

EAGLE GROUP

100 Industrial Boulevard, Clayton, DE 19938-8903 USA Phone: 302-653-3000 • Fax: 302-653-2065 www.eaglegrp.com

Foodservice Division: Phone 800-441-8440 MHC/Retail Display Divisions: Phone 800-637-5100 Printed in U.S.A. ©2013 by Eagle Group **Rev. 04/13**

Spec sheets available for viewing, printing or downloading from our online literature library at www.eaglegrp.com

Although every attempt has been made to ensure the accuracy of the information provided, we cannot be held responsible for typographical or printing errors. Information and specifications are subject to change without notice. Please confirm at time of order.