

Profit from the Eagle Advantage®

# **Specification Sheet**

#### **Short Form Specifications**

Eagle Hand Sink with 8" Centerline Faucet Holes, model #HSA-10-8. Constructed of type 304 stainless steel, all-welded with deep-drawn positive drain sink bowl, inverted "V" edge to prevent spillage and basket drain. Unit less faucet.

Eagle Hand Sink with 8" Centerline Faucet, model #HSA-10-8F. Features the same as hand sink #HSA-10-8, plus splash mounted gooseneck faucet.

Item No.:	
Project No.:	
S.I.S. No.:	

# Hand Sinks with 8" Centerline **Faucet Holes**

MODELS:

- ☐ HSA-10-8
- ☐ HSA-10-8F



#HSA-10-8



#HSA-10-8F

## **Design & Construction Features**

- Heavy gauge type 304 stainless steel all-welded construction.
- Inverted "V" edge rim retards spillage.
- Unique deep-drawn positive-drain bowl assures complete drainage to meet the most stringent health code requirements.
- Both sinks feature faucet holes centered at 8" (203mm) in place of traditional 4" (102mm) centerline.
- Model #HSA-10-8F includes #313075 splash-mount faucet with gooseneck spout.
- Water inlet: ½" (13mm) NPS.
- Drain outlet: 1½" (38mm) NPS.

### **Options / Accessories**

- □ P-trap
- ☐ Tail piece
- ☐ End splashes
- ☐ Front skirt
- ☐ Side mount wall bracket
- ☐ MICROGARD® antimicrobial protection

**EAGLE GROUP** 

100 Industrial Boulevard, Clayton, DE 19938-8903 USA

Phone: 302-653-3000 • Fax: 302-653-2065

www.eaglegrp.com

Foodservice Division: Phone 800-441-8440 MHC/Retail Display Divisions: Phone 800-637-5100

For custom configuration or fabrication needs, contact our SpecFAB® Division.

Phone: 302-653-3000 • Fax: 302-653-3091 • e-mail: guotes@eaglegrp.com





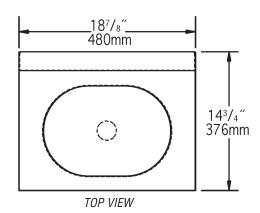


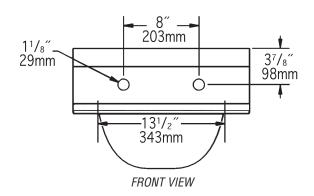
EG20.48 Rev. 03/13

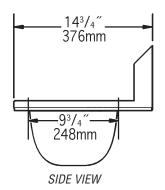


Item No.:	
Project No.:	
S.I.S. No.:	

## Hand Sinks with 8" Centerline Faucet Holes







(Please note: model #HSA-10-8 shown)

		<u>bowl size</u> width x length x depth		<u>overall size</u> width x length x height		weight	
model #	includes	in.	mm	in.	mm	lbs.	kg
HSA-10-8	8" (203mm) centerline faucet holes, basket drain	9¾" x 13½" x 6¾"	248 x 343 x 173	14¾″ x 18¾″ x 12¾″	376 x 480 x 324	10	4.5
HSA-10-8F	splash-mount faucet on 8" (203mm) center, basket drain	9¾" x 13½" x 6¾"	248 x 343 x 173	14¾" x 18¾" x 12¾"	376 x 480 x 324	12	5.4

#### **EAGLE GROUP**

100 Industrial Boulevard, Clayton, DE 19938-8903 USA

Phone: 302-653-3000 • Fax: 302-653-2065 • www.eaglegrp.com

Foodservice Division: Phone 800-441-8440

MHC/Retail Display Divisions: Phone 800-637-5100

Printed in U.S.A. ©2013 by Eagle Group Rev. 03/13