

Profit from the Eagle Advantage®

# **Specification Sheet**

### **Short Form Specifications**

Eagle Hand Sink, model \_\_\_\_\_\_. Constructed of all-welded type 304 stainless steel, with deep-drawn positive drain sink bowl, basket drain, inverted "V" edge to prevent spillage, and splash mounted gooseneck spout. Offered are the following hand sinks:

- Eagle Pedestal Style Hand Sink, model HSA-10-FA-P. Includes stainless steel pedestal base with front access panel, foot valves, p-trap and tail piece.
- Eagle Single Foot Valve Pedestal Style Hand Sink, model HSA-10-FA-1P. Includes stainless steel pedestal base with front access panel, single foot valve, P-trap and tail piece.
- Eagle Knee Pedal Hand Sink, model HSA-10-FK. Includes knee pedals and stainless steel skirt.
- Eagle Knee Pedal Hand Sink, model HSA-10-FKP. Includes single pedal knee valve and stainless steel skirt.
- Eagle Single Knee Pedal Hand Sink, model HSA-10-1FK. Includes single knee pedal and stainless steel skirt.
- Eagle Knee Pedal Hand Sink, model HSA-10-FDPK. Includes knee pedals, towel dispenser and soap dispenser.



### **EAGLE GROUP**

100 Industrial Boulevard, Clayton, DE 19938-8903 USA Phone: 302-653-3000 • Fax: 302-653-2065

www.eaglegrp.com

Foodservice Division: Phone 800-441-8440 MHC/Retail Display Divisions: Phone 800-637-5100

Knee/Foot Valve Operated Hand Sinks

Project No.:

S.I.S. No.:

#### MODELS:

☐ HSA-10-FK
 ☐ HSA-10-FKP
 ☐ HSA-10-FA-P
 ☐ HSA-10-FA-1P

# **Design and Construction Features on all sinks**

- Type 304 stainless steel all-welded construction.
- · Splash mount lead-free gooseneck spout.
- 1½" basket drain.
- Inverted "V" edge rim retards spillage.
- Deep-drawn bowl with positive drainage.

# **Knee Valve-Operated Hand Sinks**

- Model #HSA-10-FK includes individual hot & cold knee pedals.
- Model #HSA-10-FKP includes single pedal knee valve.
- Model #HSA-10-1FK comes with single knee pedal.
- Model #HSA-10-FDPK includes knee pedals, c-fold towel dispenser and soap dispenser.
- Stainless steel "skirt" on all knee valve operated hand sinks.
- Knee valve requires piping from valve to gooseneck.

## Foot Valve-Operated Hand Sinks

- Stainless steel pedestal, complete with removable front access panel, mounts to floor and wall.
- Includes splash-mount lead-free gooseneck spout, foot pedal valves, p-trap, and tailpiece.
- Model #HSA-10-FA-1P comes with single foot pedal.
- Foot valve requires piping from valve to gooseneck.

#### **Options / Accessories**

- ☐ P-trap\*
- ☐ Tail piece\*
- MICROGARD® antimicrobial protection\*\*
- \* For knee valve-operated handsinks
- \*\* See the Price List for more details about MICROGARD® for handsinks.

All Eagle Group hand sinks use lead-free faucets to meet California law #AB1953.

**Certifications / Approvals** 







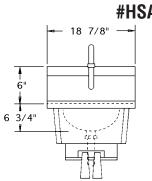
For custom configuration or fabrication needs, contact our **SpecFAB® Division**. Phone: 302-653-3000 • Fax: 302-653-3091 • e-mail: specfab@eaglegrp.com

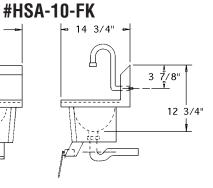
EG20.44 Rev. 05/12

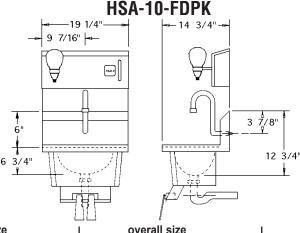


Item No.:	
Project No.:	
S.I.S. No.:	

# **Knee-Operated Wall-Mounted Units**

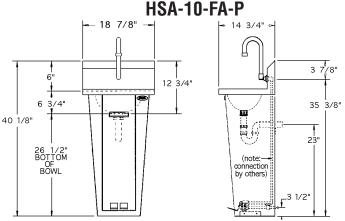






		<u>bowl size</u> width x length x depth		overall size pth width x length x height		weight	
model #	includes	in.	mm	in.	mm	lbs.	kg
HSA-10-FK	spout, knee pedals, skirt, basket drain	9¾" x 13½" x 6¾"	248 x 343 x 173	14¾" x 18¾" x 17½"	376 x 480 x 445	27	12.2
HSA-10-FKP	spout, single pedal knee valve, skirt, basket drain	9¾" x 13½" x 6¾"	248 x 343 x 173	14¾" x 18¾" x 17½"	376 x 480 x 445	27	12.2
HSA-10-1FK	spout, single knee pedal, skirt, basket drain	9¾″ x 13½″ x 6¾″	248 x 343 x 173	14¾" x 18¾" x 17½"	376 x 480 x 445	27	12.2
	spout, knee pedals, skirt, soap disp., towel disp., basket drain	9¾" x 13½" x 6¾"	248 x 343 x 173	14¾" x 19¼" x 33"	376 x 489 x 838	38	17.2

**Foot-Operated Pedestal Units** 



		<u>bowl size</u> width x length x depth		<u>overall size</u> width x length x height		wei	ght
model #	includes	in.	mm	in.	mm	lbs.	kg
HSA-10-FA-P	spout, foot pedals, p-trap, tail piece, basket drain	9¾" x 13½" x 6¾"	248 x 343 x 173	14¾" x 18¾" x 39¼"	376 x 480 x 997	32	14.5
	spout, single foot pedal, p-trap, tail piece, basket drain	9¾" x 13½" x 6¾"	248 x 343 x 173	14¾" x 18¾" x 39¼"	376 x 480 x 997	32	14.5

#### **EAGLE GROUP**

100 Industrial Boulevard, Clayton, DE 19938-8903 USA

Phone: 302-653-3000 • Fax: 302-653-2065

www.eaglegrp.com

Foodservice Division: Phone 800-441-8440 MHC/Retail Display Divisions: Phone 800-637-5100

Printed in U.S.A. ©2012 by Eagle Group

Rev. 05/12