Electronic Hand Sinks with Battery-Powered Fauce



Specification Sheet

Short Form Specifications

Eagle Battery-Powered Electronic-Eye Hand Sink, model ______. Constructed of all-welded type 304 stainless steel, with deep-drawn positive drain sink bowl, inverted "V" edge to prevent spillage, drain, and splash mounted battery-powered electronic-eye faucet, with low battery indicator light. Offered are the following hand sinks:

- Model #HSA-10-FE-B-DS. Includes deck mounted soap dispenser.
- Model #HSAN-10-FE-B-DS. 12" side-to-side. Includes deck mounted soap dispenser.
- Model #HSA-10-FDPEE-B-T. Includes waste receptacle, stainless steel skirt, paper towel dispenser, and electronic soap dispenser.
- Model #HSAP-14-ADA-FE-B. ADA-approved, with fabricated sink bowl, front loading C-fold paper towel dispenser, deck mounted soap dispenser, and stainless steel skirt.
- Model #HSA-10-FE-B-NB-MG. Features MICROGARD[®] antimicrobial protected surface, and splash mounted nail brush holder.
- Model #HSA-10-FE-B-T-NB-MG. Features MICROGARD® antimicrobial protected surface, splash mounted nail brush holder, and stainless steel waste receptacle.



HSA-10-FE-B-DS

Item No.:	
Project No.:	
S.I.S. No.:	

Electronic Hand Sinks with Battery-Powered Faucet

MODELS:

□ HSA-10-FE-B-DS □ HSA-10-FDPEE-B-T □ HSA-10-FE-B-NB-MG □ HSA-10-FE-B-T-NB-MG □ HSAN-10-FE-B-DS □ HSAP-14-ADA-FE-B

- Heavy gauge type 304 stainless steel all-welded construction.
- Unique deep-drawn positive-drain bowl assures complete drainage to meet the most stringent health code requirements.
- Inverted "V" edge rim retards spillage.
- Electronic-eye faucet conserves water and minimizes contamination.
- 6-volt battery has life span of 1-3 years depending upon usage.
- Built-in "low battery" indicator light.
- Water flow is controlled by low-voltage solenoid valve that activates when electronic eyes' sensor beam is broken.
- No electrical outlet required.
- Available wall mount and pedestal models.
- NSF approved to meet most stringent health code requirements.
- Most units have optional accessories as standard components.

Options / Accessories

- Temperature adjustment valve
- 🖵 P-trap
- 🖵 Tail piece
- 🖵 Electronic-eye
- soap/towel dispenser

Certifications / Approvals

NSF

- Waste receptacle
- Anti-scald valve
 Skirt assembly

🖵 Side splash

- U Wall brackets
- T&S battery-powered faucet

EAGLE GROUP

100 Industrial Boulevard, Clayton, DE 19938-8903 USA Phone: 302-653-3000 • Fax: 302-653-2065 www.eaglegrp.com

Foodservice Division: Phone 800-441-8440 MHC/Retail Display Divisions: Phone 800-637-5100

For custom configuration or fabrication needs, contact our **SpecFAB® Division**. Phone: 302-653-3000 • Fax: 302-653-3091 • e-mail: specfab@eaglegrp.com



EG20.49 Rev. 06/09

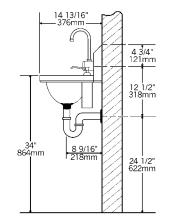
Spec sheets available for viewing, printing or downloading from our online literature library at www.eaglegrp.com

Eagle Foodservice Equipment, Eagle MHC, SpecFAB®, and Retail Display are divisions of Eagle Group. ©2009 by the Eagle Group

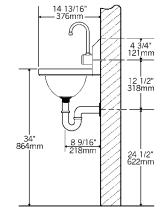


Profit from the Eagle Advantage®

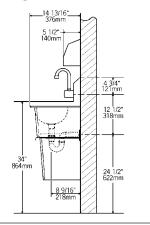
HSA-10-FE-B-DS



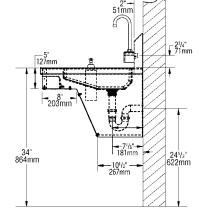
HSA-10-FE-B-NB-MG



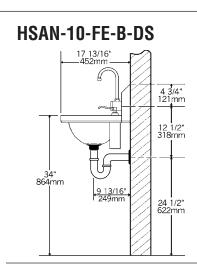
HSA-10-FDPEE-B-T



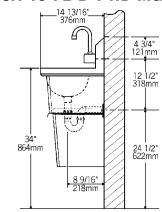
HSAP-14-ADA-FE-B







HSA-10-FE-B-T-NB-MG



		<u>bowl size</u> width x length x depth		<u>overall size</u> width x length x height		weight	
model #	includes	in.	mm	in.	mm	lbs.	kg
HSA-10-FDPEE-B-T	faucet, towel disp., elec. soap disp., waste receptacle/skirt, basket drain	9¾″ x 13½″ x 6¾″	248 x 343 x 173	14¾″ x 19¼″ x 47½″	375 x 489 x 1207	46	20.9
HSA-10-FE-B-DS*	faucet, deck-mount soap disp., basket drain	9¾″ x 13½″ x 6¾″	248 x 343 x 173	14¾″ x 18¾″ x 12¾″	375 x 480 x 324	12	5.2
HSAN-10-FE-B-DS*	faucet, deck-mount soap disp., basket drain	13½‴ x 9¾″ x 6¾″	343 x 248 x 173	17 ¹³ / ₁₆ " x 12 ¹ / ₈ " x 14 ¹ / ₄ "	452 x 308 x 362	12	5.2
HSAP-14-ADA-FE-B	faucet, c-fold towel disp. in front, deck-mount soap disp., skirt, basket drain	16″ x 14″ x 5″	406 x 356 x 127	24″ x 22″ x 24½″	610 x 559 x 623	15	6.6
HSA-10-FE-B-NB-MG**	faucet, splash-mount nail brush holder, nail brush, basket drain	9¾″ x 13½″ x 6¾″	248 x 343 x 173	14 ¹³ /16" x 18%" x 12¾"	376 x 480 x 324	12	5.2
HSA-10-FE-B-T-NB-MG**	faucet, splash-mount nail brush holder, nail brush, waste recep- tacle, basket drain	9¾″ x 13½″ x 6¾″	248 x 343 x 173	14¹¾″ x 18¾″ x 29¼″	376 x 480 x 740	29	13.1

*Overall height does not include soap dispenser globe; **Includes MICROGARD® antimicrobial protection

EAGLE GROUP

100 Industrial Boulevard, Clayton, DE 19938-8903 USA Phone: 302-653-3000 • Fax: 302-653-2065 www.eaglegrp.com

Foodservice Division: Phone 800-441-8440 MHC/Retail Display Divisions: Phone 800-637-5100 Printed in U.S.A. ©2009 by Eagle Group **Rev. 06/09**

Spec sheets available for viewing, printing or downloading from our online literature library at www.eaglegrp.com

Although every attempt has been made to ensure the accuracy of the information provided, we cannot be held responsible for typographical or printing errors. Information and specifications are subject to change without notice. Please confirm at time of order.