

Profit from the Eagle Advantage®

Specification Sheet

Short Form Specifications

Eagle Hand Sink, model HSA-10-FDP. Constructed of type 304 stainless steel, all-welded with deep-drawn positive drain sink bowl, inverted "V" edge to prevent spillage, drain, paper towel dispenser, soap dispenser and splash mounted gooseneck faucet.

Eagle Hand Sink, model HSA-10-FDPS. Features are the same as #HSA-10-FDP, plus stainless steel sink skirt.

Eagle Hand Sink, model HSA-10-FLDP. Features are the same as #HSA-10-FDP, plus polymer lever drain.

Eagle Hand Sink, model HSA-10-FODP. Features are the same as #HSA-10-FDP, plus polymer lever drain with overflow.

Eagle Hand Sink, model HSA-10-FWLDP-LRS. Features splash mount gooseneck faucet with wrist handles, towel displenser, soap dispenser, polymer lever drain, and end splashes.



#HSA-10-FDP

Options / Accessories

- P-trap
- ☐ Tail piece
- ☐ End splashes
- ☐ Front skirt**
- ☐ Side mount wall bracket
- MICROGARD® antimicrobial agent***
- ** Front skirt available only for models HSA-10-FDP and HSA-10-FDPS.
- *** For hand sinks #HSA-10-FDP and #HSA-10-FDPS only.

EAGLE GROUP

100 Industrial Boulevard, Clayton, DE 19938-8903 USA Phone: 302-653-3000 ◆ Fax: 302-653-2065

www.eaglegrp.com

Foodservice Division: Phone 800-441-8440 MHC/Retail Display Divisions: Phone 800-637-5100

For custom configuration or fabrication needs, contact our **SpecFAB® Division**. Phone: 302-653-3000 • Fax: 302-653-3091 • e-mail: quotes@eaqleqrp.com

Item No.:	
Project No.:	
S.I.S. No.:	

Hand Sinks* with Towel and/or Soap Dispenser

MODELS:

- ☐ HSA-10-FDP
- ☐ HSA-10-FDPS
- ☐ HSA-10-FLDP
- ☐ HSA-10-FODP
- ☐ HSA-10-FWLDP-LRS

Design & Construction Features

- Heavy gauge type 304 stainless steel all-welded construction.
- Inverted "V" edge rim retards spillage.
- Backsplash with a 2" (51mm) return on a 45° angle.
- ½" (13mm) NPS water inlet, 1½" (38mm) NPS drain outlet.
- Unique deep-drawn positive-drain bowl assures complete drainage to meet the most stringent health code requirements.
- All-welded towel dispenser features hinged top assembly, sight window to visually inspect towel level, quick-fill soap dispenser, and is designed to accommodate 4" x 10" (102 x 254mm) C-fold disposable paper towels.
- Comes with mounting bracket to facilitate wall mount installation.
- * Non-electric. For hand sinks with electric soap dispenser and faucets, see spec sheet #20.42.

For hand sinks with deck-mounted soap dispensers, see spec sheets #EG20.05 and #EG20.07.







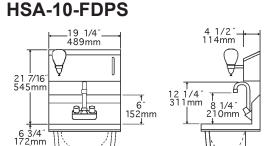
EG20.41 Rev. 02/13



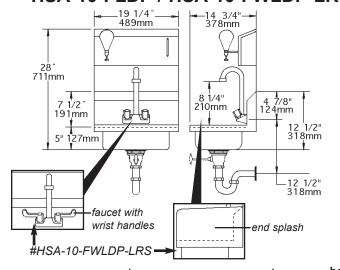
Item No.:	
Project No.:	
S.I.S. No.:	

Hand Sinks with Towel and/or Soap Dispensers

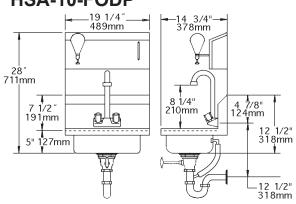
HSA-10-FDP .19 1/4″ 489mm 4 1/2" 114mm 55 7/16" 1408mm 21 7/16 545mm 12 1/4" 311mm 6″ 152_{mm} 8 1/4 " 210mm 6 3/4" 172_{mm} 12 1/2 318mm 34" 864mm 24 1/2" 623mm 8 9/16" 218mm



HSA-10-FLDP / HSA-10-FWLDP-LRS



HSA-10-FODP



	includes towel dispenser	<u>bowl size</u> width x length x depth		<u>overall size</u> width x length x height		weight	
model #	includes towel dispenser, soap dispenser, and	in.	yın x depin mm	in.	mm		kg kg
HSA-10-FDP	faucet, basket drain	9¾" x 13½" x 6¾"	248 x 343 x 173	14¾" x 19¼" x 28¼"	376 x 489 x 718	27	12.2
HSA-10-FDPS	faucet, skirt, basket drain	9¾" x 13½" x 6¾"	248 x 343 x 173	14¾" x 19¼" x 30"	376 x 489 x 762	34	15.4
HSA-10-FLDP	faucet, polymer lever drain	10" x 14" x 5"	254 x 256 x 127	14¾" x 19¼" x 28"	376 x 489 x 711	27	12.2
HSA-10-FODP	faucet, polymer lever drain w/overflow	10" x 14" x 5"	254 x 256 x 127	14¾" x 19¼" x 28"	376 x 489 x 711	27	12.2
HSA-10-FWLDP-LRS	faucet w/wrist handles, poly lever drain, end splashes	10" x 14" x 5"	254 x 256 x 127	14¾" x 19¼" x 28"	376 x 489 x 711	27	12.2

EAGLE GROUP

100 Industrial Boulevard, Clayton, DE 19938-8903 USA

Phone: 302-653-3000 • Fax: 302-653-2065

www.eaglegrp.com

Foodservice Division: Phone 800-441-8440 MHC/Retail Display Divisions: Phone 800-637-5100

Printed in U.S.A. ©2013 by Eagle Group

Rev. 02/13