

Profit from the Eagle Advantage®

# **Specification Sheet**

#### **Short Form Specifications**

Eagle Electronic-Eye Faucet Hand Sink, model HSA-10-FE. Constructed of type 304 stainless steel, all-welded with deep drawn positive drain sink bowl, inverted "V" edge to prevent spillage, basket drain, and splash-mounted electronic-eye sensor beam faucet with 120-volt AC adaptor – 120/60/1.

Model HSA-10-FOE: Same as HSA-10-FE, except polymer lever drain with overflow (instead of basket drain).

Model HSA-10-FDPE: Same as HSA-10-FE, plus paper towel/ soap dispenser.

Model HSA-10-FODPE: Same as HSA-10-FOE, plus paper towel/soap dispenser.

Model HSA-10-FDPEE: Same as HSA-10-FE, plus paper towel dispenser with built-in electronic soap dispenser.

Model HSA-10-FA-PE: Same as HSA-10-FE, plus soap dispenser, stainless steel pedestal base with front access panel, p-trap, and tailpiece.





model #HSA-10-FDPEE

model #HSA-10-FE

#### **Options / Accessories**

- ☐ Anti-scald valve ☐ Electronic-eye faucet\*
- ☐ Temperature adjustment valve
- Non-adjustable
  - "Y" inlet valve
- ☐ P-trap
- ☐ Tail piece
- ☐ Electronic-eye soap/towel disp.
- Waste receptacle\*\*
- ☐ MICROGARD® antimicrobial agent \* \* \*
- \* To order electronic hand sink with Battery-Powered Electronic-Eye Faucet in place of standard electronic faucet, add suffix "-B" to end of hand sink model number. Example: HSA-10-FE-B
- \*\* Waste receptacle available for models HSA-10-FE, HSA-10-FDPE, and HSA-10-FDPEE. \*\*\* See Product Announcement #EG8135 for more details about MICROGARD® for Hand Sinks. Available for all models except HSA-10-FOE and HSA-10-FODPE.

#### **EAGLE GROUP**

100 Industrial Boulevard, Clayton, DE 19938-8903 USA Phone: 302-653-3000 • Fax: 302-653-2065

www.eaglegrp.com

Foodservice Division: Phone 800-441-8440 MHC/Retail Display Divisions: Phone 800-637-5100

For custom configuration or fabrication needs, contact our SpecFAB® Division.

Phone: 302-653-3000 • Fax: 302-653-3091 • e-mail: quotes@eaglegrp.com

☐ HSA-10-FE ☐ *HSA-10-F0E* ☐ HSA-10-FDPE ☐ HSA-10-FDPEE ☐ HSA-10-FODPE ☐ HSA-10-FA-PE

### **Design & Construction Features**

 Heavy gauge type 304 stainless steel all-welded construction.

Project No.:

**Electronic Eye Hand Sinks** 

S.I.S. No.:

—AC Power \*

MODELS:

- Inverted "V" edge rim retards spillage.
- Water flow is controlled by low-voltage solenoid valve that activates when electronic eyes' sensor beam is broken. Sensor beam adjusts 3" to 12" (76 to 305mm).
- Unique deep-drawn positive-drain bowl assures complete drainage to meet the most stringent health code requirements.
- All-welded towel dispenser features a hinged top assembly. sight window (to inspect towel level), soap dispenser, and is designed to accommodate 4" x 10" (102 x 254mm) C-fold disposable paper towels.
- Rear features a 7½" (191mm) high backsplash with a 2" (51mm) return on a 45° angle.
- Comes with wall mounting brackets.
- 120V 15 amp electricity required. Outlet must be within 5 (1524mm) of sink. 12 volt adapter included.
- \* For hand sinks with battery-powered faucet, see EG20.49.







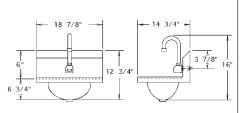
EG20.42 Rev. 03/13



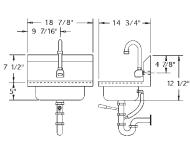
Item No.:	
Project No.:	
S.I.S. No.:	

# **Electronic Eye Hand Sinks—AC Power**

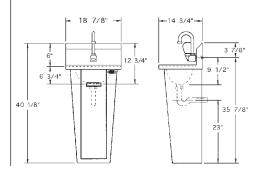
# HSA-10-FE



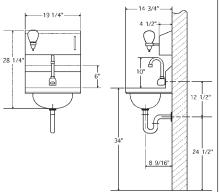
# **HSA-10-FOE**



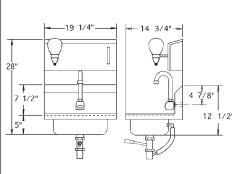
# **HSA-10-FA-PE**



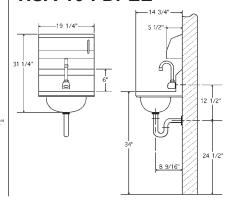
# **HSA-10-FDPE**



# **HSA-10-FODPE**



# **HSA-10-FDPEE**



Note: installation of all electronic-eye hand sinks — Water temperature is controlled by mixing hot and cold water via user-supplied mixing valve prior to solenoid. 1.5" (38mm) drain connection.

Hand sinks with battery-powered faucet, battery-powered soap dispenser and waste receptacle available.

		bowl size width x length x depth		overall size width x length x height		weight	
model #	includes	in.	mm	in.	mm		kg
HSA-10-FE	spout, electronic eye, basket drain	9¾" x 13½" x 6¾"	248 x 343 x 173	14¾" x 18¾" x 12¾"	376 x 480 x 324	14	6.3
HSA-10-FOE	spout, electronic eye, polymer lever drain with overflow	10" x 14" x 5"	254 x 256 x 127	14¾" x 18¾" x 12¾"	376 x 480 x 324	13	5.7
HSA-10-FA-PE	spout, electronic eye, soap disp., p-trap, tail piece, basket drain	9¾" x 13½" x 6¾"	248 x 343 x 173	14¾" x 18¾" x 40¾"	376 x 480 x 1036	28	12.7
HSA-10-FDPE	spout, electronic eye, soap disp., towel dispenser, basket drain	9¾" x 13½" x 6¾"	248 x 343 x 173	14¾" x 19¼" x 28¼"	376 x 489 x 718	27	12.2
HSA-10-FODPE	spout, electronic eye, soap disp., towel dispenser, polymer lever drain with overflow	10" x 14" x 5"	254 x 256 x 127	14¾″ x 19¼″ x 28″	376 x 489 x 711	27	12.2
HSA-10-FDPEE	spout, electronic eye, towel disp., electronic soap disp, basket drain	9¾" x 13½" x 6¾"	248 x 343 x 173	14¾" x 19¼" x 31¼"	376 x 489 x 794	29	13.2

### **EAGLE GROUP**

100 Industrial Boulevard, Clayton, DE 19938-8903 USA

Phone: 302-653-3000 • Fax: 302-653-2065

www.eaglegrp.com

Foodservice Division: Phone 800-441-8440

MHC/Retail Display Divisions: Phone 800-637-5100

Printed in U.S.A. ©2013 by Eagle Group

Rev. 03/13