

Profit from the Eagle Advantage®

Specification Sheet

Short Form Specifications

Eagle Panco® Open Lug Rack, model ______. All-welded aluminum construction with 1" square tubular frame and supports. Crossbracing runs side-to-side and front-to-back on top and bottom. 1%6" x 1%6" extruded aluminum angle tray slides. Slide spacing is $10^{1}\%6$ " to accommodate (6, 4, 2, or 1) lugs. Furnished with 5"-diameter casters. Shipped assembled.

	1
-	
\neg	
$ \lor $	
	0

model #OLR-6A

Options / Accessories

- ☐ Casters with locking brakes
- Rotary bumpers
- Perimeter bumper
- Vertical corner bumpers
- ☐ Pan stop
- ☐ Nesting lug bin (#NL1626)

EAGLE GROUP

100 Industrial Boulevard, Clayton, DE 19938-8903 USA Phone: 302-653-3000 • Fax: 302-653-2065

www.eaglegrp.com

Foodservice Division: Phone 800-441-8440 MHC/Retail Display Divisions: Phone 800-637-5100

• •	
For custom configuration or fabrication needs, contact our SpecFAB ®	Division.
Phone: 302-653-3000 • Fax: 302-653-3091 • e-mail: specfab@eaglegrp.com	

Item No.:	
Project No.:	
S.I.S. No.:	

Panco® Open Lug Racks

MODELS:

□ OLR-6A

□ *0LR-4A*

□ OLR-2A

 \square OLR-1A

□*NL1626*

Design and Construction Features

- · Heavy duty all-aluminum welded construction.
- Frame and supports: 1" (25mm) square aluminum tubing. Crossbracing runs side-to-side and front-to-back on top and bottom of unit.
- Tray slides: extruded aluminum angle 1% high x 1% wide x % -thick (37 x 48 x 2mm) bearing surface. Slides are riveted to frame $10^1\%$ (272mm) apart.
- Casters: 5" (127mm)-diameter non-marking swivel stem plated casters with polymer tread.
- Shipped assembled.



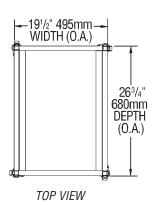


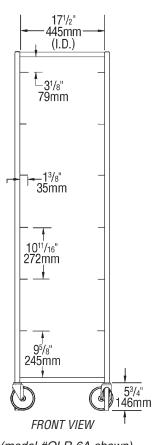
EG60.19 Rev. 08/08

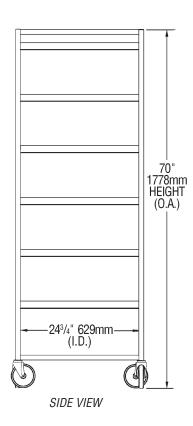


Item No.:	
Project No.:	
S.I.S. No.:	

Panco® Open Lug Racks







(model #OLR-6A shown)

		overall dimensions					slidir	ng			
	wid	lth	dep	oth	hei	ght	spac	е	lug	we	ight
model #	l in.	mm	in.	mm	in.	mm	in.	mm	capacity	lbs.	kg
OLR-6A	19½″	495	26¾"	680	70″	1778	1011/16"	272	6	25	11.3
OLR-4A	19½"	495	26¾"	680	51″	1295	1011/16"	272	4	20	9.0
OLR-2A	19″	482	26″	660	31%"	797	1011/16″	272	2	13	6.4
OLR-1A	15¾"	400	26"	660	20%"	524	n/a	a	1	9	5.4

Nesting Lug Bin

	overall dimensions ————							
	wie	dth	dep	oth	height			
model #	l in.	mm	in.	mm	in.	mm		
NL1626	16″	406	25%"	638	8½"	216		

EAGLE GROUP

100 Industrial Boulevard, Clayton, DE 19938-8903 USA

Phone: 302-653-3000 • Fax: 302-653-2065

www.eaglegrp.com

Foodservice Division: Phone 800-441-8440 MHC/Retail Display Divisions: Phone 800-637-5100

Printed in U.S.A. ©2008 by Eagle Group

Rev. 08/08