Stainless Steel Fabricated Sinks—S14 Series



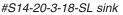
# **Specification Sheet**

## **Short Form Specifications**

Eagle Stainless Steel Fabricated Sink, model

Type 304 stainless steel sink throughout. Sink bowls, available in 20" x 20" or 28" x 20", are coved with full  $\frac{3}{4}$ " radius and feature 14" water level. Drainboards, when required, shall be "V" creased for positive drainage. 8"-high backsplash with  $\frac{3}{4}$ " upturn and tile edge. Legs to be 1%" O.D. Features stainless steel gussets, front-to-rear and end-to-end stainless steel crossbracing, and adjustable stainless steel bullet feet.





## **Options / Accessories**

- Lever drain
- Lever drain with overflow
- Twist handle drain
- Overflow hole
- Faucets

## EAGLE GROUP

100 Industrial Boulevard, Clayton, DE 19938-8903 USA Phone: 302-653-3000 • Fax: 302-653-2065 www.eaglegrp.com

## Foodservice Division: Phone 800-441-8440 MHC/Retail Display Divisions: Phone 800-637-5100

For custom configuration or fabrication needs, contact our **SpecFAB® Division**. Phone: 302-653-3000 • Fax: 302-653-3091 • e-mail: specfab@eaglegrp.com

Item No.:	
Project No.:	
S.I.S. No.:	

## Stainless Steel Fabricated Sinks —S14 Series

## MODELS:

 S14-20-1-SL
 S14-20-3-18R-SL

 S14-20-2-18R-SL
 S14-20-3-18L-SL

 S14-20-2-18L-SL
 S14-20-3-18-SL

 S14-20-2-18-SL
 S14-20-3-24R-SL

S14-20-3-24L-SL
 S14-20-3-24-SL
 S14-28-3-18-SL

## Materials

- Sink bowls: 14 gauge type 304 stainless steel.
- Top: Drainboards, backsplash and edging are heavy gauge type 304 stainless steel.
- Legs: 1%" (41mm)-diameter 18 gauge stainless steel tubing with stainless steel gussets and fully adjustable stainless steel bullet feet.
- Crossbracing: 1" (25mm)-diameter heavy-gauge stainless steel tubing, with aluminum connectors.
- Front apron: 18 gauge stainless steel.

## **Design and Construction Features**

- Sink bowls have minimum radius of ¾" (19mm), and are rectangular for maximum capacity.
- 20" x 20" (508 x 508mm) and 28" x 20" (508 x 711mm) bowls available.
- 14" (356mm) water level is standard.
- Crossbracing runs front-to-back and end-to-end.
- Swirl-away drainage.
- 8" (203mm) standard backsplash includes ¾" (19mm) upturn and tile edge for easy installation and feathering to wall/splash surface.
- Leg gussets assemblies welded adjacent to sink bowl(s).
- "V" creased drainboards for positive drainage.

## Mechanical:

- Water supply is  $\ensuremath{\mathscr{U}}^{\prime\prime}$  (13mm) IPS for hot and cold lines.
- Faucet holes are 1% (30mm)-diameter, punched on 8% (203mm) centers.
- Basket-type waste drain included fits sink bowls' 3½" (89mm) centered opening and features 1½" (38mm) outlet.

## Packaging:

Wooden skid packing.



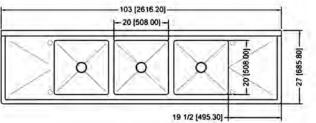


EG20.14 Rev. 03/11

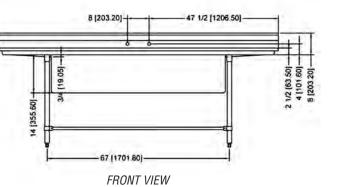
Spec sheets available for viewing, printing or downloading from our online literature library at www.eaglegrp.com Eagle Foodservice Equipment, Eagle MHC, SpecFAB®, and Retail Display are divisions of Eagle Group. ©2011 by the Eagle Group

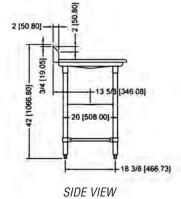
Item No.:	
Project No.:	
S.I.S. No.:	
0.1.0. 110	

## Stainless Steel Fabricated Sinks—S14 Series



TOP VIEW





(Note: Model #S14-20-3-18-SL shown)

## Sink with One Compartment

E	BOWL DIMENSIONS width length				DRAIN	RD gth	OVERALL DIMENSIONS width length				
model # i	n.	mm	in.	mm	quantity	in.	mm	in.	mm	in.	mm
S14-20-1-SL 2	20″	508	20″	508	0			27″	686	29″	737

## Sinks with Two Compartments

	BOWL DIMENSIONS width length				DRAIN	OVERALL DIMENSIONS width length					
model #	in.	mm	in.	mm	quantity	in.	mm	in.	mm	in.	mm
S14-20-2-18R-SL	20″	508	20″	508	1	18″	457	27″	686	67½″	1715
S14-20-2-18L-SL	20″	508	20″	508	1	18″	457	27″	686	67½″	1715
S14-20-2-18-SL	20″	508	20″	508	2	18″	457	27″	686	81″	2057

## Sinks with Three Compartments

	BOWL DIMENSIONS width length			DRAIN	OVERALL DIMENSIONS width length						
model #	in.	mm	in.	mm	quantity	in.	mm	in.	mm	in.	mm
S14-20-3-18R-SL	20″	508	20″	508	1	18″	457	27″	686	89½″	2273
S14-20-3-18L-SL	20″	508	20″	508	1	18″	457	27″	686	89½″	2273
S14-20-3-18-SL	20″	508	20″	508	2	18″	457	27″	686	103″	2616
S14-20-3-24R-SL	20″	508	20″	508	1	24″	610	27″	686	<b>95</b> ½″	2426
S14-20-3-24L-SL	20″	508	20″	508	1	24″	610	27″	686	<b>95</b> ½″	2426
S14-20-3-24-SL	20″	508	20″	508	2	24″	610	27″	686	115″	2921
S14-28-3-18-SL	28″	711	20″	508	2	18″	457	35″	889	103″	2616

#### **EAGLE GROUP**

100 Industrial Boulevard, Clayton, DE 19938-8903 USA Phone: 302-653-3000 • Fax: 302-653-2065 www.eaglegrp.com

Foodservice Division: Phone 800-441-8440 MHC/Retail Display Divisions: Phone 800-637-5100 Printed in U.S.A. ©2011 by Eagle Group **Rev. 03/11** 

Spec sheets available for viewing, printing or downloading from our online literature library at www.eaglegrp.com

Although every attempt has been made to ensure the accuracy of the information provided, we cannot be held responsible for typographical or printing errors. Information and specifications are subject to change without notice. Please confirm at time of order.