

Profit from the Eagle Advantage®

Specification Sheet

Short Form Specifications

Eagle Spec-Bar® Closed Base Workboard, model ______. Heavy gauge type 304 stainless steel cabinet body, legs, leg channels, and doors. Stainless steel hinged doors with locks, and adjustable stainless steel shelf. Top has 1½" drain with stainless steel removable perforated insert. Stainless steel adjustable bullet feet.

Eagle Spec-Bar 2000® Open Base Workboard, model ______. Heavy gauge type 304 stainless steel cabinet body, legs, and leg channels. Top has 1½" drain with stainless steel removable perforated insert. Stainless steel adjustable bullet feet.

Item No.:	
Project No.:	
S.I.S. No.:	

Spec-Bar® Workboard Cabinets

MODELS:	
□ <i>WBCB24-19</i>	□ <i>WB0B24-19</i>
□ <i>WBCB24-24</i>	□ <i>WB0B24-24</i>
□ <i>WBCB30-19</i>	□ <i>WB0B30-19</i>
□ <i>WBCB30-24</i>	□ <i>WB0B30-24</i>
□ <i>WBCB36-19</i>	□ <i>WB0B36-19</i>
□ <i>WBCB36-24</i>	□ <i>WB0B36-24</i>
□ <i>WBCB42-19</i>	□ <i>WB0B42-19</i>
□ <i>WBCB42-24</i>	□ <i>WB0B42-24</i>
□ <i>WBCB48-19</i>	□ <i>WB0B48-19</i>



Design and Construction Features

- Body, legs and crossbracing constructed of type 304 stainless steel for strength and corrosion resistance.
- Backsplash, bottom, sides, trim rail, shelf, drain pan and perforated insert are 20 gauge stainless steel.
- Leg mounting channels, legs and crossbracing are 16 gauge stainless steel.
- Legs are 1%" (41mm)-diameter, with stainless steel adjustable bullet feet.
- Shelf is stainless steel and adjustable.
- Cabinet has workboard surface with removable stainless insert.
- Available with or without hinged doors.
- 1½" (38mm) I.P.S. threaded drain with nut and washer.

EAGLE GROUP

100 Industrial Boulevard, Clayton, DE 19938-8903 USA

Phone: 302-653-3000 • Fax: 302-653-2065

www.eaglegrp.com

Foodservice Division: Phone 800-441-8440 MHC/Retail Display Divisions: Phone 800-637-5100

For custom configuration or fabrication needs, contact our **SpecFAB® Division**. Phone: 302-653-3000 • Fax: 302-653-3091 • e-mail: specfab@eaglegrp.com







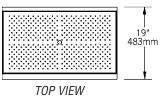
EG40.32 Rev. 04/11

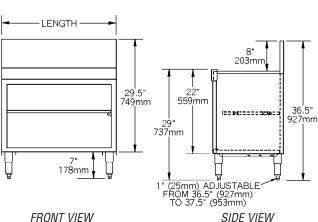


Item No.:	
Project No.:	
S.I.S. No.:	

Spec-Bar® Workboard Cabinets

19" (483mm)-wide Units





Note: model with open base shown

...with Closed Base*

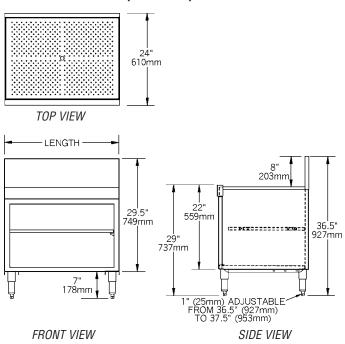
	width		length		weight	
model #	in.	mm	in.	mm	lbs. kg	j
WBCB24-19	19″	483	24"	610	50 22.7	7
WBCB30-19	19″	483	30"	762	55 24.9	9
WBCB36-19	19″	483	36″	914	60 27.2	2
WBCB42-19	19″	483	42"	1067	65 29.5	ō
WBCB48-19	19″	483	48″	1219	70 31.8	3

^{*}Locks are standard

...with Open Base

	width		length		weight	
model #	in.	mm	in.	mm	lbs.	kg
WBOB24-19	19″	483	24"	610	45	20.4
WBOB30-19	19″	483	30"	762	50	22.7
WBOB36-19	19″	483	36″	914	55	24.9
WBOB42-19	19″	483	42"	1067	60	27.2
WBOB48-19	19″	483	48″	1219	65	29.5

24" (610mm)-wide Units



Note: model with open base shown

...with Closed Base*

	width		ler	ngth	weight	
model #	in.	mm	in.	mm	lbs. kg	
WBCB24-24	24"	610	24"	610	55 24.9	
WBCB30-24	24"	610	30"	762	60 27.2	
WBCB36-24	24"	610	36″	914	65 29.5	
WBCB42-24	24"	610	42"	1067	70 31.8	
WBCB48-24	24"	610	48″	1219	75 34.0	

^{*}Locks are standard

...with Open Base

	width		ler	length		weight	
model #	in.	mm	in.	mm	lbs.	kg	
WBOB24-24	24"	610	24"	610	50	22.7	
WBOB30-24	24"	610	30"	762	55	24.9	
WBOB36-24	24"	610	36″	914	60	27.2	
WBOB42-24	24"	610	42"	1067	65	29.5	
WBOB48-24	24"	610	48″	1219	70	31.8	

EAGLE GROUP

100 Industrial Boulevard, Clayton, DE 19938-8903 USA

Phone: 302-653-3000 • Fax: 302-653-2065

www.eaglegrp.com

Foodservice Division: Phone 800-441-8440

MHC/Retail Display Divisions: Phone 800-637-5100

Printed in U.S.A. ©2011 by Eagle Group

Rev. 04/11