

Profit from the Eagle Advantage®

Specification Sheet

Short Form Specifications

Eagle Spec-Bar® Wet Waste Sink, model Heavy gauge type 304 stainless steel sink, body, legs, leg channels and cross rails. T&S deck-mounted faucet and 1½" stainless steel I.P.S. threaded drain with nut and washer. Stainless steel adjustable bullet feet.

Eagle Spec-Bar® Wet Waste Sink, model WSC12-24. Heavy gauge type 304 stainless steel cabinet base body, legs, leg channels, sink, and door. Cabinet to hold three 1-gallon containers. T&S deck-mounted faucet, and 11/2" stainless steel I.P.S. threaded drain with nut and washer. Stainless steel adjustable bullet feet.

Eagle Spec-Bar® Wet Waste Sink, model WSW18-24. Heavy gauge type 304 stainless steel sink, body, legs, leg channels and cross rails. Dry waste chute in top front. T&S splashmounted faucet, and 11/2" stainless steel I.P.S. threaded drain with nut and washer. Stainless steel adjustable bullet feet.



Item No.:	
Project No.:	
S.I.S. No.:	

Spec-Bar® **Wet Waste Sinks**

I\/I	n	n	E	9
IVI	u	v		LJ

- □ WS12-19
- **□** WS12-24
- □ WS18-19
- □ WS18-24
- □ WSC12-24
- □ WSW18-24

Design and Construction Features

- Body and legs constructed of type 304 stainless steel for strength and corrosion resistance.
- Back, backsplash, sides, bottom, front panel or front door and bowls are constructed of 20 gauge stainless steel.
- · Leg channels, legs and crossbracing are constructed of 16 gauge stainless steel.
- Legs are 1%" (41mm)-diameter, with stainless steel adjustable bullet feet.
- Sink bowl is $9\frac{1}{4}$ " x $11\frac{1}{2}$ " x 6" deep (435 x 292 x 152mm), with hot and cold water gooseneck faucet.
- All units feature T&S faucets.
- Perforated plastic removable sink strainer.
- 1½" (38mm) I.P.S. threaded drain with nut and washer.
- #WSC12-24 is a cabinet-style unit with storage space for three one-gallon chemical containers.
- #WSW18-24 features a dry waste chute.
- All units except #WSW18-24* feature T&S deck-mount faucets on 4" (102mm) centers, with ½" (13mm) NPT inlet and hot and cold water connections required.

EAGLE GROUP

100 Industrial Boulevard, Clayton, DE 19938-8903 USA Phone: 302-653-3000 • Fax: 302-653-2065

www.eaglegrp.com

Foodservice Division: Phone 800-441-8440

MHC/Retail Display Divisions: Phone 800-637-5100

For custom configuration or fabrication needs, contact our SpecFAB® Division. Phone: 302-653-3000 • Fax: 302-653-3091 • e-mail: specfab@eaglegrp.com







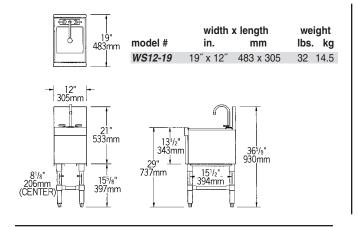
EG40.36 Rev. 04/11

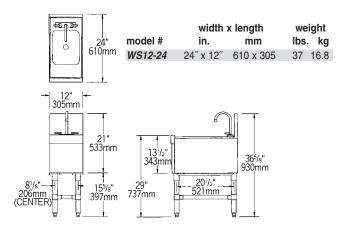
^{* #}WSW18-24 features T&S splash-mount faucet.

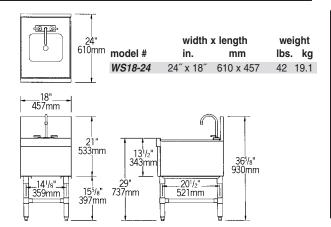


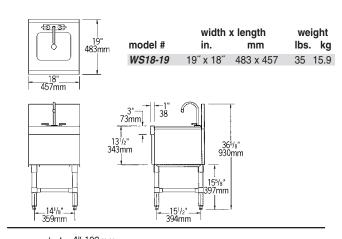
Item No.: .	
Project No.: .	
S.I.S. No.: .	

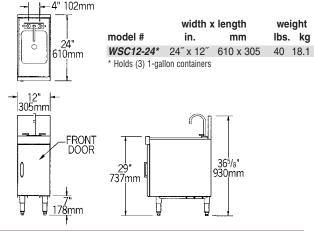
Spec-Bar® Wet Waste Sinks

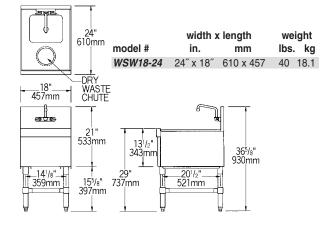












EAGLE GROUP

100 Industrial Boulevard, Clayton, DE 19938-8903 USA

Phone: 302-653-3000 • Fax: 302-653-2065

www.eaglegrp.com

Foodservice Division: Phone 800-441-8440 MHC/Retail Display Divisions: Phone 800-637-5100

Printed in U.S.A. ©2011 by Eagle Group

Rev. 04/11