Electrolux

EM Series Open Cupboard 12"

☑ Electrolux

EM Series Open Cupboard 12"

ITEM #	
MODEL #	
WIODLL #	
PROJECT NAME #	
SIS #	
ΔΙΔ#	



EM Series

Open Cupboard 12"

169028 (AV12)

Open Cupboard 12" (305 mm)

Short Form Specification

Item No.

Unit to be Electrolux Open Cupboard 12" (305 mm). Unit to be installed below Electrolux top units. Construction in stainless steel. Right-angled side edges to allow flush fitting between units. Supplied with 6" (150 mm) height adjustable, removable legs. Unit may be installed on castors.

Main Features

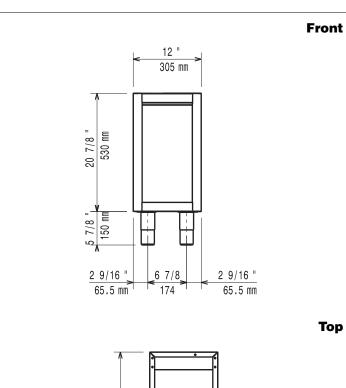
- · Unit to be installed below Electrolux top models.
- · Constructed in stainless steel with Scotch Brite finish.
- · Right-angled side edges to allow flush fitting between units.
- Supplied with 6" (150 mm) height adjustable, removable legs.
- · Unit may be installed on castors.
- Base compartment for storage of pots, pans, sheet pans, etc.
- · Included accessories: 4 pins for connection to top units.

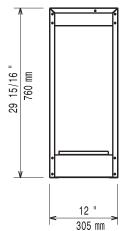


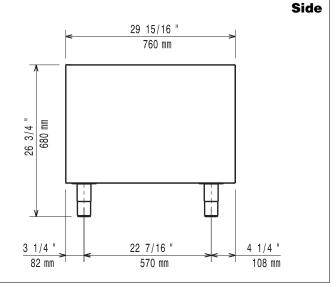
Approval:

☑ Electrolux

EM Series Open Cupboard 12"







Key Information

External dimensions, width 12 1/64" (305 mm) External dimensions, depth 29 15/16" (760 mm) External dimensions, height 26 11/16" (678 mm) Net weight: 22 lbs (10 kg) Shipping width: 14 " (355 mm) Shipping depth: 35 7/16" (900 kg) Shipping height: 34 1/4" (870 mm) Shipping weight: 29 lbs (13 kg) Shipping volume: 9.82 ft3 (0.28 m3)

> EM Series Open Cupboard 12"