

# SPECIFICATIONS

Wall Mount 8" Center Commercial Faucet

### FEATURES

- Model LK945AT08L2T
- Two hole dual handle wall mount faucet
- Quarter turn ceramic disc cartridge
- 2" offsets for adjustable inlet installation 3-3/8" to 8-1/2"
- · Solid brass construction
- Chrome finish
- · 2.2 GPM VR aerator with 1.5 and .5 GPM inserts
- Includes spout swing restriction pin

#### Model LK945AT08T4T

 Same as LK945AT08L2T except with 4" wrist blades handles

#### Model LK945AT08T6T

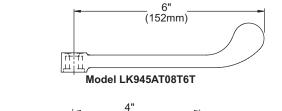
 Same as LK945AT08L2T except with 6" wrist blades handles

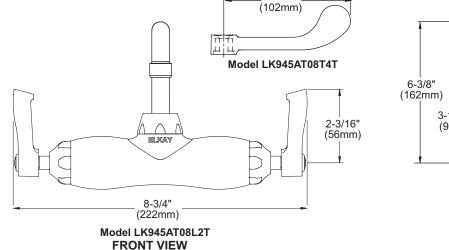
#### **COMPLIES WITH:**

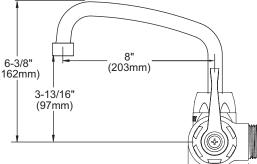
- ASME/ANSI A112.18.1
- CSA B125-01
- NSF/ANSI 61 Annex G
- ADA
- UPC/CUPC
- · IAPMO Listed
- · Certified AB1953



Models LK945AT08L2T, LK945AT08T4T, LK945AT08T6T







SIDE VIEW

1-13/16"

(45mm)

Job Name:	Item #:
Notes:	
Architect/Engineer Approval:	Date:

#### SEE OTHER SIDE FOR REPLACEMENT PARTS



## REPLACEMENT PARTS

### Wall Mount 8" Center Commercial Faucet Models LK945AT08L2T, LK945AT08T4T, LK945AT08T6T

