24" DEEP GLASS DOOR BACK BAR COOLER



EBB90G-24





Refrigeration System

- · Side mounted, self-contained and fully detachable Blizzard R290 condensing unit uses environmentally friendly, EPA-compliant R290 refrigerant with zero (0) Ozone Depletion Potential (ODP) and three (3) Global Warming Potential (GWP). Blizzard R290 is easily replaceable and requires no on-site brazing.
- · Electronically commutated (ECM) fan motors achieve rapid cooling with less energy consumption.
- · Full-length air duct ensures optimal cold air circulation.
- · Time-initiated and temperature-terminated auto defrost cycle for seamless operation.
- · Large capacity, corrosion-resistant condenser and evaporator coils.
- · Self-maintaining, energy-efficient condensate drain pan requires no external drains or electric heaters.
- · High performance, auto-reverse condenser fan motor supports compressor ventilation and condenser coil cleaning.
- · Pre-wired and ready to plug, 115V/60Hz/1Ph, NEMA 5-15P.

Cabinet Construction

- · Heavy duty stainless steel countertop with textured laminate, black vinyl exterior.
- · Open spaced interior with no walls between compartments.
- · Galvanized steel interior walls and high quality stainless steel floor.
- ·13/4" thick high density polyurethane insulation.
- · Built-in caster thread receptacles.

Lighting

· Shielded LED bar lighting with on/off switch provides bright, high color illumination at lower

- · Low emissivity double glass panes reflect UV rays for efficient cooling.
- · Black PVC door frames.
- \cdot Snap-in magnetic door gasket make cleaning and replacement an easy process.
- · High strength, die-cast door handles.
- · Pre-installed door locks keep your items safe from theft.

Shelving

- · Two epoxy coated, steel wire shelves per section.
- · Height adjustable stainless steel clips.

Temperature Control

- · Multi-function digital controller with easy to read LED display.
- · Factory preset temperature, 35°F.
- · Temperature setting range from 33°F to 54°F.
- · Audible overheat protection alarm for compressor and condenser coil.

Options

- · Additional shelving.
- · 3" or 5" swivel casters with locks.
- · 3.5" 6" height-adjustable and interchangeable legs.





















Туре	Doors	Capacity	12 oz.	12 oz.	Shelves	Refrigerant	НР	Power	Amps	Crated Weight	Exterior Dimensions		
Турс	Doors	Cu. Ft.	Cans	Bottles	Oncives	Kenigeran	• • • • • • • • • • • • • • • • • • • •	V-Hz-Ph			L	D	Н*
REF	3	28	980	609	6	R-290	1/3	115-60-1	2.5	455 lbs	89.25"	24.5"	37.25"

24" DEEP GLASS DOOR BACK BAR COOLER



EBB90G-24

EBB Series

DIMENSIONAL DATA

	L	89.25 in.	
External Dims.	D	24.5 in.	
	H*	37.25 in.	
Crated Weight	455 lbs.		
Doors/Drawers/	3		
Max Weight Sup	-		

STORAGE DATA

Net Capacity Cu. Ft. 🟲	28
Shelves	6
Barrels	-
20 oz. Bottles	-
12 oz. Bottles	609
12 oz. Cans	980
8" Mugs	-
# of Pans (Top)	-
# of Pans (Drawer)	-
Dividers	-
Trays	-

ELECTRICAL DATA

Voltage	115-60-1
Full Load Amperage	2.5A
Feed Wires w/ Ground	3
Cord Length	9ft
NEMA Plug Type	(¹) NEMA 5-15P

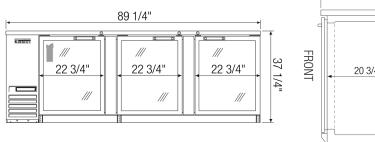
REFRIGERATION DATA

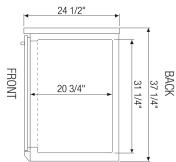
Side
R-290
1/3
2311

KEY

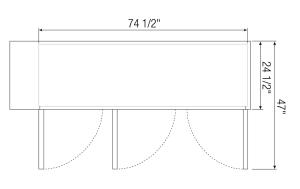
D L H FD SD GD	Door Lid Half Door Full Door Solid Door Glass Door		R REF F FRZ DUAL DR	Refrigerator Refrigerator Freezer Freezer REF/FRZ Combo Drawer			
		Elevation	Right	Plan	3D	Back	
KC							

PLAN VIEW





FRONT



Air

SIDE

TOP

AIRFLOW

ACCESSORIES & OPTIONS

- Additional Shelving
- AJL03-00
- CASA3-02
- CASA5-02
- Contact Everest Refrigeration for more information.
- Interchangeable Leg for Caster (Optional)
- 3" Overall Height Caster Assembly (3) Front (3) Rear
- 5" Overall Height Caster Assembly (3) Front (3) Rear