## 24" BACK BAR & DIRECT DRAW KEG REFRIGERATORS

EBD – Series •

• EBDS2-BB-24 • EBD2-BB-24 • EBD3-BB-24



## **Cabinet Construction**

Heavy duty stainless steel countertop, with textured and laminated black vinyl exterior. Galvanized steel interior wall and high quality stainless steel floor.

1 3/4" thick high density foamed-in-place polyurethane insulation. Built-in caster thread receptacles for all units.

## **Refrigeration System**

- Side mounted condensing unit
- Oversized condenser and evaporator coils quickly achieve and maintain desired temperature
- Forced-air cooling with oversized evaporator fan motors providing balanced airflow throughout cabinet to ensure faster temperature drop
- Removable side panel and slide-out condensing unit for convenient repair and maintenance
- Environmentally friendly CFC free R-134A refrigerant
- · Air defrost controlled by electrical timer
- Copper tube and aluminum fin evaporator with anti-corrosive coating
- Energy efficient condensate drain pan assembly heated by high side copper tube
- Pre-wired and ready to plug, 115V/60Hz/1Ph, NEMA 5-15P

#### Doors

- · Textured and laminated black exterior with galvanized steel interior
- 1 3/4" thick high density foamed-in-place polyurethane insulation
- One piece snap-in magnetic door gaskets for easy replacement
- Heavy duty recessed door handles
- Door locks

### **Draft Arms**

• NSF approved 3" diameter insulated stainless steel draft arm with air distributor

## Lighting

 Shielded vertical LED interior lighting with on/off switch for energy saving, less heat generation and enhanced illumination (available from 2015 models)

#### Shelving

- · Two epoxy coated wire shelves
- Stainless steel pilasters and shelf clips

## **Temperature Control**

- Factory preset temperature, 35°F
- Temperature setting range from 32°F to 42°F
- · Easy to set analog thermostat

#### **Options**

- 2 1/2" and 4" diameter casters (3 1/2" and 5" overall height)
- Dual faucet towers



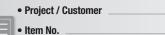
EBD2-BB-24

**Bottles** 

Cans

Bottles & Cans

EBDS2-BB-24



Model No.

# 24" BACK BAR & DIRECT DRAW KEG REFRIGERATORS

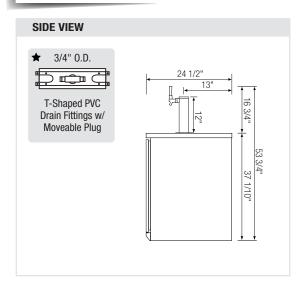
**EBD** – Series

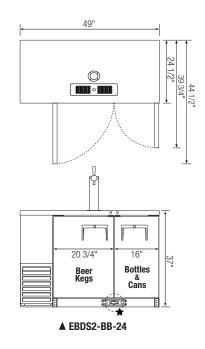
• EBDS2-BB-24 • EBD2-BB-24 • EBD3-BB-24

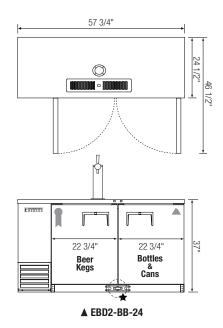


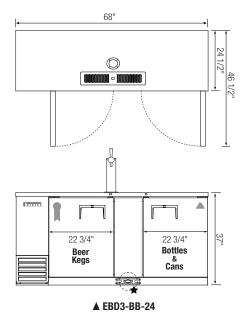
www.EVERESTref.com

## **Dimensions**









Model	Ref/ Fzr/ Dual	# of Doors	Capacity & Size of Barrels	Capacity (Cu.Ft.)	НР	Refrigerant	# of Shelves	Capacity		Power		Crated	Exterior Dimensions (Inches)			* Height does not
								12 oz. Cans	12 oz. Bottles	(V-Hz-Ph)	Amps	Weight (LBS)	L	D	н*	include towers
EBDS2-BB-24	Ref	2(SD)	(1) 1/2	13.95	1/4	R-134A	2	175	126	115-60-1	4.20	231	49	24 1/2	37	Ref = Refrigerator Fzr = Freezer Dual = Ref & Fzr Combo SD=Solid Door GD=Glass Door
EBD2-BB-24	Ref	2(SD)	(1) 1/2	16.86	1/4	R-134A	2	245	168	115-60-1	4.20	249	57 3/4	24 1/2	37	
EBD3-BB-24	Ref	2(SD)	(1) 1/2 (1) 1/4-Slim	20.41	1/4	R-134A	2	315	210	115-60-1	4.20	287	68	24 1/2	37	

Disclaimer: Product dimensions are for general purposes and not absolute value. Slight variations may exist. If dimensions are critical, please contact Everest.