CHROMATOGRAPHY REFRIGERATOR **SWING DOORS**



EMGR24C





LAB Series

Refrigeration System

- · Bottom mounted, self-contained and fully detachable Blizzard R290 condensing unit uses environmentally friendly, EPA-compliant R290 refrigerant with zero (0) Ozone Depletion Potential (ODP) and three (3) Global Warming Potential (GWP). Blizzard R290 is easily replaceable and requires no on-site brazing.
- · Electronically commutated (ECM) fan motors achieve rapid cooling with less energy consumption.
- · Full-length air duct ensures optimal cold air distribution (except EMGR5(B).
- · Air circulation guard keeps floor vents from obstruction (except EMGR5(B).
- · Time-initiated and temperature-terminated auto defrost cycle for seamless operation.
- · Large capacity, corrosion-resistant condenser and evaporator coils.
- · Self-maintaining, energy-efficient condensate drain pan requires no external drains or electric heaters.
- · High performance, auto-reverse condenser fan motor supports compressor ventilation and condenser coil cleaning.
- · Pre-wired and ready to plug, 115V/60Hz/1Ph, NEMA 5-15P.

Cabinet Construction

- · Heavy duty white coated steel interior / exterior.
- · Open spaced interior with no walls between compartments.
- · Stainless steel floor interior has rounded corners and detachable drain plug for ease of
- · 2.5" thick high density polyurethane insulation.
- · Four height adjustable screw legs.

Lighting

· Shielded LED bar lighting with on/off switch provides bright, high color illumination at lower heat output.

- · Low emissivity double glass panes reflect UV rays for efficient cooling.
- · Black PVC door frames.
- · Self-closing with adjustable torsion system for a positive seal.
- · Snap-in magnetic door gasket make cleaning and replacement an easy process.
- · High strength, die-cast door handles.

- · Four epoxy coated, steel wire shelves with airflow guard per section.
- · Height adjustable stainless steel clips.

Chromatography Features

- · Two access ports (one on each side wall) for running lines or cords. Includes heavy duty covers with lockable tabs.
- · Duplex GFCI electrical outlet inside cabinet interior provides power for stirring devices and other equipment. Includes water proof cover.

Temperature Control

- · Multi-function digital controller with easy to read LED display.
- · Factory preset temperature, 35°F. Temperature setting range from 33°F to 54°F.
- \cdot Audible overheat protection alarm for compressor and condenser coil.

Options

- · Additional shelving.
- \cdot 5" or 3" swivel casters with locks on front set.
- · 3.5" 6" height-adjustable and interchangeable legs.
- · NAMA certified, NSF compliant Health Timer Lock



















Туре	Doors	Capacity Cu. Ft.	Shelves	Refrigerant	НР	Power V-Hz-Ph	Amps	Crated Weight	Exterior Dimensions		
									L	D	H*
REF	1	25	4	R-290	1/3	115-60-1	2.5	334 lbs	28.375"	32"	80.125"

CHROMATOGRAPHY REFRIGERATOR **SWING DOORS**



EMGR24C

LAB Series

DIMENSIONAL DATA

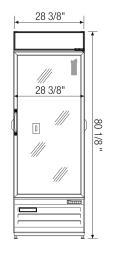
	L	28.375 in.	
External Dims.	D	32 in.	
	H*	80.125 in.	
Crated Weight	334 lbs.		
	004 103.		
Doors/Drawers/	1		
Max Weight Sup	Max Weight Support		

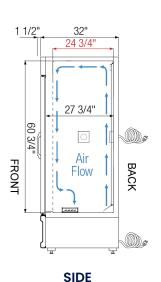
STORAGE DATA

Net Capacity Cu. Ft. 🟲	25
Shelves	4
Barrels	-
20 oz. Bottles	-
12 oz. Bottles	-
12 oz. Cans	-
8" Mugs	-
# of Pans (Top)	-
# of Pans (Drawer)	-
Dividers	-
Trays	-

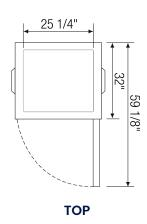
ELECTRICAL DATA

Voltage	115-60-1
Full Load Amperage	2.5A
Feed Wires w/ Ground	3
Cord Length	9ft
NEMA Plug Type	(i) NEMA 5-15P





FRONT



REFRIGERATION DATA

Compressor	Bottom		
Refrigerant	R-290		
Compressor HP	1/3		
BTU/HR [†]	2311		

KEY						
D Door L Lid H Half Door FD Full Door SD Solid Door GD Glass Door		R REF F FRZ DUAL DR	Refrigerator Refrigerator Freezer Freezer REF/FRZ Combo Drawer)	
		Elevation	Right	Plan	3D	Back

ACCESSORIES & OPTIONS

- Additional Shelving
- AJL03-00
- CASA3-01
- CASA5-01
- HL01-00*
- HLK01-00*

- Contact Everest Refrigeration for more information.
- Interchangeable Leg for Caster (Optional)

PLAN VIEW

- 3" Overall Height Caster Assembly (2) Front (2) Rear
- 5" Overall Height Caster Assembly (2) Front (2) Rear
- Health timer lock for single door
- Health timer lock key (remote controller)