



COP-174W High temp dishwasher - Hoodtype

















QUICK VIEW	
Dimensions: H x W x D	26" x 30 1/8" x 60 5/8"
Weight (net/crated)	319 lbs / 356 lbs.
Voltage	208-230V/1-3Ph/60Hz
Total power	17.7 KW
Wash pump	(2) 3/4

SHORT FORM SPECIFICATION

The unit provided to be a Fagor EVO Concept Plus dishwasher, model COP-174W. The Concept Plus dishwashers come with the following. Effi Wash, Effi Rinse, Eco Fill, Soft Start, Multi-tension and Soft Lift counterbalanced hood systems.

The unit is constructed with ANSI 304 stainless steel stamped design including wash tank, guides and control panel. IPX4 - Protection against water jets on control panel. Corner or straigh-thru operations. Built-in detergent pump. Built-in rinse aid dispenser. 17 3/8" clearance for ware.

Each unit comes standard with one (1) flat rack, one (1) peg rack and one (1) cutlery container.

Hood type dishwasher COP-174W

Production:

60 Racks per hour Standard rack size 20" x 20"

Functions and Benefits

Fagor's Concept + range of dishwashers offers a highly efficient and effective washing and rinsing system, becoming the perfect solution for those locations with low pressure water network and high production requirements. Built in durable stainless steel with electromechanical components and simple digital controls for a user-friendly operation.

- Effi Wash: Optimized hydraulic system provides a strong mechanical action combined with the optimum clean water in the tank. Balanced power keeps the perfect sanitation temperature during the cycle of the wash..
- Effi Rinse: Built-in water pressure pump and air break system assuring the best sanitation result, with a linear 180°F full rinsing cycle. It also works with low input water pressure, fitting in installations that do not reach the minumum recommended 15 -25 psi.
- Eco Fill: New thermostatic tank water filling system that speeds up drastically the start-up time of the machine. Water is heated in the boiler before filling the tank, making the process fast and efficient.
- Soft Start: Wash-pump power control that prevents wares from damage at the beginning of the washing cycle while assuring a low noise level in your facility.
- Digital Controls: simple digital control panel for intuitive and user-friendly operation.

Construction

- New stainless steel body structure with stamped design (wash tank, rack guides, control panel..), made to resist heavy usage.
- AISI-304 Stainless steel, Independent wash & rinsing arms, tray filters.
- Field adjustable straight-thru or corner operations.
- Higher clearance: 17 3/8".
- Advance soft-lift countrebalanced system and magnetic switch for the hood.
- IPX4 Stronger protection against water hose cleaning and external humidity.
- Multi-connection box: Conveniently located electrical box for easy access that improves maintenance and allows for single or three fase connection in the field and multitension.
- Built-in rinse aid dispenser, detergent & pressure pumps

Accessories

- · Racks for dishes, glasses and trays
- · Cutlery containers
- · Drain tempering valve















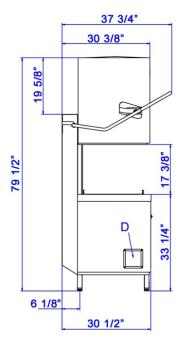


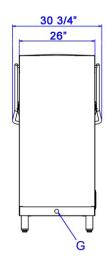


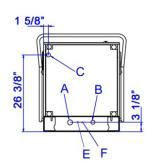


Hood type dishwasher COP-174W





















Α	В	С	D	E	F	G
Water inlet *	Drain hose **	Power supply cable, strain relief	Terminal box	Rinse aid inlet	Detergent inlet	Equipotential bond ***

^{*} Water inlet 3/4" female hose connector on 5' long flexible hose supplied with machine. Adaptor for 3/4" female garden hose fitting also supplied. 120°-140°F optimun water temperature; 20 -25 psi flow rinse pressure.

^{**} Drain 5' long, 1/2" I.D. flexible hose. Maximun 26 3/4" drain height permites indirect connection to drain pump.*** Protection from dangerous potential differences

SPECIFICATIONS	COP-174W		
Wash Cycles (seconds)	55-75-120		
Continuous cycle	•		
Electronic control panel and digital display	•		
Productivity (*)			
Racks/hour	6	0	
Dishes/hour	1,500		
Glasses/hour	2,160		
Standard Rack size (inches)	19 3/4 x 19 3/4		
Weight (Net/Crated)	319 lbs / 356 lbs		
Dimensions (inches)			
	Units	Shipping	
Width	26	34	
Depth	30 1/8	37 1/2	
Height	60 5/8	69 1/2	
Useful Loading Height (clearance)	17 3/8		
Open Hood Height	81 1/3		
Capacity (gallons)			
Wash Tank	8.98		
Boiler	2.37		
Water consumption per cycle	0.63		

Water consumption per cycle		
(*)	Assumed 25 dishes and 36 glasses per	rack

SPECIFICATIONS		COP-174W		
Wash pump motor (HP)		(2) 3/4		
Power (kW)				
Tank heating elem	ent	4.5		
Boiler/Booster hea	ating element	12		
Wash pump(s)		(2) 0.6		
Rinse pressure pump		0.26		
Total power		17.7		
Working Temperature (°F)				
Washing		150		
Rinsing	ng		180	
AMP for 60 Hz				
Volts	1 Ph	nase	3 Phase	
208	75 A	\mp	47 Amp	
220	78 Amp		49 Amp	
240	85 Amp		52 Amp	
Water Protection Rating		IPX4		
Noise level (dBA)		<65		
Detergent & water pump		•		

The manufacturer reserves the rights to modify materials and specifications without notice.

