HIGH VOLUME COFFEE BREWING SYSTEMS

STATIONARY Series

CBS-72A (FOR COUNTERTOPS)

Twin 6.0 Gallon Station



FETCO® is the category expert and the ONLY manufacturer of ultra high-volume (7-24 Gallon) portable coffee brewing systems for very large scale operations. Due to the high capacity output and reliable performance the CBS-7000 Series is the preferred choice for specification in hotels, stadiums, convention centers and other large venues.



Set it and forget it.

Once your recipe parameters are programmed in, this brewer delivers consistent and repeatable results.



Steam Control.

Efficient, steam containing brew compartments virtually eliminate the need for external ventilation, making this system extremely adaptable to any Foodservice environment.



Expand Your Service.

Brew directly into a High-Capacity LBD Series Thermal Dispenser (sold separately) and transport for high volume coffee or refill service anywhere throughout your venue.



Technical Specifications / Accessories

Water Specification

Water Inlet	Minimum Flow Rate	Water Pressure
⅓" male flare fitting	3 gpm [11.4 lpm]	20-75 psig [138-517 kPa]

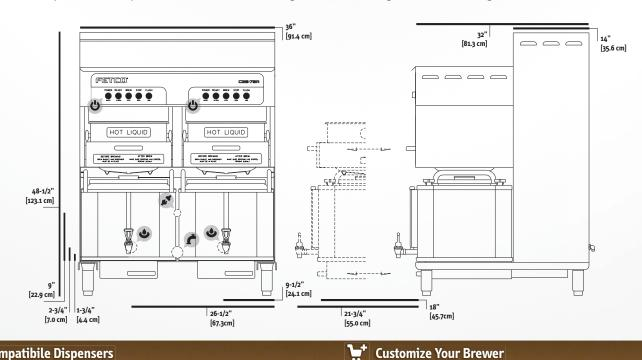
Electrical Configuration

Configuration Code	Heater	Voltage	Phase	Wires	KW	Electrical	Max Amp	Gallon [Liter] /Hour
	Configuration					Connection	Draw	
US & CANADA								
C72017 ⁽¹⁾	2 x (3x5.0) kW	120/208-240	3	4+G	11.5-15.1	Terminal Block	31.9-36.8	24.0-36.0 [90.8-136.6] ⁽⁴⁾
C72027 ⁽²⁾	2 x (3x5.0) kW	120/208-240	3	4+G	23.0-30.2	Terminal Block	63.8-73.6	36.0-42.0 [136.3-159.0](4)
C72037 ⁽¹⁾	2 x (3x10.0) kW	120/208-240	3	4+G	22.8-30.1	Terminal Block	63.2-72.9	54.0-60.0 [204.4-227.1](4)
C72047 ⁽¹⁾	2 x (3x10.0) kW	440-480 ⁽³⁾	3	3+G	20.8-30.0	Terminal Block	30.1-36.1	60.0 [227.1] ⁽⁴⁾
C72057 ⁽²⁾	2 x (3x10.0) kW	440-480 ⁽³⁾	3	3+G	41.7-60.0	Terminal Block	60.1-72.2	60.0 [227.1] ⁽⁴⁾
INTERNATIONAL								
C72107	2 x (3 x 5.0) kW	220-240/380-415	3	4+G	12.9-15.1	Terminal Block	19.5-21.3	18.2 [69.0] ⁽¹⁾
C72117	2 x (3 x 10.0) kW	220-240/380-415	3	4+G	25.5-30.1	Terminal Block	38.6-42.1	24.3-30.4 [92.0-115.0] ⁽¹⁾

- (1) With power management.
- (2) Without power management.
- (3) Plus power cord for control, 120 VAC.
- (4) Based on standard factory settings: 7.0 minute brew time; 0% prewet; 200°F water.

Measurements

Height	Width	Depth	Empty Weight	Filled Weight	Shipping Weight	Shipping Dimensions:
48½" [123.1 cm]	36" [91.4 cm]	37" [94.0 cm]	405 lbs [183.7 kg]	721 lbs [327.0 kg]	405 lbs [183.7 kg]	55" x 48" x 42" [139.7 x 121.9 x 106.7 cm]





Electrical Connector

Tank Drain

Water On / Off 0

Switch



F006

6	Compatibi	le Dispensers
---	-----------	---------------

6.0 Gallon LUXUS® Thermal Dispenser (LBD-6)

D019


Serving Station for LBD-6 with Drip Tray

A018 Counter for CBS-72A (CTR-72) A020 **Identifier Plates, Acrylic** A069

Cups per Hour*

Paper Coffee Filters 23" x 9" (500/Case)

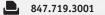
960 D 12oz. 640 **160z.**







847.719.3000 1.800.338.2699 USA



Food Equipment Technologies Co. 600 Rose Road Lake Zurich, IL 60047 USA