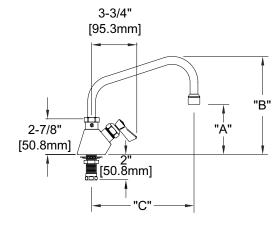
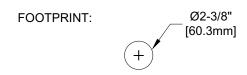
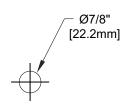
APPLICATION: PRODUCT NAME: SINGLE DECK FAUCET JOB NAME: SPECIAL CONFIGURATION (CHECK BASE MODEL AND OPTIONS) QUANTITY: ITEM NO. MODEL: 3010 W/ 6" SWING SPOUT





MODEL	DIM "A"	DIM "B"	DIM "C"
3010	3"	6-5/8"	6"
	[76.2mm]	[168.3mm]	[152.4mm]
3011	3-1/4"	7-1/8"	8"
	[82.6mm]	[181.0mm]	[203.2mm]
3012	3-7/8"	7-5/8"'	10"
	[98.4mm]	[193.7mm]	[254.0mm]
3013	4-1/2"	8-1/8"	12"
	[114.3mm]	[206.4mm]	[304.8mm]
3014	5-1/8"	9"	14"
	[130.2mm]	[228.6mm]	[355.6mm]
1643	5-7/8"	9-5/8"	16"
	[149.2mm]	[244.5mm]	[406.4mm]

ROUGH-IN:



(F) ANSI/A112.18.1M

MODEL:			
	3010	W/ 6" SWING SPOUT	
	3011	W/ 8" SWING SPOUT	
	3012	W/ 10" SWING SPOUT	
	3013	W/ 12" SWING SPOUT	
	3014	W/ 14" SWING SPOUT	
	1643	W/ 16" SWING SPOUT	

OPTIONS OR MODIFICATIONS

- □ SUPPLY LINES (24" OR 36") CIRCLE LENGTH
- □ DJ SUB-ASSY (7-1/4" OR 13") CIRCLE LENGTH
- □ VANDAL RESISTANT KIT
- ☐ HANDLES (CROSS OR WRIST) CIRCLE STYLE
- □ OTHER

FEATURES:

CONTROL VALVE

- * SINGLE DECK MOUNT
- * STEM LEFT HAND
- * HOT AND COLD INDEX BUTTONS
- * SWIVELLING SEAT DISK
- * STAINLESS STEEL SEAT
- * STAINLESS STEEL SEAT SCREW
- * STAINLESS STEEL HANDLE SCREW

SYSTEM LIMITS

- * TEMP: 40°F MIN. TO 140°F MAX.
- * PRESSURE 200 PSI MAX. STATIC
- * 2.20 GPM AT 80 PSI

SHIPPING WEIGHT

* 2.5 LBS



FISHER MANUFACTURING COMPANY TOLL FREE: 800-421-6162 - FAX: 800-832-8238 information@fisher-mfg.com - www.fisher-mfg.com