

Quarter Size Sheet Pans

- Constructed from aluminized steel for superior strength and even heat distribution
- Smaller size configuration for greater flexibility
- Choice of 3 styles- natural, silicone glazed, or RESIST PlusTM non-stick coating to meet all of your needs
- Concave bottoms flatten during heating for even heat distribution


Item #	Description	Pack	Overall Size
900450	23 Gauge aluminized steel- natural finish	12	9-1/2" x 13" x 1"
900455	23 Gauge glazed aluminized steel	12	9-1/2" x 13" x 1"
900499	23 Gauge RESIST Plus™ non-stick coated aluminized steel	12	9-1/2" x 13" x 1"



Glazed Full Size Sheet Pans

- Manufactured from 3003 H14 aluminum which combines excellent meat distribution with durability.
- Silicone glaze provides exceptional release and minimizes the needs for fats, oils, and parchment paper
- Reinforcing wire under rolled edge for greater strength
- Concave bottoms flatten during heating for even heat distribution

Item #	Description	Pack	Overall Size
900695	Glazed 16 gauge aluminum	12	18" x 26" x 1"
904691	Perforated glazed 18 Gauge aluminum	12	18" x 26" x 1"



Item #	Description	Arrangement	Top Inside	Bottom Out	Vertical Depth	Thickness	Pack	Overall Size
902465	Clustered hot dog roll pan	8 rows of 4	5-5/8" x 2-1/16"	4-15/16" x 1-7/16"	3/8"	.8 mm	6	19-3/8" x 25-3/4" x 1-1/2"



904691

Clustered Hot Dog Bun Pan

Reinforcing wire under rolled edge for greater strength

Nest and stack for compact storage when not in use

Aluminized steel with silicone glaze



FOCUS FOODSERVICE, LLC 120 lakeview parkway, vernon hills, IL 60061

PHONE 800.968.3918 847.968.3881 FAX 800.968.4129 847.968.3879

www.focusfoodservice.com

FFBWNP04075M



- For use with cheesecakes or other batter cakes
- Constructed from 3003 H14 aluminum for superior strength and even heat distribution
- Strong latch mechanism to insure a tight fit
- Feathered inside rivets for smoother surface and easier clean up
- Additional removable bottoms are available

Item #	Description	Inside Diameter	Depth	Pack
900406	6" springform pan, aluminum	6"	3″	6
900407	7" springform pan, aluminum	7"	3″	6
900408	8" springform pan, aluminum	8″	3″	6
900409	9" springform pan, aluminum	9″	3″	6
900410	10" springform pan, aluminum	10"	3″	6
900412	12" springform pan, aluminum	12"	3″	6

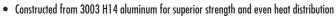


900409

Extra Bottoms for Spring Form Pans

tem #	Description
900406B	Bottom only for 6" aluminum spring form pan
900407B	Bottom only for 7" aluminum spring form pan
900408B	Bottom only for 8" aluminum spring form pan
900409B	Bottom only for 9" aluminum spring form pan
900410B	Bottom only for 10" aluminum spring form pan
900412B	Bottom only for 12" aluminum spring form pan





• Nesting ring on tube to prevent pans from sticking together in storage

• Rolled edge for superior strength and to keep pan round

		PAN DIMENSIONS Top Bottom Inside Outside			TUBE DIMENSIONS Top Bottom Inside Outside			
Item #	Description	Diameter	Diameter	Depth	Diameter	Diameter	Depth	Pack
906530	7-1/2" aluminum tube cake pan	7-1/2"	6-7/8"	3-1/16"	2-9/16"	3-1/8"	3-1/8"	6
906540	9-1/4" aluminum tube cake pan	9-1/4"	8"	4"	2-1/4"	3″	4-1/8"	6
906560	10" aluminum tube cake pan	10"	9-1/4"	3-3/4"	3-1/4"	4"	4-1/2"	6



Pie Pans

- Natural finish aluminized steel
- Much stronger than aluminum models with great heat distribution
- Rolled edge for greater strength

Item #	Description	Top Inside Diameter	Depth	Thickness	Pack
977159	9" aluminized steel pie pan	9″	1-3/16"	.5 mm	12
977110	10" aluminized steel pie pan	10"	1-1/4"	.6 mm	12



NEW APRIL



Strapped Bread Pan Sets

- Aluminized steel with silicone glaze
 Pans are welded to heavy gauge steel frame for superior durability



3 Strap Bread Pan Sets

		Тор	Bottom		Approximate Loaf			
Item #	Description	Dimensions (inside)	Dimensions (outside)	Depth	Weight (each pan)	Thickness	Pack	Overall Size
905635	3 strap bread pan set	9" x 4-1/2"	8-1/4" x 3-1/4"	2-3/4"	1 lb.	Frame: 1.2mm Pan: 0.6mm	6	9-23/32" x 17-3/4"
904935	3 strap bread pan set	12-1/4" x 4-1/2"	11-1/2" x 3-1/4"	2-3/4"	1.5 lbs	Frame: 1.2mm Pan: 0.6mm	6	12-31/32" x 17-3/4"




4 Strap Bread Pan Sets

		Top Dimensions	Bottom Dimensions		Approximate Loaf Weight			
Item #	Description	(inside)	(outside)	Depth	(each pan)	Thickness	Pack	Overall Size
904245	4 strap bread pan set	8-1/2" x 4-1/2"	7-5/8" x 3-5/8"	2-3/4"	1 lb.	Frame: 1.2mm Pan: 0.6mm	6	9-7/32" x 21-7/8"
904585	4 strap bread pan set	8-1/2" x 5-3/4"	8" x 5"	3″	1.5 lbs.	Frame: 1.2mm Pan: 0.6mm	6	9-3/16" x 26"
905642	4 strap bread pan set	9" x 4-1/2"	8-1/4" x 3-1/4"	2-3/4"	1 lb.	Frame: 1.2mm Pan: 0.6mm	6	9-23/32" x 21-7/8"
909415	4 strap bread pan set	10" x 5"	9-3/8" x 4-3/8"	3″	1.5 lbs.	Frame: 1.2mm Pan: 0.6mm	6	10-23/32" x 26"
904945	4 strap bread pan set	12-1/4" x 4-1/2"	11-1/2" x 3-1/4"	2-3/4"	1.5 lbs	Frame: 1.2mm Pan: 0.6mm	3	12-31/32" x 17-3/4"



5 Strap Bread Pan Sets

		Top Dimensions	Bottom Dimensions		Loaf Weight			
Item #	Description	(inside)	(outside)	Depth	(each pan)	Thickness	Pack	Overall Size
905655	5 strap bread pan set	9" x 4-1/2"	8-1/4" x 3-3/4"	2-3/4"	1 lb.	Frame: 1.2mm Pan: 0.6mm	6	9-23/32" x 26"
904955	5 strap bread pan set	12-1/4" x 4-1/2"	11-1/2" x 3-1/4"	2-3/4"	1.5 lbs.	Frame: 1.2mm Pan: 0.6mm	3	12-31/32" x 26"



3 Strap Pullman Pan Set & Drop Cover

Item #	Description	Top Dimensions (inside)	Bottom Dimensions (outside)	Depth	Loaf Weight (each pan)	Thickness	Pack	Overall Size
904635	3 strap Pullman pan set	13" x 4"	12-3/4" x 3-3/4"	4"	1.5 lbs.	Frame: 1.2mm Pan: 0.6mm	4	13-23/32" x 15-5/8"
904645	Drop cover for 904635					.8 mm	4	14-3/8" x 16-9/32"