Home Page	Product Overview

FOOD WARMING EQUIPMENT

Specification Page: S7-7

PROJECT: MODEL: QUANTITY: ITEM NO:

RETHERM DOLLY SYSTEM

Oven and Heated Holding Cabinet for Basket Transfer Dolly System

WIRE BASKET DOCKING SYSTEM





FWE answers the need for high volume feeding using your existing wire speed baskets!



FWE's Retherm Basket Transfer Dolly System allows you to prepare meals ahead of time, heat up meals close to serving time, and maintain heated meals for serving time.

Wire baskets allow for better airflow around your pre-packaged or preferred meal. Use the same rack for retherm and holding.

Expand the flexibility of your kitchen and maximize the use of your Retherm Oven with FWE's Holding Cabinet Companion.

Transfer Dolly Rack Models:

- Baskets stack on each other
- Baskets are racked at 3" spacings

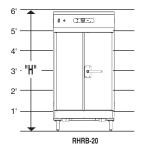
- ♦ "Top Mount" built-in heat system
- ♦ Gasketless door
- ♦ All stainless steel
- ♦ All welded construction no rivets
- ♦ Welded base frame
- ♦ Heavy-duty casters or legs
- **♦** Easy-to-use, up-front controls
- ♦ Heavy-duty door latch & hinges
- ♦ Fully insulated throughout
- **♦ Two year limited warranty**

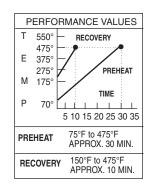
PROJECT: | MODEL: | QUANTITY: | ITEM NO:

SPECIFICATIONS:

RHRB-20 Oven For Basket Transfer Dolly System

■ MUST SPECIFY BRAND AND MODEL OF ROLL-IN FRAME AT TIME OF ORDER TO ASSURE CABINET COMPATIBILITY AND DOCKING ALIGNMENT OF TRANSPORT CART.





RHRB-20 ELECTRICAL DATA				
VOLTS	208	220-240		
WATTS	21544	28682		
AMPS	59.8	69		
HERTZ	50 / 60	50 / 60		
PHASE	Three	Three		
HARD WIRE Dedicated circuit.				

FITS EITHER:	OVERALL EXTERIOR DIMENSIONS IN. (mm)							SHIP	SS 100
	MODEL NUMBER	ACCOMMODATES DOLLY SYSTEM	HIGH "H"	DEEP "D"	WIDE "W"	NO. OF DOORS	LEG SIZE	WT. LBS. (KG)	CUBIC FEET (m3)
0 6	RHRB-20 Oven	Transport Base with either a Transfer Dolly or Transfer Rack	70" (1778)	43" (1092)	39" (991)	2	6" LEGS	850 (383)	59.22 (1.68)

CONSTRUCTION. Heliarc welded, single unit construction of stainless steel; 20-gauge polished exterior, 18-gauge stainless steel interior with easy-to-clean coved corners. Welded tubular base frame shall be 1" square, heavy gauge stainless steel tubing, with 10-gauge stainless steel reinforcing plates at corners.

INSULATION. "Ultra-Guard" high density insulation throughout; top, back, bottom, sides, and door(s), with a minimum of 2" and up to 4".

DOORS AND LATCHES. Flush mounted, triple pan stainless steel insulated doors. Doors have "Cool Skin" touch. Two (2) doors shall be interlocking with French-style hinging to accommodate roll-in dolly frame.

HANDLE. Easy grip rod-style handle is cool to the touch.

LEGS. Heavy-duty stainless adjustable 6" legs, each mounted to a 10-gauge reinforcement plate, which is welded to 18-gauge tubular base frame

HEATING SYSTEM / CONTROLS. Shall be top mounted and include multiple Incoloy sheathed heating elements that provide fast heat up and accurate temperature set points. Forced air blower system shall include two (2) Hi-Temp, self-lubricated, impedance protected, fan-cooled blower motors to distribute heat equally throughout cabinet interior. Heating element shall be located in top heat chamber separated from food cabinet. Wall heat distribution tunnels shall be vented for balanced air circulation.

Unique precision venting baffle duct system for even, efficient heat throughout the entire cabinet. Unit is high limit switch protected. Controls shall be up-front, recessed and include thermostat, master ON/OFF switch. Heat cycle up to 550°F (287.78°C).

TIMER. 1 hour mechanical timer. **VENTING.** Local codes prevail.

ELECTRICAL CHARACTERISTICS.See chart above for amperage.
Dedicated circuit.

SPECIFY AT TIME OF ORDER:

☐ Brand and Model of Roll-In Rack

OPTIONAL DOOR STYLE:

☐ Tandem Counter-Balanced Doors

FWE Products are used by major companies world-wide. We can modify, design, or custom build equipment to fit your special requirements.



Food Warming Equipment Company, Inc.

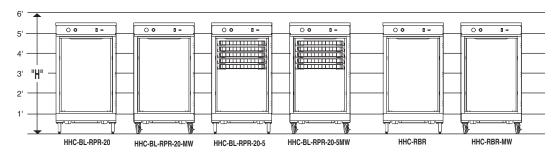
P.O. Box 1001 Crystal Lake, IL 60039 USA 800-222-4393; 815-459-7500 Fax: 815-459-7989 Manufacturing Facilities: 7900 S. Route 31 Crystal Lake, IL 60014 USA www.FWE.com sales@fweco.net FWE products may be covered under one or more of the following U.S. patents: 288,299;238,300;3,952,609;4,192,991.

All specifications subject to change without notice. ©10**G** Food Warming Equipment Company. Inc.

PROJECT: QUANTITY: ITEM NO:

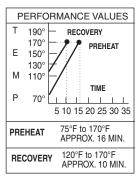
SPECIFICATIONS:

Heated Holding Cabinet For Basket Transfer Dolly System



	OVERALL EXTERIOR DIMENSIONS IN. (mm)						CLASS 100 SHIP		
FITS:	MODEL NUMBER	ACCOMMODATES DOLLY SYSTEM	HIGH "H"	DEEP "D"	WIDE "W"	NO. OF DOORS	LEG / CASTER SIZE	WT. LBS. (KG)	CUBIC FEET (m3)
	HHC-BL-RPR-20 Stationary Companion	Transfer Base & Transfer Dolly with Baskets - Stacked	66" (1676)	31" (760)	34.25" (870)	1	6" LEGS	555 (250)	38.55 (1.09)
	HHC-BL-RPR-20MW Mobile Companion	Transfer Base & Transfer Dolly with Baskets - Stacked	66" (1676)	31" (760)	34.25" (870)	1	5" CASTERS	565 (255)	38.55 (1.09)
	HHC-BL-RPR-20-5 Stationary Companion	Transfer Base & Transfer Dolly with Baskets - Stacked Plus 5 Pair Tray Slides	66" (1676)	31" (760)	34.25" (870)	1	6" LEGS	555 (250)	38.55 (1.09)
7	HHC-BL-RPR-20-5MW Mobile Companion	Transfer Base & Transfer Dolly with Baskets - Stacked Plus 5 Pair Tray Slides	66" (1676)	31" (760)	34.25" (870)	1	5" CASTERS	565 (255)	38.55 (1.09)
	HHC-RBR Stationary Companion	Transfer Base & Transfer Rack with Baskets @ 3" Spacings	66" (1676)	31" (760)	39" (991)	1	6" LEGS	565 (255)	46.17 (1.31)
	HHC-RBR-MW Mobile Companion	Transfer Base & Transfer Rack with Baskets @ 3" Spacings	66" (1676)	31" (760)	39" (991)	1	5" CASTERS	575 (259)	46.17 (1.31)

Oven and Heated Holding Companion designs to accommodate other brands, makes and models of roll-in racks may be available. Specify brand and model. Consult factory.



ELECTRICAL DATA						
	STANDARD					
VOLTS	120	120				
WATTS	1940	2620				
AMPS	16.2	21.9				
HERTZ	50/60	50/60				
PHASE	Single	Single				
PLUG USA	5-20P	5-30P				
PLUG CANADA	5-30P	5-30P				

DEDICATED CIRCUIT.

CONSTRUCTION. Heliarc welded, single unit construction of stainless steel; 18-gauge polished exterior, 18-gauge stainless steel interior with easy-to-clean coved corners. Welded tubular base frame shall be 1" square, heavy gauge stainless steel tubing, with 10-gauge stainless steel reinforcing plates at corners. INSULATION. "Ultra-Guard" UG-26 high density fiberglass insulation throughout; top, back, bottom, sides, and door(s), with a minimum of 2" and up to 4". DOORS AND LATCHES. Flush mounted, double pan stainless steel insulated gasketless door. Heavy-duty edge mount full grip magnetic door latch with heavy-duty hinges, three (3) die-cast

edgemount hinges per door.

HEATING SYSTEM / CONTROLS. Shall be top mounted and include multiple Incoloy sheathed heating elements that provide fast heat up and accurate temperature set points. Forced air blower system shall include two (2) Hi-Temp, self-lubricated, impedance protected, fan-cooled blower motors to distribute heat equally throughout cabinet interior. Heating element shall be located in top heat chamber separated from food cabinet. Wall heat distribution tunnels shall be vented for balanced air circulation. Unique precision venting baffle duct system for even, efficient heat throughout the entire cabinet. Unit is high limit switch protected. Controls shall be up-front, recessed and shall include thermostat from 90° to 190°F (30° to 90°C), thermometer, heat cycle indicator light, master ON/OFF switch.

STATIONARY COMBI-COMPANION:

LEGS. Heavy-duty stainless adjustable legs, each mounted to a 10-gauge reinforcement plate, which is welded to 14-gauge tubular base frame.

MOBILE COMBI-COMPANION:

CASTERS. Polyurethane tire casters with Zerk grease (lubrication) fittings in a configuration of two (2) rigid, and two (2) swivel with brake. Casters shall have a reinforced yoke welded to 10-gauge caster mounting plate. The caster mounting plate shall be secured to a 10-gauge stainless steel reinforcing stress plate via welded in place stainless steel studs. The reinforcing stress plates shall be welded to the heavy gauge tubular frame of the unit.

ELECTRICAL CHARACTERISTICS.

3 wire grounded 10 foot extension power cord and plug, rear mounted for safety. See chart above for amperage and receptacle configuration. Dedicated circuit.

SPECIFY AT TIME OF ORDER:

☐ Brand and Model of Roll-In Rack

OPTIONAL ACCESSORIES:

- □ Door Vents
- □ Push Bar Handles
- ☐ Pass-Thru: Depth Dimension 32.5"

FWE Products are used by major companies world-wide. We can modify, design, or custom build equipment to fit your special requirements.



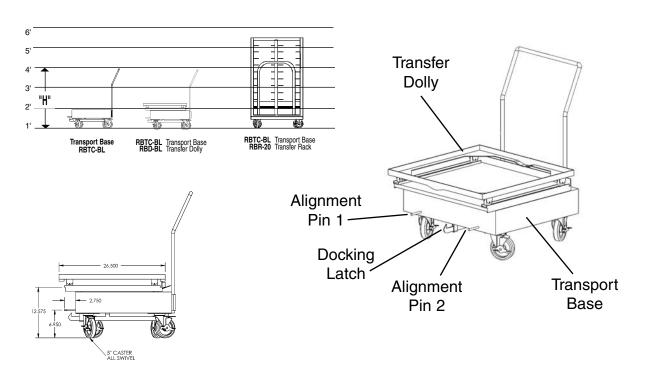
Food Warming Equipment Company, Inc.

P.O. Box 1001 Crystal Lake, IL 60039 USA 800-222-4393; 815-459-7500 Fax: 815-459-7989 Manufacturing Facilities: 7900 S. Route 31 Crystal Lake, IL 60014 USA www.FWE.com__sales@fweco.net FWE products may be covered under one or more of the following U.S. patents: 288,299;238,300;3,952,609;4,192,991.

All specifications subject to change without notice. © 10**F** Food Warming Equipment Company. Inc.

SPECIFICATIONS:

RBTC Transport Cart For Basket Transfer Dolly System



HODE	OVERALL EXTERIOR DIMENSIONS IN. (mm)					CLA SHIP WT.	SS 100	
MODEL ICON:	MODEL Number	ACCOMMODATES	HIGH "H"	DEEP "D"	WIDE "W"	CASTER SIZE	LBS. (KG)	CUBIC FEET (m3)
	RBTC-BL Transport Base	Transport Base Holds Transfer Dolly or Transfer Rack	36.5" (927)	26.6" (676)	26.6" (676)	5"	50 (22.5)	14.94 (.42)
	RBD-BL Transfer Dolly	Transfer Dolly Holds 13.5" x 26" Baskets - Stacked	12.375" (314)	26.5" (673)	26.5" (673)	1.5"	15 (7)	5.07 (.14)
	RBR-20 Transfer Rack	Transfer Rack Holds 20 13.5" x 26" Baskets @ 3" Spacings	42" (1067)	26.5" (673)	22.5" (572)	1.5"	65 (30)	14.49 (.41)

CONSTRUCTION. Heliarc welded, single unit construction of stainless steel; 18-gauge polished exterior, 18-gauge stainless steel interior with easy-to-clean coved corners. Welded tubular base frame shall be 1" square, heavy gauge stainless steel tubing, with 10-gauge stainless steel reinforcing plates at corners

reinforcing plates at corners.

CASTERS. Polyurethane tire casters with Zerk grease (lubrication) fittings in a configuration of four (4) swivel with brake. Casters shall have a reinforced yoke welded to 10-gauge caster mounting plate. The caster mounting plate shall be secured to a 10-gauge stainless steel reinforcing stress

plate via welded in place stainless steel studs. The reinforcing stress plates shall be welded to the heavy gauge tubular frame of the unit.

PUSH/PULL HANDLE:

Removable. One piece heavy-duty stainless steel tubular handle with rounded corners.

ASSURE CABINET COMPATIBILITY AND DOCKING ALIGNMENT OF RACK.

COMPATIBILITY

Transport Base and Transfer Dolly are compatible with FWE's Basket Docking System for Heated Holding Cabinet HHC-BL-RPR-20 and / or FWE's RHRB-20 Oven.
Baskets stack on Transfer Dolly.



Transport Base and Transfer Rack are compatible with FWE's Basket Docking System for Heated Holding Cabinet HHC-RBR and / or FWE's RHRB-20 Oven.
Baskets slide on Transfer Rack

@ 3" fixed spacings.

SPECIFY AT TIME OF ORDER:

- ☐ Transport Base: RBTC-BL
- ☐ Transfer Dolly: RBD-BL
- ☐ Transfer Rack: RBR-20

FWE Products are used by major companies world-wide. We can modify, design, or custom build equipment to fit your special requirements.



Food Warming Equipment Company, Inc.

P.O. Box 1001 Crystal Lake, IL 60039 USA 800-222-4393; 815-459-7500 Fax: 815-459-7989 Manufacturing Facilities: 7900 S. Route 31 Crystal Lake, IL 60014 USA www.FWE.com sales@fweco.net FWE products may be covered under one or more of the following U.S. patents: 288,299;238,300;3,952,609;4,192,991.

All specifications subject to change without notice. © 07**C** Food Warming Equipment Company. Inc.