

PROJECT:

ITEM NO:

COOK & HOLD SMOKER OVEN For Various Size Trays, Pans and Gastro-Norm

COOK AND HOLD SMOKERS "LCH-SK-G2" SERIES

QUANTITY:

FWE's new generation low temperature cook and hold smoker ovens help cut operating costs and increase food quality.

R85/F15 low volume air circulation, 85% radiant / 15% forced air convection - combining radiant and convection heat allows meats to brown naturally and greatly reduces product shrinkage by as little as 4%

2 Up to 4 hours of smoking in the "smoke drawer" using wood chips - flush-mounted smoke drawer is easily accessible for safety and cleanliness - refill chips without removing food

- 3 Easy to use controls and 8 preset recipes allow you to set the cooking cycle time, temperature and holding temperature in advance, eliminating the need for constant monitoring
- Λ Save space and money - FWE's Cook and Hold Ovens are designed to not require a hood. The modular design allows you to use it where you need it, when you need it (local codes prevail)

5 Exclusive unibody design provides the ultimate menu flexibility with two individually controlled compartments in the same small space saving foot print

; • • • • • •

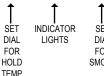
LCH-5-SK-G2

- (6) When not being used for cooking, these ovens can be used for holding prepared foods. When used for reheating or holding prepared foods, these ovens reduce drying, shrinkage and flavor loss
 - These ovens typically require up to 50% less energy than a conventional oven, and in most cases, since they are being used overnight, they utilize off-peak electric rates for even greater savings

*Two year limited warranty

		SET FOR COOK						
		BY TIME OR						
		BY PROBE						
0 -T		(Upon						
SET		completion,						
DIAL		cycle switches to						
FOR		HOLD						
COOK	INDICATOR	temperature						
TEMP	LIGHTS	automatically)						







LCH-6-6-SK-G2







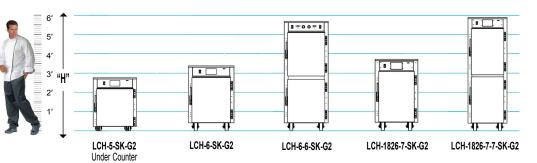


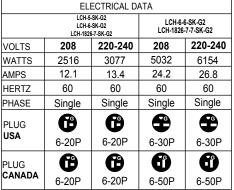


ITEM NO:

SPECIFICATIONS:







Dedicated circuit.

		CAPA	CITIE	s of	TR	AYS	PAN	IS PI	ER CC	MPA	RTMENT: 4.5 " (114	mn	n) S	pacin	gs ar	e Star	Idard			OVE	RALL EXTER	IOR		CLAS	S 100		
	STANDARD CAPACITY: NUMBER OF TRAYS / PANS [A] @ 4.5" Spacings (114 mm)									OPTIONAL CAPACITY: NUMBER OF TRAYS / PANS [B] @ 3" Spacings (76 mm)										DIMENSIONS IN. (mm) (Height Includes Casters)								
MODEL Number	TRAY/PAN Slides Provided	18 x 26	12 x 20	14 x 18	18 x 13	20 x 22	10 x 20	GN 2/1	GN 1/1	21 x 27 Shelf [C]	TRAY/PAN (TEUDI) SLIDES REQUIRED (TEUDI)	18 x 26	12 x 20	14 x 18	18 x 13	20 x 22	10 x 20	GN 2/1	GN 1/1	21 x 27 Shelf [C]	HIGH "H"	DEEP "D"	WIDE "W"	NUMBER OF DOORS	CASTER Size	SHIP WT. LBS. (KG)		
LCH-5-SK-G2 Under Counter	3 pr	3	6	6	6	3	6	3	6	3	5 pr (2 pr)	5	10	10			10			5	33.5″ (851)	39″ (991)	27.5″ (699)	1	3.5"*	330 (150)	×	
LCH-6-SK-G2	4 pr	4	8	8	8	4	8	4	8	4	6 pr (2 pr)	6	12	12	2 12	6	12	6	12	6	38" (965)	39" (991)	27.5″ (699)	1	5″	340 (154)		Î
LCH-6-6-SK-G2	8pr	8	16	16	16	8	16	8	16	8	12 pr (4 pr)	12	24	24	24	12	24	12	24	12	68″ (1727)	39″ (991)	27.5" (699)	2	5″	450 (143)	×	"D
LCH-1826-7-SK-G2	5 pr	5	5	10	-	-	-	-	5	5	7 pr (2 pr)	7	7	14	-	-	-	-	7	7	41″ (1041)	39″ (991)	24.75" (629)	1	5″	315 (143)		•
LCH-1826-7-7-SK-G2	10 pr	10	10	20	-	-	-	-	10	10	14 pr (4 pr)	14	14	28	-	-	-	-	14	14	71.25″ (1810)	39″ (991)	24.75" (629)	2	5″	590 (268)		

[A] Uprights punched on 1.5" (38mm) centers. Tray slides are adjustable.

[B] Optional capacity with purchase of additional slides.

[C] Optional 21" x 27" stainless steel shelves available for purchase.

Note: Unit standard with maximum 350°F thermostat. Thermostat maximum temperature can be adjusted in the factory or out in the field to meet your local codes.

*LCH-5-SK-G2 is standard with all swivel casters.

CONSTRUCTION. Heliarc welded. single unit construction of stainless steel: 18-gauge polished exterior, 18-gauge stainless steel interior with easy-to-clean coved corners. Welded tubular base frame shall be 1" square, heavy gauge stainless steel tubing, with 10-gauge stainless steel reinforcing plates at corners. INSULATION. "Ultra-Guard" UG-26 high density fiberglass insulation throughout; top, back, bottom, sides, and door(s). DOOR AND LATCH. Flush mounted, double pan, stainless steel insulated door(s). Heavy-duty, die-cast, edgemount, full grip, magnetic door latch with heavy-duty hinges. Door shall be field reversible

CASTERS. Maintenance free

polyurethane tire casters in a configuration of two (2) rigid and two (2) swivel with brake. TRAY SLIDES. Heavy-duty slides for greater durability and sanitation. Fully adjustable and removable and designed to give secure bottom tray support. Easily removable, stainless steel uprights for cleaning shall be punched on 1.5" (38mm) spacing, o.c. for easy tray adjustment. HEATING SYSTEM. R85/F15 low volume air circulation produces approximately 85% radiant heat with 15 forced air for minimal product shrinkage. Built-in heat system includes multiple Incoloy sheathed heating elements that provide fast heat up and accurate temperature set points to hold mode, maintaining food quality and safe holding temperatures in either cook or holding periods.

CONTROL PANEL. Easy to operate, automatic controls include auto PREHEAT with override capability, product 6 PROBE or TIME Cook options that automatically switches from Cook Cycle to Hold Cycle. Adjustable COOK control up to 350°F (180°C) with adjustable HOLDING control up to 190°F (90°C). For some local codes, thermostat can be adjusted to an E-Z Recall of original set points. Shall include ON/OFF switch. Actual cabinet temperature reading is LED displayed during each cycle. Unit can function by timer or by probe; probe ready and probe included.

DRIP TRAY. Stainless steel drip tray rests on cabinet floor and is removable.

VENTING. Model complies with section 59 of UL710B for emissions of grease laden air, and according to UL, is not required to be placed under a ventilation hood. Check local requirements before installation as local codes prevail. Venting may be required. Local codes may restrict a maximum oven temperature lower than 350°F (180°C). Factory or field adjustment ready. Consult factory if lower temperature is required for local codes.

ELECTRICAL CHARACTERISTICS. See chart above for amperage. Dedicated circuit. INSTALLATION. Unit should not be installed in an area where adverse environmental conditions are present.

Optional Accessories CASTERS

All swivel or larger casters

-"W" —

TOP

DOOR SWING: 180°

- SPACINGS □ Extra tray slides
- □ Shelves
- EXTRAS
- Menu card holder
- □ Top corner bumpers
- Extra probe

FWE products may be covered under one or more of the following U.S. patents: 288,299,238,300,3,952,609,4,192,991. All rights reserved. All specifications subject to change without notice. Errors subject to correction. © 15 Food Warming Equipment Company. Inc. R.15.05



FOOD WARMING EQUIPMENT COMPANY, INC.

5599 HWY. 31 W. Portland, TN 37148 800.222.4393 | 815.459.7500 | Fax: 815.459.7989 www.FWE.com | sales@fwe.com COOK | HOLD | TRANSPORT | SERVE | REFRIGERATION | BARS

