

36 E Series Heavy Duty Combination Top Range

Item:
Quantity:
Project:
Approval:
Date:

A 4		1 1	
1\ /	lod		c·
ΙV	IUU	\subset	ıs.

☐ 36ER32-3

☐ 36ES32-3

Combination All Purpose Plate And Open Element Top Range



Model 36ER32-3

Standard Features:

- Stainless steel front and sides
- · Stainless steel front rail
- Chrome plated, 4 position removable rack guides w/oven rack
- Electro-mechanical heavy-duty oven thermostat
- · Two tubular elements
- 24" (610mm) all purpose plate controlled by two thermostats, 290°/650°F (143°/343°C)
- 3" (76mm) high stainless steel vent raiser
- Heat resistant, cool to touch oven door handle
- 6" (152mm) adjustable chrome plated legs (NSF)
- One Year limited parts & labor (USA & Canada)

Optional Features:

- Stainless steel main back (R&S models)
- Extra oven rack
- Set of (4) Polyurethane (nonmarking) swivel casters complete with front brakes
- 6" (152mm) adjustable stainless steel legs
- Marine equipment storm rails for pots, hand rails, oven door latch, drip tray stop and deck fasteners

NOTE: Ranges supplied with casters must be installed with an approved restraining device.

Specifications:

Heavy-duty electric range, Model 36ER32-3, combination top; consisting of one 24" (610mm) x 24" (610mm), all-purpose plate and one 12"(305mm) open tubular element section. Full size oven is controlled by a heavy-duty electromechanical thermostat. Top plate has two thermostat-controlled heat zones, each element is controlled by a three-heat switch. Oven interior is 13.5" (343mm) H x 26.25" (667mm) W 29" (533mm) D. Oven rack with removable four-position chrome plated rack guides, front and rear stainless steel grease troughs. Stainless steel front and sides. Circuit breakers or fuses provide electric circuit protection. Available with casters or for dais mount. Model 36ES32-3 has storage base in lieu of oven section.

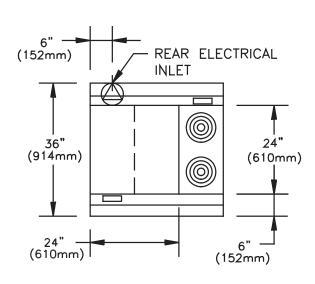








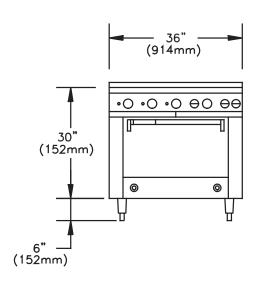
				3-PHASE		NOMINAL AMPERES PER LINE						
MODEL	TOTAL	kW PER PHASE ALL VOLTAGES		SINGLE PHASE		THREE PHASE						
MODEL	kW					208V			240V			
		Х-Ү	Y-Z	X-Z	208V	240V	Х	Υ	Z	Х	Υ	Z
36ER32-3	20.7	6.5	4.2	10	99	88	69	45	60	61	40	53
36ES32-3	14.2	5	4.2	5	68	60	42	39	39	37	34	34

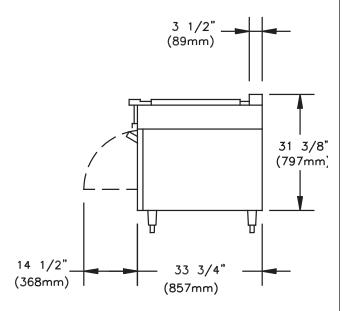


CLEARANCES					
EN	ΓRY	TO COMBUSTIBLE WALL			
CRATED	UNCRATED	SIDES	REAR*		
41-1/4"	36-1/4"	3"	1/2"		
(1048mm)	(921mm)	(76mm)	(13mm)		

Shipping Cubic Feet 51; Modular 20

Garland products are not approved or authorized for home or residential use, but are intended for commercial applications only. Garland will not provide service, warranty, maintenance or support of any kind other than in commercial applications.





Form# 36ER32-3 (03/26/13)

