

## Master Half-Size Electric Convection Oven

	Item:
	Quantity:
	Project:
	Approval:
	Date:
1	Date.

M	lod	اما	lc٠

MCO-E-5-C

MCO-E-25-C



Model MCO-E-5-C

NOTE: Ovens suppled with casters must be installed with an approved restraining device.

## Standard Features:

- Master 200 Solid State Control with 150° (66°C) to 500°F (260°C) temperature range
- 2-Speed 1/3 HP motor with thermal hi-limit and centrifugal switch protection
- 208 or 240 volt, single or three phase (please specify)
- Total of 5.6 kW elements per oven cavity
- Stainless steel front, sides, and top
- Single door with double pane thermal window
  4" (102mm) stainless steel legs
- with adjustable bullet leveling leg insert.
- Porcelain enameled oven interior with coved corners
- 5 chrome plated oven racks on 9-position rack guides
- Double deck models available -Suffix 25-C
- 1 year limited parts & labor warranty (USA & Canada only)
- 5 year limited door warranty,

excluding window (USA & Canada only)

## **Optional Features:**

☐ 7.5	kW	e	lements
-------	----	---	---------

- Extra oven racks
- Stainless steel main back
- Solid stainless steel door, (no charge)
- Stainless steel equipment stand 34" (864mm) high with rack guides. (only for single deck models only)
- 21 1/4" (540mm) stainless steel legs (double deck models only)
- Deck fasteners (SS flanged feet)
- Cord and plug set
- Swivel casters w/front brakes (single decks overall height 31 3/4" (806mm) double stacked units overall height 57" (1448mm) (Note: Casters can not be installed onto stands or
  - (Note: Casters can not be installed onto stands or stacked models with 21 1/4" legs.)

## Specifications:

Garland Master Half-Size electric convection oven. 5.6 kW/cavity, 1/3 HP fan motor with two-speed control. Porcelain enameled oven interior with coved corners, 5 oven racks and 9-position rack guides, measures 15-1/2" (470mm)W x 20" (508mm)H x 21-1/8" (536mm)D. Stainless steel front, top, and sides. UL, CUL and NSF Listed.







General Inquires 1-905-624-0260 USA Sales, Parts and Service 1-800-424-2411 Canadian Sales 1-888-442-7526 Canada or USA Parts/Service 1-800-427-6668



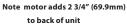


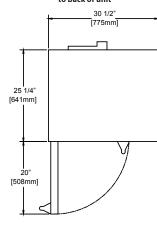
Model #	Interio	Ship Wt.	Ship		
Wodel #	W	Н	D	Lbs/Kg	Cu Ft
MCO-E-5-C	15-1/2" (393mm)	20" (510mm)	21 1/8" (537mm)	340/155	38.5
MCO-E-25-C	15-1/2" (393mm)	20" (510mm)	21 1/8" (537mm)	680/310	77

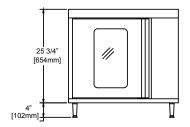
		Nominal Amperes Per Line							
Package	Total kW	208V/1Ph	240V/1Ph	208V/3Ph			240V/3Ph		
				Х	Υ	Z	Х	Υ	Z
Standard	5.6	27	23	23	12	14	20	12	14
Option	7.5	39	33	23	21	22	20	18	19

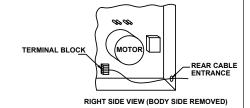
Installation Notes:						
Combustible Wall Clearances						
Sides	1" (25.4mm)	Back	1" (25.4mm)			
Entry Clearance						
	Crated	Uncrated				
37"	' (940mm)	31" (787mm)				

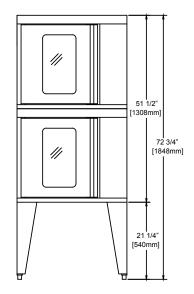
NOTE: Double decks require 2 power supplies please specify electrical characteristics when ordering.











Form# MCO-E-5/25-C (04/19/13)

