



IR-	38X	24-0	101g

Project:		AIA#
Item #: _	Qty:	SIS#
Model #:		

Pass Thru Ice Bins

IB-38X24, IB-38X24-CP10

Standard Features

- All stainless steel construction
- ABS plastic breaker strip around ice bin liner: creates 5/16" raised edge around liner, acts as thermal barrier to prevent heat transfer, and makes the covers slide easier.
- Sliding stainless steel covers
- CFC Free foamed-in-place insulation
- · Adjustable stainless steel bullet feet
- Available with ten circuit cold plate (add suffix '-CP10' to model number)
- · Bartender and cocktail server access



Specifications

Drain

- Non-cold plate model: 1-1/2" tailpiece
- Ten circuit cold plate models '-CP10': 3/4" MPT

Cover

• Three-piece sliding cover, 20 gauge stainless steel, included with all models

Cold Plate

- Available with ten circuit cold plate
- Connection is 5/16" O.D. stainless steel tubing with swaged end

Liner Depth

- 10-1/2" on non-cold plate and 2-circuit cold plate models
- see back for depth detail on 10-circuit cold plate models

Ice Capacity

• 175 lbs

Legs

- 1-5/8" diameter, 16 gauge stainless steel
- Stainless steel bullet feet

Materials

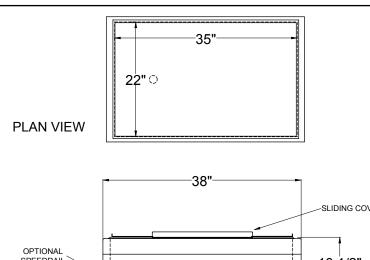
- 20 gauge stainless steel
- ABS plastic breaker strip around opening of ice bin liner

Glastender, Inc. • 5400 North Michigan Road • Saginaw, MI • 48604-9780 989.752.4275 • 800.748.0423 • Fax 989.752.4444 www.glastender.com

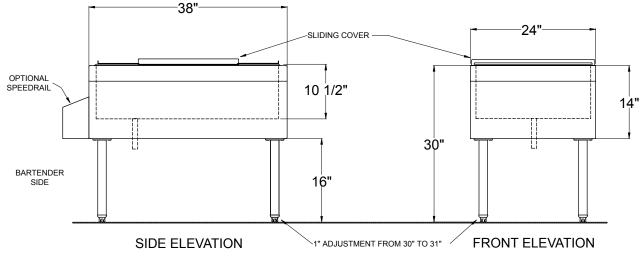
Specifications subject to change without notice. For current specifications please visit our website.

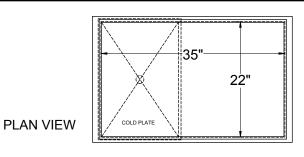
Approval/Notes:

Dimensional Information



Model: IB-38X24





Model: IB-38X24-CP10

