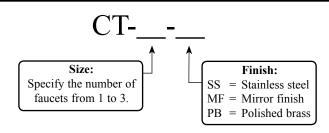


Project:		AIA#
Item #:	Qty:	SIS#
Model #:		

Column Towers



NOTE: Faucet handles not included.



Standard Features

- All stainless steel construction (brass is optional)
- · Integral surface mount drain pan with lift-out perforated inserts
- 1/4" shanks with 3/16" restriction lines
- · Available in grainline stainless, mirror finish stainless, or polished brass
- · Available with foamed-in-place cold plate assembly for recirculating system
- Available without drain pan (specify suffix '-LD' on the model number)
- Available with one, two, or three faucets
- Stainless and mirror finish models include all stainless steel faucets and shanks
- · Available with wine faucets (specify number and location when ordering)
- · Unique internal support system for solid mounting
- Base plate serves as template for hole cutting

Specifications

Drains

• Drain pan models - 1/2" tailpiece

Materials

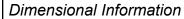
- 20 gauge stainless steel or brass parts include: head, column, drain pan, and perforated inserts
- 16 gauge stainless steel parts include: inner column stiffener brackets
- 16 gauge galvanized steel parts include: base plate and faucet stiffeners
- 11 gauge stainless steel parts include: inner column base plate

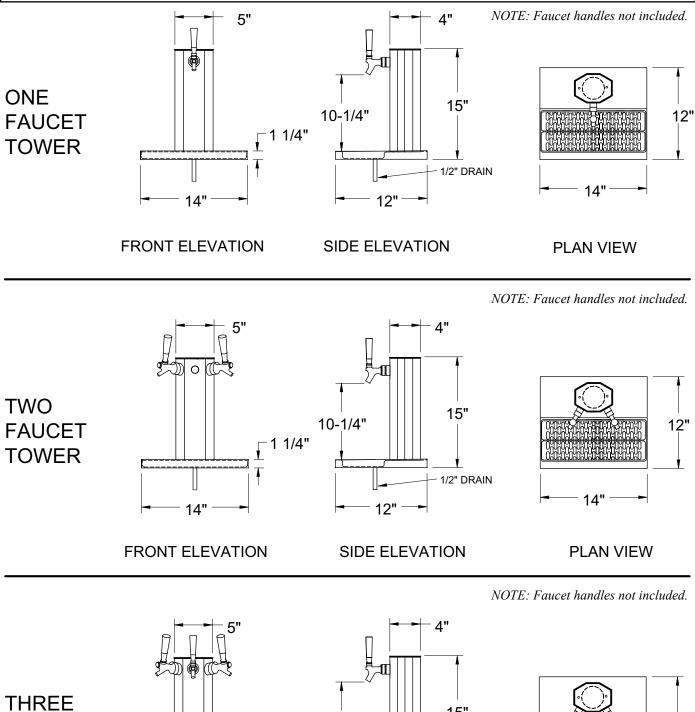
Shank Sizes

• 1/4" I.D. with 3/16" fittings

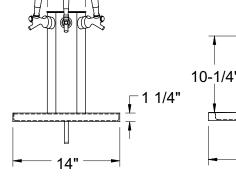
Glastender, Inc. • 5400 North Michigan Road • Saginaw, MI • 48604-9780 989.752.4275 • 800.748.0423 • Fax 989.752.4444 www.glastender.com	Approval/Notes:
Specifications subject to change without notice. For current specifications please visit our website.	
Printed in USA 5.02	Rev. 04-11-13

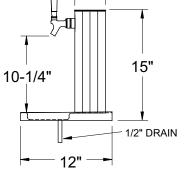
Column Towers

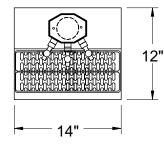














SIDE ELEVATION

PLAN VIEW



5400 North Michigan Road • Saginaw, MI • 48604-9780 989.752.4275 • 800.748.0423 • Fax 989.752.4444 www.glastender.com