

Project:		AIA#
Item #:	Qty:	SIS#
Model #:		

Drainboard Cabinets

See reverse side for model number key

Standard Features

- · All stainless steel construction
- Adjustable stainless steel bullet feet
- One-piece, seamless top and backsplash featuring 1/4" radius corners for easy cleaning
- Door(s) features integral handle
- Lock(s) standard on models with a door(s)
- Available without door(s) (add suffix '-LD' to model number)
- Exclusive design drainboard top with drain pan and separate perforated insert for better air circulation.
- Intermediate shelf and floor are still removable after unit is plumbed and include radius corners for easy cleaning.
- Plumbing connection is made underneath the unit and does not interfere with shelf or floor.
- Smooth interior walls for easy cleaning and a finished appearance.
- All storage is on a level plane
- Also available with flat stainless steel fillerboard top in lieu of drainboard top. Substitute an "F" for the "D" in the model number when ordering



DBCA-18



Specifications

Drain

• 1/2" welded tailpiece. Clear vinyl drain line is connected to the tailpiece at the factory. A 1/2" by 1/2" barbed plastic elbow is provided to make the connection at the bottom of the unit.

Legs

- 1-5/8" diameter, 16 gauge stainless steel
- Stainless steel bullet feet

Materials

- 20 gauge stainless steel parts include: all components unless otherwise noted
- 18 gauge stainless steel parts include: leg pads

Drainboard Cabinets have a bottom shelf, adjustable intermediate shelf, and drainboard work surface. They are available with or without doors. The models with doors come with a lock standard. The 12", 18" and 24" wide models only have one door and all other models have two doors.

Glastender, Inc. • 5400 N Michigan Rd • Saginaw, MI • 48604-9780
989.752.4275 • 800.748.0423 • Fax 989.752.4444
www.glastender.com

Specifications subject to change without notice. For current specifications please visit our website.

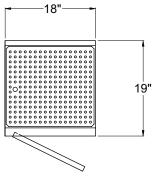
Apı	prova	ıl/N	otes

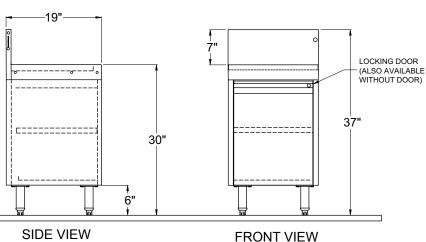
Drainboard Cabinets

Dimensional Information

"A" Depth-19" Deep Models Model DBCA-18 shown

PLAN VIEW

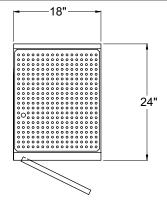




Model Number	Overall Length	Number of Doors
DBCA-12	12"	1
DBCA-18	18"	1
DBCA-24	24"	1
DBCA-30	30"	2
DBCA-36	36"	2
DBCA-42	42"	2
DBCA-48	48"	2

"B" Depth-24" Deep Models Model DBCB-18 shown

PLAN VIEW



24"			
	30"	7"	LOCKING DOOR (ALSO AVAILABLE WITHOUT DOOR)
	6"		
SIDE VIEW		FRONT VIEW	

Overall	Number
Length	of Doors
12"	1
18"	1
24"	1
30"	2
36"	2
42"	2
48"	2
	Length 12" 18" 24" 30" 36" 42"