



Project:		AIA#
Item #:	Qty:	SIS#
Model #:		

Wall Cabinets

Standard Features

- · Includes intermediate shelf
- Includes wall mounting bracket
- Available with open front or with hinged doors
- Door models include door locks and positive latch catch
- Door models 24'' 48'' = 2 doors, 60'' 96'' = 4 doors
- Sloping top to create sanitary surface

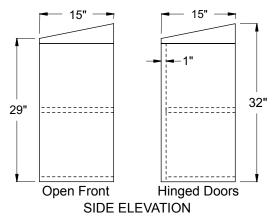
Materials

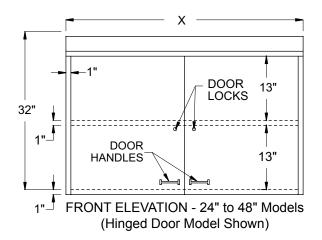
- All 18 gauge stainless steel construction
- Stainless steel hinges and handles

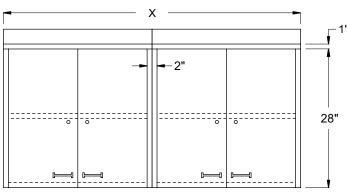


Dimensional Information

<u>X</u>	Open Front	<u>Hinged Doors</u>	Ship Wgt
24"	WCO24	WCH24	55#
30"	WCO30	WCH30	60#
36"	WCO36	WCH36	65#
42"	WCO42	WCH42	70#
48"	WCO48	WCH48	75#
60"	WCO60	WCH60	120#
72"	WCO72	WCH72	130#
96"	WCO96	WCH96	150#







FRONT ELEVATION - 60" to 96" Models*
(Hinged Door Model Shown)

*NOTE: Four door models ship as two units and include hardware for field assembly.

Glastender, Inc. • 5400 North Michigan Road • Saginaw, MI • 48604-9780 989.752.4275 • 800.748.0423 • Fax 989.752.4444 www.glastender.com

Approval/Notes:

Specifications subject to change without notice. For current specifications please visit our website.

Printed in USA

6.12

Rev. 04-05-07