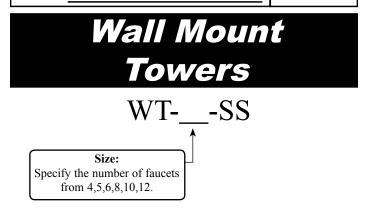




Project:		AIA#
Item #:	Qty:	SIS#
Model #:		~~~~



Standard Features

- · All stainless steel construction
- · Integral drain pan with lift-out perforated inserts
- 1/4" shanks with 3/16" restriction lines
- · Available with insulated cold plate assembly for recirculating system
- Available in 4,5,6,8,10, 12 faucet sizes
- Includes stainless steel faucets and shanks
- Available with wine faucets (specify number and location when ordering)
- · Built-in wall mounting bracket
- Removable front cover for access to shanks

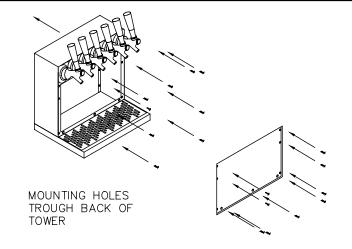
Specifications

Drains

- Drain pan models 1/2" tailpiece Materials
- 20 gauge stainless steel

Shank Sizes

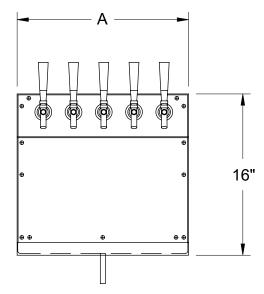
• 1/4" I.D. with 3/16" fittings

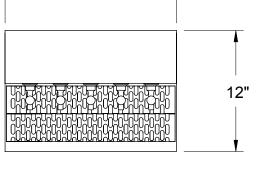


MOUNTING DETAILS

Glastender, Inc. • 5400 North Michigan Road • Saginaw, MI • 48604-9780 989.752.4275 • 800.748.0423 • Fax 989.752.4444 www.glastender.com		Approval/Notes:
Specifications subject to change without notice. For current specifications please visit our website.		
Printed in USA	5.00	Rev. 11-06-07

Dimensional Information

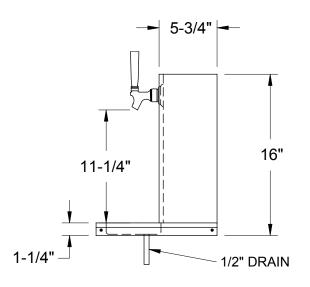




FRONT ELEVATION



А



WALL MOUNT TOWERS NUMBER OF "A" FAUCETS WIDTH 14" 4 5 17" 6 20" 8 26" 32" 10 12 38"

SIDE ELEVATION



5400 North Michigan Road • Saginaw, MI • 48604-9780 989.752.4275 • 800.748.0423 • Fax 989.752.4444 www.glastender.com