KA7EM

ELECTRIC ROTARY OVEN

KA7EM ELECTRIC ROTARY OVEN



701 S Ridge Avenue, Troy, OH 45374 1-888-4HOBART • www.hobartcorp.com

STANDARD FEATURES

- Easy-to-Use Programmable Controls
 - 4 Stage Cooking
 - 99 Cook Program Capacity
 - Add 5 Minute Cook Time
 - NAFEM Protocol Ready Controls
- "Hands-Free" Rotate Button for Ease of Loading and Unloading
- Large Viewable Tempered Glass Doors
- Hinged Inner Door for Ease of Cleaning
- 500 W Cavity Light for High Visual Impact
- Pull Handle on Front of Machine for Easy Grease and Water Disposal out Right Side Utility Port Connection
- Removable Rotor
- Convection and Radiant Heat Plus Self-Basting Action
- Stainless Steel Interior
- Stainless Steel Exterior
- Individual Power Connections
- Modular Construction (Stackable)



MODEL

□ **KA7EM** – 28-35 Chicken Capacity

ACCESSORIES

(Must be ordered separately — all models shipped without spits)

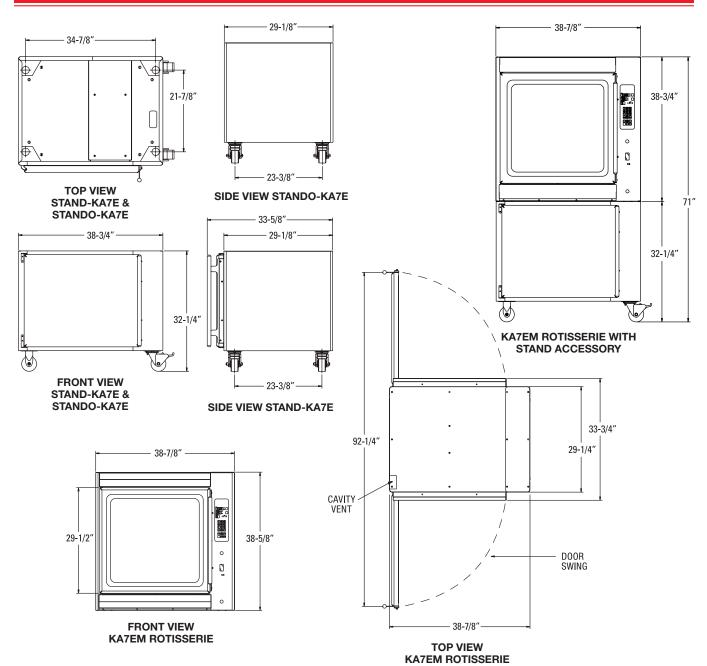
- ☐ 7 Spits
- ☐ 7 V-Spits
- □ 7 Baskets
- ☐ 7 ThermoWave Spits
- ☐ 7 Four Position Chicken Racks
- ☐ 7 Five Position Chicken Racks
- ☐ Stand, Enclosed with Door and Pull-Out Shelf
- ☐ Stand, Open Frame
- ☐ 4" Legs and Mounting Brackets
- Stacking Kit with Casters
- ☐ Spit Rack 7 x 2
- ☐ Grease Disposal Vessel
 - Plastic Container

Specifications, Details and Dimensions on Inside and Back.



KA7EM ELECTRIC ROTARY OVEN

701 S Ridge Avenue, Troy, OH 45374 1-888-4HOBART • www.hobartcorp.com



DIMENSIONS, WITHOUT LEGS OR CASTERS AND WEIGHTS:

MODEL	DEPTH	WIDTH	HEIGHT	NET WT.	SHIPPING WT.
STAND-KA7E	335%"	38 ¾"	321/4" w/casters	_	153 lbs.
STANDO-KA7E	291/8"	38 ¾"	321/4" w/casters	_	153 lbs.
KA7EM	33¾"	387/8"	38%" w/o legs or casters	480 lbs.	525 lbs.

STACKED MODELS DIMENSIONS WITH CASTERS:

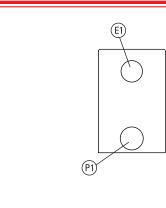
MODEL	DEPTH	WIDTH	HEIGHT	TYPE
KA7EM + STAND-KA7E	335%"	387/8"	71"	ROTISSERIE ON STAND
KA7EM + KA7EM	33¾"	387/%"	81%"	STANDARD STACKING KIT

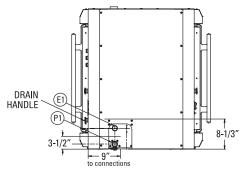
CASTER CONFIGURATION

Standard Stacking Kit: 2 locking swivel casters, 2 locking rigid casters

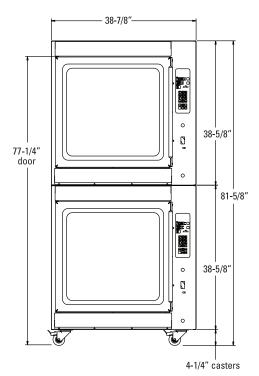


KA7EM ELECTRIC ROTARY OVEN





RIGHT SIDE VIEW KA7EM ROTISSERIE



KA7EM ROTISSERIE with KA7EM ROTISSERIE USING STACKING KIT ACCESSORY

CONNECTION INFORMATION: Allow 3" minimum right side clearance for plumbing connections for stacked and countertop configurations. (Note: Clearances up to 12" may be necessary when optional grease disposal vessel is stored on the right side of rotisserie oven.) 0" clearance to back and sides for optional* out-of-sight drop-through utility connections into stand accessory.

*Drop-through utilities relocation kit is included with stand accessory. Refer to local codes for hood requirements.

LEGEND

(P1) Grease Disposal Port: Installer to supply ¾" plumbing fittings and high temp tubing 212°F rated per Instruction Manual.

(E1) ELECTRICAL:

60	HZ	KA7EM		
VOLTAGE	PHASE	WATTAGE	AMPERAGE	
208	1	9,300	42.8	
240	1	9,300	37.7	
208	3	9,300	24.7	
240	3	9,300	21.8	

Field wire electrical connection $1 \frac{1}{4}^{\shortparallel}$ and/or $1 \frac{1}{2}^{\shortparallel}$ K.O. Stacked units must be wired independently.

KA7EM ELECTRIC ROTARY OVEN



701 S Ridge Avenue, Troy, OH 45374 1-888-4HOBART • www.hobartcorp.com

SPECIFICATIONS:

CAPACITY: KA7EM: 28-35 chickens.

Stacked units are mounted on nylon casters. Countertop units mounted on adjustable legs – 4" to 6".

Top-mounted fans draw air from bottom of oven cavity over the top mounted heating elements browning product evenly on all sides.

Cavity illuminuated with 500W long-life lamp.

Spit motor rotates at 2 RPM.

Stacked units must be wired independently.

CONSTRUCTION: Outer shell is stainless steel. 1" Rockwool insulation is applied to top and sides. Doors mounted on both front and back feature large, full sized tempered glass for high visual impact. Each door swings open 180°. Spits are easy to remove without the use of tools for product removal and to facilitate cleaning. Oven interior is stainless steel. Pull handle on front of machine allows for

easy grease disposal. Large grease sump also holds wash water for easy end of day cleanup. Grease and wash water disposal port utility connection is located on right side of machine.

CONTROLS: Standard configuration has 500 W lamp. Operator controls located on the right side panel.

IMPORTANT: Steam generated from normal operation may escape from the door. Wood laminate, veneers, etc. are unsuitable materials for use in areas exposed to oven steam. Stainless steel or other moisture-resistant shields are recommended for surfaces adjacent to KA7EM sides and top.

WEIGHT:	Net. Wt.	Approx. Ship Wt.
Stand-KA7E	_	153
KA7EM - Glass Back	480	525

(accessories shipped separately)



KA7EM shown with pass-thru option



KA7EM shown with stand accessory



KA7EM/KA7EM shown with stacking kit accessory

As continued product improvement is a policy of Hobart, specifications are subject to change without notice.