Item#

FD-650M H-C

Project:

*AutoCad available on KCL

MODULAR CUBELET ICE MACHINE

SLIM-LINE DISPENSER SERIES

FD-650M_H-C 6/14 Item # 13327

CUBELET DIMENSIONS

FD-650M_H-C $22 \times 24 \times 26$



Air-Cooled Shown on an optional Lancer 30" Dispenser

FD-650MWH-C

Water-Cooled

FD-650MRH-C

Remote Air-Cooled



- Up to 650 lbs. of ice production per 24 hours
- Durable stainless steel exterior
- Advanced CleanCycle24® Design



- Produces ideal chewable cubelet ice
- Dispenser ready / infrared bin control
- Protected by H-GUARD Plus Antimicrobial Agent H-GUARD Plus



* The FD-650MAH and FD-650MRH are ENERGY STAR qualified.





Warranty

Valid in United States, Canada, Puerto Rico, & U.S. Territories. Contact factory for warranty in

Three Year - Parts & Labor on entire machine. (Serial numbers Vxxxxx) and after.) Five Year - Parts on compressor, air-cooled condenser coil.

© HOSHIZAKI AMERICA, INC.





FD-650M H-C 22 x 24 x 26

FD-650M H-C CUBELET ICE MACHINE SLIM-LINE DISPENSER SERIES

- Air-cooled
- Water-cooled
- Remote Air-cooled

AIR-COOLED

Water Temp° F.		50°	70°	90°
٠. آ.	70°	650	627	593
Air Temp°	80°	576	523	490
	90°	490	474	439

WATER-COOLED

Water Temp° F.		50°	70°	90°
ۍ F.	70°	615	601	585
Air Temp˚	80°	569	554	539
	90°	525	532	497

REMOTE AIR-COOLED

Water Temp° F.		50°	70°	90°
Air Temp° F.	70°	590	571	551
	80°	531	513	495
	90°	477	476	444

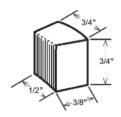
UTILITY CONSUMPTION

Model Number	KWH per 100 LBS. 90/70	Potable Water Gal. per 100 lbs.
FD-650MAH-C	5.35	12.0
FD-650MWH-C	3.81	12.0
FD-650MRH-C	4.75	12.0

SPECIFICATIONS

Model Number	Condenser	Amperage	Min. Circuit Ampacity	Shipping Weight
FD-650MAH-C	Air-Cooled	11.2	20	205 lbs.
FD-650MWH-C	Water-Cooled	7.8	20	205 lbs.
FD-650MRH-C	Remote Air-Cooled	10.8	20	205 lbs.

*CUBELET DIMENSIONS




*approximate size in inches, image not to scale

ELECTRICAL & PLUMBING/FD-650M_H-C

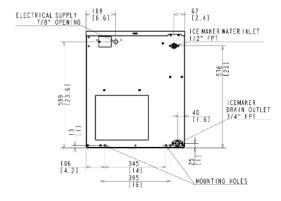
- \bullet 3/8" OD copper or equivalent independent potable water supply with I/4" nominal ID minimum
- 3/4" FPT independent drain connection




© HOSHIZAKI AMERICA, INC.



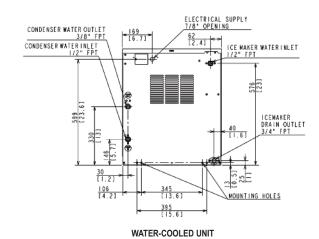
FRONT VIEW

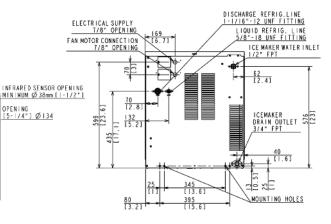


AIR-COOLED UNIT



SIDE VIEW





All measurements are mm [in]

OPERATING LIMITS

ICE DROP ZONE

- Ambient Temp Range
- Water Temp Range
- Water Pressure Voltage Range
- 45 100°F 45 - 90°F
- 10 113psig 104 - 127V

SERVICE

• Panels easily removed and all components accessible for service.

REMOTE AIR-COOLED UNIT

· Removable/cleanable air filter. (Air-Cooled model only)

