

32E Series – Endless Design Single Duty – Deli

• PRODUCT SPECIFICATIONS SHEETS



• Cases are designed to operate at 75 degrees Fahrenheit and 55% relative humidity

Self-Contained Remote	SC-CDS32E-4 R-CDS32E-4	SC-CDS32E-6 R-CDS32E-6	SC-CDS32E-8 R-CDS32E-8	
Length with (2) ends	50"	74"	98"	
Length without ends	48"	72"	96"	
Height with ends	49-5/8"	49-5/8"	49-5/8"	
Height without ends	49"	49"	49"	
Depth with ends	30-1/2"	30-1/2"	30-1/2"	
Depth without ends	29-1/2"	29-1/2"	29-1/2"	
Endless Design	YES	YES	YES	
(Dimensions are $\pm - 1/4$ ")	_			

• Specification subject to change without notice



32E Series - Endless Design Single Duty - Deli

Standard Specifications and Optional Features

CONSTRUCTION UL Classified to ANSI/NSF 7 Foamed in place CFC free foam Triple pane insulated front glass-28"H Heavy gauge steel super structure Single duty display Endless design allows for continuous line up Drain is included for cleaning	FINISHES Satin finish extrusion on doors and door tracks Designer white exterior front and ends Stainless steel mirror trim Stainless steel heavy gauge top - 20" W Rear of unit is stainless steel brush finish at top Bottom rear is designer white aluminum
INTERIOR Designer white ends Stainless steel heavy gauge mezzanine shelf (2rows) White aluminum floor-main deck area Epoxy coated main deck shelves Air insulated baffle (prevents moisture from dripping into display area)	REFRIGERATION Copevap system (eliminates need for condensate pan) R134a expansion valve system Gravity coil located at inside top of unit Self contained system Automatic defrost controlled by time clock-(self contained units only) Pressure control maintains constant temperatures Remotes available
EXTERIOR Double pane rear removable doors Newly designed rear compression door jamb Removable front grille allows for cleaning Removable rear grille for easy servicing 1" removable end panels	LIGHTING 2 Row of T12 lighting at top of unit
ELECTRICAL REQUIREMENTS 115V/60Hz/1Ph Unit must be hard wired UL/CUL listed 115V-12AMP general purpose receptacle (wired separately)	Important Note: All refrigerated cases are designed to operate in an environment of 75 degrees and 55% relative humidity. Important Note: Product must be cooled before being displayed within the case.

OPTIONAL FEATURES

Stainless steel, laminate, or paint Mirrored doors	Door locks Pass thru front doors
Extra stainless steel mezzanine shelf	Sandwich racks
Front bumper 1" or 3"	Salad pan settings





32E Series – Endless Design Single Duty – Deli

Technical Data

Model #	Self contained	SC-CDS32E-4	SC-CDS32E-6	SC-CDS32E-8
	Remote	R-CDS32E-4	R-CDS32E-6	R-CDS32E-8
Length with (2) ends Length without ends Height with ends Height without ends Depth with ends Depth without ends Endless design (Dimensions are +/- 1/4")		50" 48" 49-5/8" 49" 30-1/2" 29-1/2" YES	74" 72" 49-5/8" 49" 30-1/2" 29-1/2" YES	98" 96" 49-5/8" 49" 30-1/2" 29-1/2" YES
Operating temperature Refrigerant (expansion valve) Compressor size HP Pressure control settings @ 75°F, 55%RH	Self contained Self contained CUT IN CUT OUT		36°F to 40°F R134a 1/3 30 12	36°F to 40°F R134a 1/2 30 12
Defrost per day (24 hours) BTU's at +20°F Evap. Temp. Voltage Amperage Amperage, lights only Cord and plug	Air Defrost Remote Self contained Remote	1 per day 1400 115V 6.0A 0.8A No	1 per day 2100 115V 9.1A 1.6A No	1 per day 2800 115V 11.2A 1.6A No
Exterior color Interior color Inside end panels Floors # of top doors Door size # of coils Bottom storage Front glass # of main deck shelves Main deck size Cubic capacity (ft³) Mezzanine Shelf, 2 rows		White Stainless White White 2 20-1/2"X23-1/2" 1 No 28"X46-11/16" 2 23-5/8"X25" 23 Standard	White Stainless White White 2 31"X23-1/2" 1 No 28"X70-11/16" 3 23-5/8"X25" 34.5 Standard	White Stainless White White 4 20-1/2"X23-1/2" 1 No 28"X94-11/16" 4 23-5/8"X25" 46 Standard

SHIPPING INFORMATION

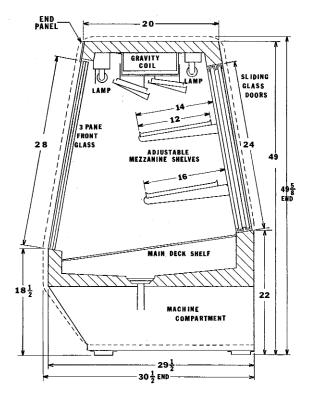
Height		55"	55"	55"
Depth		44"	44"	44"
Length		61"	87"	115"
Gross weight	Self contained	470#	680#	910#
	Remote	430#	630#	860#
Cubic feet	Remote	85ft ³	122ft ³	161ft ³

- · Cases are designed to operate at 75 degrees Fahrenheit and 55% relative humidity
- · Cases are equipped with drains; check your local building codes for connection requirements.
- · Specification subject to change without notice

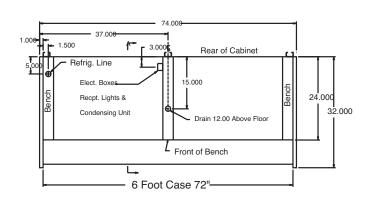


32E Series - Endless Design Single Duty - Deli

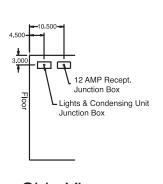
Technical Data • Side View • Plan View



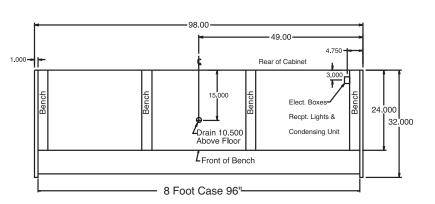
1.000 25.000 4.750 3.00 Elect. Boxes Recpt. Lights & Condensing Unit Drain 10.500 Above Floor 4 Foot Case 48"



Cross Section



Side View



Plan Views