



Model Numbers

IR-10-SC

IR-6-GT24-SC

IR-4-GT36-SC

IR-2-GT48-SC

IR-GT60-SC

IR-10-SU-SC IR-4-RB36-SC



Self-contained, energy efficient refrigeration system.



Easy to read, front mounted thermometer.



Drawer dividers support fractional pan configurations.



Oversized drawer guides and stainless steel bearings hold up to 275 lbs. (125 Kg).



SIZZLE 'N CHILL - Self-contained, energy efficient refrigeration system with restaurant series cook tops.

- $\ \ Foamed-in-place\ polyure than e\ insulation\ throughout\ cabinet\ and\ drawers\ ensure\ temperature\ maintenance.$
- Insulation prevents temperature migration between cooktop and refrigerated base.
- Drawers are self closing for convenience and safety.

REFRIGERATION SYSTEM - 1/5 hp compressor motor for energy efficiency.

- Electrical requirements are 120V, 3 amps.
- Unitized refrigeration components for easy service access.
- Condensation is eliminated in a non-electrical, self-contained drip pan located under condenser unit.

TEMPERATURE MAINTENANCE - Maintains 36° - 40° F (2.2° - 4.4° C) internal drawer temperature.

- Temperature maintained even when ambient temperature reaches 100° F (37.8° C).
- Easy to read, front mounted thermometer.

VERSATILE PAN CONFIGURATIONS - 60" (1524 mm) models have 4 drawers, 6 pan total capacity.

- Drawer dividers/pan supports (included). Dividers support fractional pan configurations.
- Top drawers holds up to 6" (152 mm) deep pans.
- Bottom drawers holds up to 4" (102 mm) deep pans.

EXTERIOR FEATURES - Stainless steel guides and bearings withstand 275 Lbs. (125 Kg) of weight.

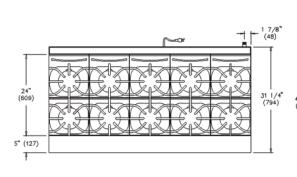
- Stainless steel front, drawer fronts and sides.
- Center pull handle is flush to drawer face.
- Welded and polished stainless steel seams.
- Plate mounted 6" (152 mm) heavy duty casters.
- One year parts and labor warranty.

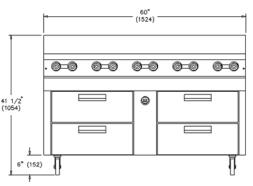


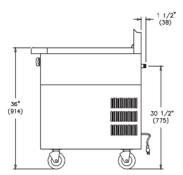












## 60" REFRIGERATED BASES

		GAS OL	JTPUT	DRAWERS/	SHIP	<b>WEIGHT</b>
MODEL	COOKTOP	BTU	(KW)	PAN CAPACITY	(KG)	LBS
IR-10-SC	10 open burners	256,000	(75)	4 drawers/ 6 pans	(367)	810
IR-6-GT24-SC	6 open burners, 24" (610) griddle	222,000	(65)	4 drawers/ 6 pans	(422)	930
IR-4-GT36-SC	4 open burners, 36" (914) griddle	188,000	(55)	4 drawers/ 6 pans	(424)	935
IR-2-GT48-SC	2 open burners, 48" (1219) griddle	154,000	(45)	4 drawers/ 6 pans	(456)	1,005
IR-GT60-SC	60" (1524) griddle	120,000	(35)	4 drawers/ 6 pans	(472)	1,040
IR-10-SU-SC	10 step-up open burners	256,000	(75)	4 drawers/ 6 pans	(370)	816
IR-4-RB36-SC	4 open burners, 36" (914) radiant broiler	218,000	(47)	4 drawers/ 6 pans	(413)	910

Measurements in () are metric equivalents.

## NOTES

- "SC" denotes self-contained refrigeration system
- "GT" thermostatic griddle cooktop
- "SU" denotes step-up open burners
- "RB" denotes radiant broiler

		CRATED
MODEL	DIMENSIONS	DIMENSIONS
IR-10-SC	60" w x 31-1/4" d x 41-1/2" h (1524 x 794 x 1054 mm)	62-1/2" w x 39" d x 39" h (1575 x 991 x 991 mm)
IR-6-GT24-SC	60" w x 31-1/4" d x 41-1/2" h (1524 x 794 x 1054 mm)	62-1/2" w x 39" d x 39" h (1575 x 991 x 991 mm)
IR-4-GT36-SC	60" w x 31-1/4" d x 41-1/2" h (1524 x 794 x 1054 mm)	62-1/2" w x 39" d x 39" h (1575 x 991 x 991 mm)
IR-2-GT48-SC	60" w x 31-1/4" d x 41-1/2" h (1524 x 794 x 1054 mm)	62-1/2" w x 39" d x 39" h (1575 x 991 x 991 mm)
IR-GT60-SC	60" w x 31-1/4" d x 41-1/2" h (1524 x 794 x 1054 mm)	62-1/2" w x 39" d x 39" h (1575 x 991 x 991 mm)
IR-10-SU-SC	60" w x 31-1/4" d x 41-1/2" h (1524 x 794 x 1054 mm)	62-1/2" w x 39" d x 39" h (1575 x 991 x 991 mm)
IR-4-RB36-SC	60" w x 31-1/4" d x 41-1/2" h (1524 x 794 x 1054 mm)	62-1/2" w x 39" d x 39" h (1575 x 991 x 991 mm)

MANIFOLD PRE	MANIFOLD				
NATURAL GAS	PROPANE GAS	SIZE			
5.0" W.C.	10.0" W.C.	3/4"			
Specify elevation, if over 2,000 ft.					

ELECTRICAL REQUIREMENT					
HORSEPOWER	VOLTS	AMPS MAX.			
1/5 HP	120V	3 amps			

6ft. (1829 mm) power cord with 3 prong plug provided

## CLEARANCE REQUIREMENTS

For use only on non-combustible floors. Legs or casters are required for non-combustible floors; or 2" (51 mm) overhang is required when curb mounted. Provide 0" clearance from non-combustible surfaces and 8" (203 mm) from combustible surfaces.

## OPTIONS AND ACCESSORIES

- 60" (1524 mm) quick disconnect and flexible gas hose with restraining devices
- Stainless steel broiler radiants
- Mirror chrome griddle plate
- Grooved griddle plate







1128 Sherborn Street Corona, CA 92879 800.343.7790 Ph: 951.281.1830 Fx: 951.281.1879 www.imperialrange.com

E-mail: imperialsales@imperialrange.com