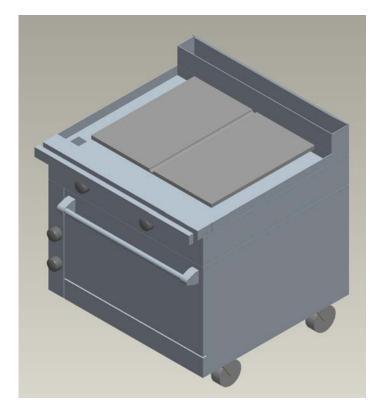
ITEM #:_____

QTY:

JOB NAME:_____

TITAN Plancha

H JADE RANGE



Model No.	Description		
JMRH-18P	Plancha, Modular, 18"		
□ JMRH-24P	Plancha, Modular, 24"		
□ JMRH-30P	Plancha, Modular, 30"		
□ JMRH-36P	Plancha, Modular, 36"		
□ JTRH-24P	Plancha, Cabinet base, 24"		
□ JTRH-30P	Plancha, Cabinet base, 30"		
□ JTRH-36P	Plancha, Cabinet base, 36"		
□ JTRH-30P-30	Plancha, Standard oven, 30"		
□ JTRH-30P-30C	Plancha, Convection oven, 30"		
□ JTRH-36P-36	Plancha, Standard oven, 36"		
□ JTRH-36P-36C	Plancha, Convection oven, 36"		

Plancha is a direct contact cooking surface that can also be used as a hot top or burner. Focused center heat radiating outward allows for multiple heating and cooking areas on a single surface. A three

BASE MODEL	BTU's	WIDTH	DEPTH	HEIGHT	APPX. SHP. WT.
30" Oven base:					
JTRH-30P-30	52,500	30"			670
JTRH-30P-30C	47,500	30"			720
36" Oven base:					
JTRH-36P-36	52,500	36"			790
JRTH-36P-36C	47,500	36"			840
Cabinet base:				000	
JTRH-18P	17,500	18"	36-1/4" SEE DRAWING	-	250
JTRH-24P	17,500	24"		300	
JTRH-30P	17,500	30"			450
JTRH-36P	35,000	36"			530
Modular:					
JMRH-18P	17,500	18"			250
JMRH-24P	17,500	24"			300
JMRH-30P	17,500	30"			450
JMRH-36P	35,000	36"			530



JADE RANGE JADE REFRIGERATION 2650 Orbiter Street • Brea, CA 92821 714-961-2400 • 800-884-5233 • www.jaderange.com



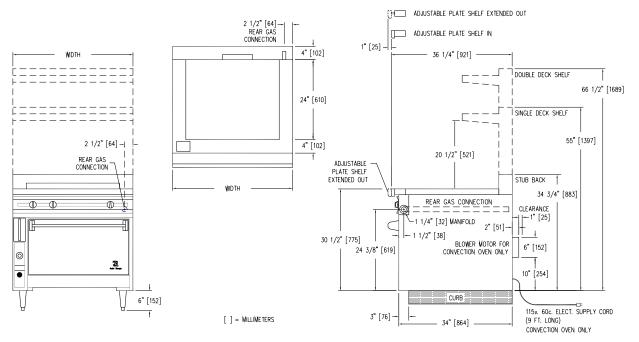
ITEM #:

QTY:

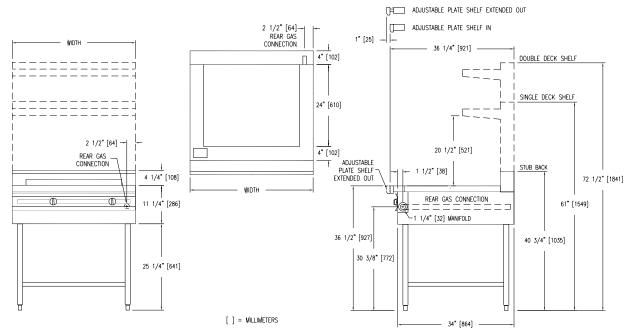
JOB NAME:

TITAN Plancha

Oven / Cabinet Base Dimensions



Modular Dimensions





IN LINE WITH ITS POLICY TO CONTINUALLY IMPROVE ITS PRODUCTS, JADE RANGE, INC. RESERVES THE RIGHT TO CHANGE MATERIALS AND SPECIFICATIONS WITHOUT NOTICE JADE RANGE EQUIPMENT IS BUILT TO COMPLY WITH APPLICABLE STANDARDS FOR MANUFACTURERS. INCLUDED AMONG THOSE APPROVAL AGENCIES ARE UL, A.G.A., CSA, ETL AND OTHERS.