

# "1B-1DB" "B" Series Sinks

One Compartment Sinks w/ 1 Drainboard w/ Stainless Steel Base & Bracing









STANDARD: 16 ga. 300 S/S welded Bowls 16 ga. 300 S/S Drainboard and Splash

10" Back Splash

STANDARD	
16 Gauge	Qty
1B16204-1D18	
1B184-1D18	
1B18244-1D18	
1B18244-1D24	
1B244-1D24	

**Must specify** Left or Right **Drainboards** 

# **Bowl Sizes:**

16" X 20" 18" X 18" 18" X 24" 24" X 24"



#### **FEATURES:**

- Standard 16 Gauge Type 300 stainless steel with # 4 polish, satin finish
- 14" Deep Bowls
- \* All Corners, both vertical and horizontal, coved at 3/4" radius
- \* Bottoms of bowls formed for drainage to 3-1/2" diameter die stamped opening
- \* Full length 10" High Boxed Backsplash, with 2" return to wall at 45 degree and 1" turned down rear lip
- \* 1-1/8" Faucet Holes in Backsplash
- \* All outside corners of assembly are Bullnosed to provide safe, clean and polished edge
- Standard stainless steel legs 1-5/8" diameter
- \* Legs located directly under sink bowls, providing increased stability and maximum weight support

## **CONSTRUCTION:**

Top: Stainless Steel Sinks are TIG welded, Exposed welds

are polished to match adjacent surface.

Stainless Steel Bases are MIG welded Bases:

#### **OPTIONAL ACCESSORIES**

	Qty
FAUCETS	
ADD-A-FAUCETS	
PRE-RINSE UNITS	
LEVEL WASTE	
OVERSHELVES	
POT RACK	

# **MATERIAL:**

Bowls & 16 gauge stainless Steel

Type 300 stainless steel with # 4 polish, satin finish Top:

Legs: 1 5/8" Round O.D., stainless steel 1 1/4" Round O.D., stainless steel Bracing:

Stainless Steel Gussets:

Feet: 1" adjustable stainless steel bullet feet

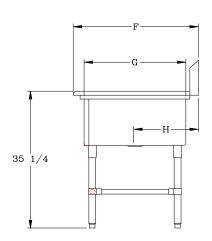
#### John Boos & Co

3601 S. Banker Street - Effingham, IL 62401 Phone: 217-347-7701 - Fax: 217-347-7705

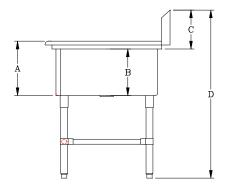
Email: sales@johnboos.com - Web-site: www. johnboos.com

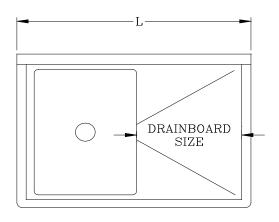
### **DETAILED SPECIFICATIONS**

BOWLS	F	G	Н
16 X 20	25-1/2"	20"	12-15/16"
18 X 18	23-1/2"	18"	11-15/16"
18 X 24	29-1/2"	24"	14-15/16"
24 X 24	29-1/2"	24"	14-15/16"



Α	16-1/4"	
В	14"	
С	10"	
D	43"	





STANDARD 16 GAUGE					
MODEL	BOWL SIZE	DIMENSIONS	DB	WT.	
1B16204-1D18	16 X 20 X 14	38" X 25-1/2"	18"	65	
1B184-1D18	18 X 18 X 14	40" X 23-1/2"	18"	62	
1B18244-1D18	18 X 24 X 14	40" X 29-1/2"	18"	70	
1B18244-1D24	18 X 24 X 14	46" x 29-1/2"	24"	82	
1B244-1D24	24 X 24 X 14	52" X 29-1/2"	24"	135	

All dimensions are typical.

Tolerance +/- .500".

All units ship unassembled for reduced shipping cost.

#### John Boos & Co

3601 S. Banker Str. - Effingham, IL 62401 Phone: 217-347-7701 - Fax: 217-347-7705 Email: sales@johnboos.com - Web-site: www.johnboos.com



July 2013

John Boos is constantly engaged in a program of improving products and therefore reserves the right to change specification without prior notice