

# "2B-1DB" "B" Series Sinks

Two Compartment Sinks w/ 1 Drainboard w/ Stainless Steel Base & Bracing











STANDARD: 16 ga. 300 S/S welded Bowls

16 ga. 300 S/S Drainboard and Splash

10" Back Splash

STANDARD	
16 Gauge	Qty
2B16204-1D18	
2B184-1D18	
2B18244-1D18	
2B244-1D242	

Must specify Left or Right **Drainboards** 

#### **Bowl Sizes:**

16"	X 20"
18" 2	X 18"
18" 2	X 24"
24"	X 24"



#### **FEATURES:**

- \* Standard 16 Gauge Type 300 stainless steel with # 4 polish, satin finish
- \* 14" Deep Bowls
- \* All Corners, both vertical and horizontal, coved at 3/4" radius
- \* Bottoms of bowls formed for drainage to 3-1/2" diameter die stamped opening
- \* Full length 10" High Boxed Backsplash, with 2" return to wall at 45 degree and 1" turned down rear lip
- \* 1-1/8" Faucet Holes in Backsplash
- \* All outside corners of assembly are Bullnosed to provide safe, clean and polished edge
- \* Standard stainless steel legs 1-5/8" diameter
- \* Legs located directly under sink bowls, providing increased stability and maximum weight support

## **CONSTRUCTION:**

Top: Stainless Steel Sinks are TIG welded, Exposed welds

are polished to match adjacent surface.

Stainless Steel Bases are MIG welded Bases:

#### **OPTIONAL ACCESSORIES**

	Qty
FAUCETS	
ADD-A-FAUCETS	
PRE-RINSE UNITS	
LEVEL WASTE	
OVERSHELVES	
POT RACK	

#### **MATERIAL:**

Bowls & 16 gauge stainless Steel

Type 300 stainless steel with #3 polish, satin finish Top:

Legs: 1 5/8" Round O.D., stainless steel 1 1/4" Round O.D., stainless steel Bracing:

Stainless Steel Gussets:

Feet: 1" adjustable stainless steel bullet feet

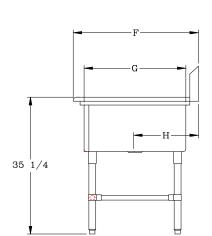
## John Boos & Co

2601 S. Banker Street - Effingham, IL 62401 Phone: 217-347-7701 - Fax: 217-347-7705 Email: sales@johnboos.com - Web-site: www. johnboos.com

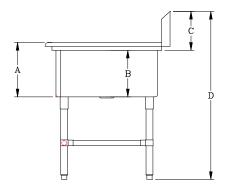
P-33

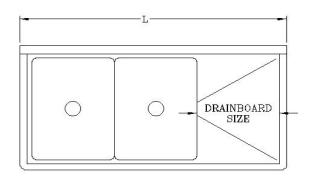
## **DETAILED SPECIFICATIONS**

BOWLS	F	G	Н	
16 X 20	25-1/2"	20"	12-15/16"	
18 X 18	23-1/2"	18"	11-15/16"	
18 X 24	29-1/2"	24"	14-15/16"	
24 X 24	29-1/2"	24"	14-15/16"	



Α	16-1/4"
В	14"
С	10"
D	43"





STANDARD 16 GAUGE				
MODEL	BOWL SIZE	DIMENSIONS	DB	WT.
2B16204-1D18	16 X 20 X 14	54" X 25-1/2"	18"	290
2B184-1D18	18 X 18 X 14	58" X 23-1/2"	18"	275
2B18244-1D18	18 X 24 X 14	58" X 29-1/2"	18"	300
2B244-1D24	24 X 24 X 14	76" X 29-1/2"	24"	331

All dimensions are typical.

Tolerance +/- .500".

All units ship unassembled for reduced shipping cost.

#### John Boos & Co

3601 S. Banker Str - Effingham, IL 62401 Phone: 217-347-7701 - Fax: 217-347-7705 Email: sales@johnboos.com - Web-site: www.johnboos.com



July 2013

John Boos is constantly engaged in a program of improving products and therefore reserves the right to change specification without prior notice