



FEATURES:

- * Standard 16 Gauge Type 300 stainless steel with # 4 polish, satin finish
- * 14" Deep Bowls
- * All Corners, both vertical and horizontal, coved at 3/4" radius
- * Bottoms of bowls formed for drainage to 3-1/2" diameter die stamped opening
- * Full length <u>10" High Boxed Backsplash</u>, with 2" return to wall at 45 degree and 1" turned down rear lip
- * 1-1/8" Faucet Holes in Backsplash
- * All outside corners of assembly are Bullnosed to provide safe, clean and polished edge
- * Standard stainless steel legs 1-5/8" diameter
- * Legs located directly under sink bowls, providing increased stability and maximum weight support

CONSTRUCTION:

Тор:	Stainless Steel Sinks are TIG welded, Exposed welds
	are polished to match adjacent surface.
Bases:	Stainless Steel Bases are MIG welded

MATERIAL:

Bowls &	16 gauge stainless Steel
Тор:	Type 300 stainless steel with # 4 polish, satin finish
Legs:	1 5/8" Round O.D., stainless steel
Bracing:	1 1/4" Round O.D., stainless steel
Gussets:	Stainless Steel
Feet:	1" adjustable stainless steel bullet feet

Two Compartment Sinks w/ Stainless Steel Base & Bracing



STANDARD: 16 ga. 300 S/S welded Bowls 16 ga. 300 S/S sides and Splash 10" Back Splash

STANDARD	
16 Gauge	Qty
2B16204	
2B184	
2B18244	
2B244	

Bowl	Sizes:
16"	X 20"

10	~	20
18"	Х	18"
18"	Х	24"
24"	Х	24"

OPTIONAL ACCESSORIES

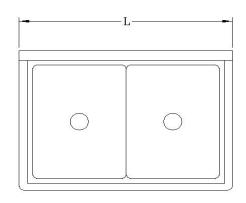
	Qty
FAUCETS	
ADD-A-FAUCETS	
PRE-RINSE UNITS	
LEVEL WASTE	
OVERSHELVES	
POT RACK	

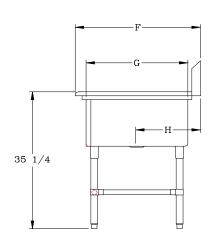
John Boos & Co

3601 S Banker Street - Effingham, IL 62401 Phone: 217-347-7701 - Fax: 217-347-7705 Email: sales@johnboos.com - Web-site: www. johnboos.com

DETAILED SPECIFICATIONS

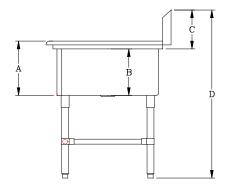
BOWLS	F	G	н
16 X 20	25-1/2"	20"	12-15/16"
18 X 18	23-1/2"	18"	11-15/16"
18 X 24	29-1/2"	24"	14-15/16"
24 X 24	29-1/2"	24"	14-15/16"





Α	16-1/4"	
В	14"	
С	10"	
D	43"	
	10	

STANDARD 16 GAUGE				
MODEL	DIMENSIONS	DB	WT.	
2B16204	16 X 20 X 14	37" X 25-1/2"	-	106
2B184	18 X 18 X 14	41" X 23-1/2"	-	116
2B18244	18 X 24 X 14	41" X 29-1/2"	-	160
2B244	24 X 24 X 14	53" X 29-1/2"	-	165



All dimensions are typical. Tolerance +/- .500". All units ship unassembled for reduced shipping cost.

John Boos & Co

3601 S. Banker Str - Effingham, IL 62401 Phone: 217-347-7701 - Fax: 217-347-7705 Email: sales@johnboos.com - Web-site: www.johnboos.com



July 2013

John Boos is constantly engaged in a program of improving products and therefore reserves the right to change specification without prior notice