

"3B-2DB" "B" Series Sinks

Three Compartment Sinks w/ 2 Drainboard w/ Stainless Steel Base & Bracing









STANDARD: 16 ga. 300 S/S welded Bowls

16 ga. 300 S/S Drainboards and Splash

10" Back Splash

STANDARD	
16 Gauge	Qty
3B16204-2D18	
3B16204-2D24	
3B16204-2D36	
3B184-2D18	
3B18244-2D18	
3B18244-2D24	
3B20304-2D20	
3B20304-2D24	
3B20304-2D30	
*3B244-2D24	

(*) w/ 2 sets of Faucet Holes

Bowl Sizes:

16" X 20"

18" X 18"

18" X 24"

20" X 30"

24"X 24"

FEATURES:

- Standard 16 Gauge Type 300 stainless steel with # 4 polish, satin finish
- * 14" Deep Bowls
- * All Corners, both vertical and horizontal, coved at 3/4" radius
- * Bottoms of bowls formed for drainage to 3-1/2" diameter
- * Full length 10" High Boxed Backsplash, with 2" return to wall at 45 degree and 1" turned down rear lip
- * 1-1/8" Faucet Holes in Backsplash
- * All outside corners of assembly are Bullnosed to provide safe, clean and polished edge
- * Standard stainless steel legs 1-5/8" diameter
- * Legs located directly under sink bowls, providing increased stability and maximum weight support

CONSTRUCTION:

Top: Stainless Steel Sinks are TIG welded, Exposed welds

are polished to match adjacent surface.

Stainless Steel Bases are MIG welded Bases:

OPTIONAL ACCESSORIES

	Qty
FAUCETS	
ADD-A-FAUCETS	
PRE-RINSE UNITS	
LEVEL WASTE	
OVERSHELVES	
POT RACK	

MATERIAL:

Bowls & 16 gauge stainless Steel

Type 300 stainless steel with # 4 polish, satin finish Top:

Legs: 1 5/8" Round O.D., stainless steel 1 1/4" Round O.D., stainless steel Bracing:

Stainless Steel Gussets:

Feet: 1" adjustable stainless steel bullet feet

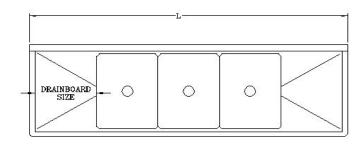
John Boos & Co

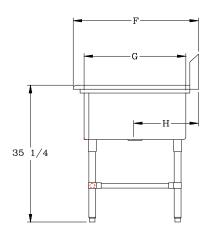
3601 S. Banker St. - Effingham, IL 62401 Phone: 217-347-7701 - Fax: 217-347-7705 Email: sales@johnboos.com - Web-site: www. johnboos.com

P-41

DETAILED SPECIFICATIONS

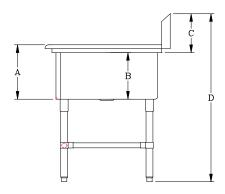
BOWLS	F	G	Н
16 X 20	25-1/2"	20"	12-15/16"
18 X 18	23-1/2"	18"	11-15/16"
18 X 24	29-1/2"	24"	14-15/16"
20 x 30	35-1/2	30"	17-15/16"
24 X 24	29-1/2"	24"	14-15/16"





STANDARD 16 GAUGE				
MODEL	BOWL SIZE	DIMENSIONS	DB	WT.
3B16204-2D18	16 X 20 X 14	87" X 25-1/2"	18"	380
3B16204-2D24	16 X 20 X 14	99" x 25-1/2"	24"	388
3B16204-2D36	16" x 20" x 14"	123" x 25-1/2"	36	394
3B184-2D18	18 X 18 X 14	93" X 23-1/2"	18"	360
3B18244-2D18	18 X 24 X 14	93" X 29-1/2"	18"	395
3B18244-2D24	18 X 24 X 14	105" X 29-1/2"	24"	440
3B20304-2D20	20 x 30 x 14	103" x 35-1/2"	20"	275
3B20304-2D24	20 x 30 x 14	111" x 35-1/2"	20"	285
3B20304-2D30	20 x 30 x 14	123" x 35-1/2"	30	295
*3B244-2D24	24 X 24 X 14	123" X 29-1/2"	24"	550

Α	16-1/4"	
В	14"	
С	10"	
D	43"	



All dimensions are typical.

Tolerance +/- .500".

All units ship unassembled for reduced shipping cost.

John Boos & Co

3601 S. Banker St. - Effingham, IL 62401 Phone: 217-347-7701 - Fax: 217-347-7705 Email: sales@johnboos.com - Web-site: www.johnboos.com



July 2013

John Boos is constantly engaged in a program of improving products and therefore reserves the right to change specification without prior notice