

"E3S8-2DB" "E" Series Sinks

Three Compartment Sinks w/ 2 Drainboard w/ Galvanized legs









STANDARD: 18 ga. 300 S/S welded Bowls 18 ga. 300 S/S sides and Splash

10" Back Splash

12" DEEP	
18 Gauge	Qty
E3S8-1620-12T18	
E3S8-18-12T18	
E3S8-1416-12T12	

Bowl Sizes:

16" X 20"

18" X 18"

14" DEEP	
18 Gauge	Qty
E3S8-15-15T15	
E3S8-18-14T18	
E3S8-18-14T24	
E3S8-1824-14T18	
*E3S8-24-14T24	
E3S8-2030-14T24	

(*) w/ 2 sets of Faucet Holes

Bowl Sizes:

15" x 15"

18" X 18"

18" X 24"

24" X 24"

20" x 30"

10" DEEP	
18 Gauge	Qty
E3S8-1014-10T15	

Bowl Sizes:

10" X 14"



FEATURES:

- * Standard 18 Gauge Type 300 stainless steel with # 4 polish, satin finish
- * 12" & 14" Deep Bowls
- * All Corners, both vertical and horizontal, coved at 3/4" radius
- * Bottoms of bowls formed for drainage to 3-1/2" diameter die stamped opening
- * Full length 10" High Boxed Backsplash, with 2" return to wall at 45 degree and 1" tile edge
- * 1" Faucet Holes in Backsplash
- * All outside corners of assembly are Bullnosed to provide safe, clean and polished edge
- * Standard galvanizes legs 1-5/8" diameter
- Legs located directly under sink bowls, providing increased stability and maximum weight support

CONSTRUCTION:

Top: Stainless Steel Sinks are TIG welded, Exposed welds

are polished to match adjacent surface.

Bases: Galvanized Base

MATERIAL:

Bowls & 18 gauge stainless Steel

Type 300 stainless steel with # 4 polish, satin finish Top:

1 5/8" Round O.D., galvanzied steel Leas:

Gussets: Galvanized

1" adjustable plastic bullet feet Feet:

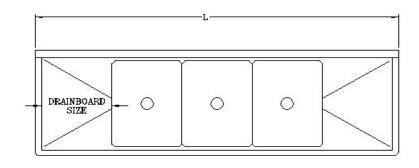
John Boos & Co

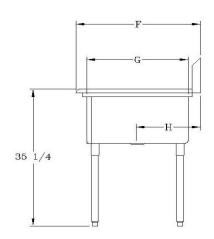
3601 S. Banker Street - Effingham, IL 62401 Phone: 217-347-7701 - Fax: 217-347-7705

Email: sales@johnboos.com - Web-site: www. johnboos.com

DETAILED SPECIFICATIONS

BOWLS	F	G	Н
10 X 14	19-7/8"	14"	10"
16 X 20	25-1/2"	20"	12-15/16"
18 X 18	23-1/2"	18"	11-15/16"
18 X 24	29-1/2"	24"	14-15/16"
24 X 24	29-1/2"	24"	14-15/16"



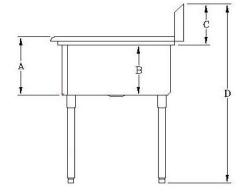


14-1/4"	
12"	
10"	
43-3/4"	

STANDARD 12" DEEP				
MODEL	BOWL SIZE	DIMENSIONS	DB	WT.
E3S8-1620-12T18	16 X 20 X 12	84" X 25-1/2"	18"	240
E3S8-18-12T18	18 X 18 X 12	90" X 23-1/2"	18"	240
E3S8-1416-12-T12	14 X 16 X 12	66" X 21.5"	12"	200

Α	16-1/4"
В	14"
С	10"
D	43-3/4"

STANDARD 14" DEEP				
MODEL	BOWL SIZE	DIMENSIONS	DB	WT.
E3S8-15-14T15	15 x 15 x 14	75" x 20-1/2"	15"	231
E3S8-18-14T18	18 X 18 X 14	90" X 23-1/2"	18'	255
E3S8-18-14T24	18 X 18 X 14	102" X 29-1/2"	24"	265
E3S8-1824-14T24	18 X 24 X 14	104" X 29-1/2"	24"	288
E3S8-24-14T24	24 X 24 X 14	120" X 29-1/2"	24"	270
E3S8-2030-14T24	20" x 30" x 14	108" x 35.1/2"	24"	291



STANDARD 10" DEEP				
MODEL	BOWL SIZE	DIMENSIONS	DB	WT.
E3S8-18-14T18	18 X 18 X 14	84" X 23-1/2"	2	
E3S8-1014-10T15	10 X 14 X 10	60" X 19-7/8"	15"	95

All dimensions are typical.

Tolerance +/- .500".

All units ship unassembled for reduced shipping cost.

A 12" B 10" C 10" D 39-3/4"

John Boos & Co

3601 S. Banker Str - Effingham, IL 62401 Phone: 217-347-7701 - Fax: 217-347-7705 Email: sales@johnboos.com - Web-site: www.johnboos.com

