

"ESS" Stainless Steel Top Work Tables

w/ 16 Gauge Stainless Steel Work Top w/ Galvanized Base and Undershelf



FEATURES:

- * 16 Gauge Stainless Steel Top
 Type 300 stainless steel with # 4 polish, satin finish
- * Top is **Sound Deadened**
- * Reinforced with 1"x2" channel running entire length of table
- * 1 1/2" <u>Stallion Edge</u> on front and rear with side edges 90 degree bend down for table line-up
- * Galvanized Base and Undershelf
- * Undershelf is secured in a fixed position, 12" above floor
- * Adjustable bullet feet
- * Shipped knocked-down, easy to assemble
- * Optional drawers, casters, pot racks, etc. available
- * All models are approved by the National Sanitation Foundation and the U.S. Department of Agriculture.

CONSTRUCTION:

Top: Stainless Steel Tops are TIG welded, Exposed welds are

polished to match adjacent surface.

MATERIAL:

Top: 16 gauge stainless Steel

Type 300 stainless steel with # 4 polish, satin finish

Shelf: 18 gauge Galvanized Steel

** 36" Wide Tables, 16 Gauge Lower Shelf

Legs: 1 5/8" Round O.D., 16 gauge tubular galvanized steel

Gussets: Galvanized Steel

Feet: 1" adjustable galvanized bullet feet

AUTOQUOTES

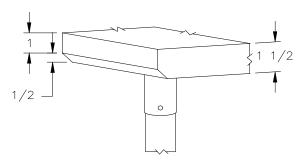






| 16 GAUGE TOP w/ UNDERSHELF | | | | | | | | | |
|----------------------------|-----|---------|-----|---------|-----|--|--|--|--|
| 24"WIDE | Qty | 30"WIDE | Qty | 36"WIDE | Qty | | | | |
| ESS069 | | ESS075 | | - | | | | | |
| ESS070 | | ESS076 | | ESS081 | | | | | |
| ESS071 | | ESS077 | | ESS082 | | | | | |
| ESS072 | | ESS078 | | ESS083 | | | | | |
| ESS072A | | ESS078A | | ESS083A | | | | | |
| ESS073 | | ESS079 | | ESS084 | | | | | |
| ESS073A | | ESS079A | | ESS084A | | | | | |
| ESS074 | | ESS080 | | ESS085 | | | | | |

Note: "ESS" standard w/stallion edge front and rear. For 1 1/2" backsplash, use prefix "U" I.E. UESSO69, same price.



STALLION SAFETY EDGE

OPTIONAL ACCESSORIES


| | MODEL# | Qty |
|------------------|--------|-----|
| DRAWER | | |
| DRAWER LOCK | | |
| ADJUSTABLE SHELF | | |
| CASTERS | | |
| OVERSHELVES | | |
| SINKS | | |
| POT RACK | | |
| WELDED SET-UP | | |

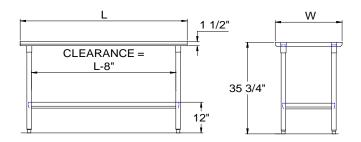
John Boos & Co

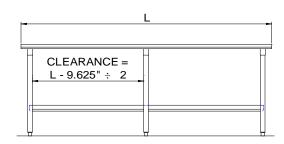
3601 S. Banker Street - Effingham, IL 62401 Phone: 217-347-7701 - Fax: 217-347-7705

Email: sales@johnboos.com - Web-site: www. johnboos.com

DETAILED SPECIFICATIONS







All units ship unassembled for reduced shipping cost. Units 7 ft. and larger are furnished with six legs. All dimensions are typical. Tolerance +/- .500".

Finished size of undershelf.

Shelf length = length minus 4.875"

Shelf width = width minus 4.25"

16 GAUGE TOP & UNDERSHELF

| L | 24" WIDE | WT. | 30" WIDE | WT. | 36" WIDE | WT. | | | | |
|-----|----------|-----|----------|-----|----------|-----|--|--|--|--|
| 36 | ESS069 | 52 | ESS075 | 59 | - | - | | | | |
| 48 | ESS070 | 64 | ESS076 | 76 | ESS081 | 82 | | | | |
| 60 | ESS071 | 76 | ESS077 | 92 | ESS082 | 98 | | | | |
| 72 | ESS072 | 97 | ESS078 | 111 | ESS083 | 144 | | | | |
| 84 | ESS072A | 108 | ESS078A | 125 | ESS083A | 135 | | | | |
| 96 | ESS073 | 118 | ESS079 | 139 | ESS084 | 155 | | | | |
| 108 | ESS073A | 130 | ESS079A | 153 | ESS084A | 171 | | | | |
| 120 | ESS074 | 142 | ESS080 | 167 | ESS085 | 187 | | | | |

John Boos & Co

3601 S. Banker Str. - Effingham, IL 62401 Phone: 217-347-7701 - Fax: 217-347-7705 Email: sales@johnboos.com - Web-site: www.johnboos.com

