

# "ESSRB" Stainless Steel Top Tables with RISERS

w/ 16 Gauge Stainless Steel Work Top w/ Galvanized Base and Bracing

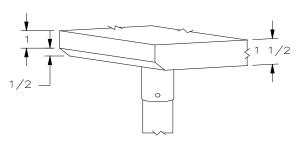




16 GAUGE TOP w/ BRACING									
24"WIDE	Qty	30"WIDE	Qty	36"WIDE	Qty				
ESS120		ESS126		-					
ESS121		ESS127		ESS132					
ESS122		ESS128		ESS133					
ESS123		ESS129		ESS134					
ESS123A		ESS129A		ESS134A					
ESS124		ESS130		ESS135					
ESS124A		ESS130A		ESS135A					
ESS125		ESS131		ESS136					

#### **FEATURES:**

- \* 16 Gauge Stainless Steel Top with 6" Riser Type 300 stainless steel with # 4 polish, satin finish
- \* Top is Sound Deadened
- \* Reinforced with 1"x2" channel running entire length of table
- \* 1 1/2" <u>Stallion Edge</u> on front and rear with side edges 90 degree bend down for table line-up
- \* Galvanized Base and Undershelf
- \* Bracing adjustable to desired height
- \* Adjustable bullet feet
- \* Shipped knocked-down, easy to assemble
- \* Optional drawers, casters, pot racks, etc. available
- \* All models are approved by the National Sanitation Foundation and the U.S. Department of Agriculture.



STALLION SAFETY EDGE

### **CONSTRUCTION:**

Top: Stainless Steel Tops are TIG welded, Exposed welds

are polished to match adjacent surface.

# **MATERIAL:**

Top: 16 gauge stainless Steel

Type 300 stainless steel with # 4 polish, satin finish

Bracing: 1 1/4" Round O.D. 18 gauge tubular galvanized steel Legs: 1 5/8" Round O.D., 16 gauge tubular galvanized steel

Gussets: Galvanized Steel

Feet: 1" adjustable galvanized bullet feet

# OPTIONAL ACCESSORIES

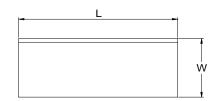
	MODEL#	Qty
DRAWER		
DRAWER LOCK		
CASTERS		
OVERSHELVES		
SINKS		
POT RACK		
WELDED SET-UP		

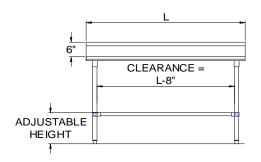
# John Boos & Co

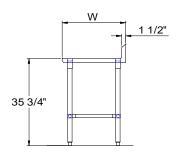
3601 S. Banker Street - Effingham, IL 62401 Phone: 217-347-7701 - Fax: 217-347-7705

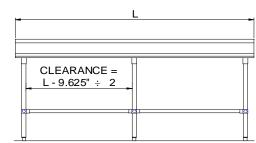
Email: sales@johnboos.com - Web-site: www. johnboos.com

# **DETAILED SPECIFICATIONS**









All units ship unassembled for reduced shipping cost.

Units 7 ft. and larger are furnished with six legs.

All dimensions are typical.

Tolerance +/- .500".

### 16 GAUGE TOP & BRACING

L	24" WIDE	WT.	30" WIDE	WT.	36" WIDE	WT.
36	ESS120	49	ESS126	53	-	-
48	ESS121	58	ESS127	64	ESS132	72
60	ESS122	69	ESS128	76	ESS133	80
72	ESS123	79	ESS129	87	ESS134	93
84	ESS123A	93	ESS129A	103	ESS134A	110
96	ESS124	107	ESS130	118	ESS135	127
108	ESS124A	117	ESS130A	130	ESS135A	139
120	ESS125	127	ESS131	141	ESS136	151

# John Boos & Co

3601 S. Banker Str. - Effingham, IL 62401 Phone: 217-347-7701 - Fax: 217-347-7705 Email: sales@johnboos.com - Web-site: www.johnboos.com



July 2013