

"GMT" Stainless Steel Breaking Tables

w/ 1 1/2" High Density Polyethylene Flat Top (w/ 2-3/4" pieces) w/ Stainless Steel Base and Bracing



FEATURES:

- * 1 1/2" thick High Density Polyethylene Top (w/ 2-3/4" pieces) sectioned per National Sanitation Foundation regulations also available with 1 1/2" thick Hard Rock Maple Top, top style "SCT" flat top
- * One piece High Density Polyethylene Top available at no extra charge must specify
- * Top is held in place by welded clips, removable for ease in cleaning
- * Stainless Steel Base, Bracing Type 300 stainless steel with # 4 polish, satin finish
- * Adjustable bullet feet
- * Shipped Standard **Welded Set-Up**, available knocked-down must specify
- * Optional drawers, casters, pot racks, etc. available
- * All models are approved by the National Sanitation Foundation and the U.S. Department of Agriculture.

CONSTRUCTION:

MATERIAL:

Top:

Frame:

Bracing:

Legs:

Feet:

Stainless Steel Bases are TIG welded
Exposed welds are polished to match adjacent surface

1" adjustable stainless steel bullet feet

High Density Polyethylene

4 polish, satin finish

4 polish, satin finish

4 polish, satin finish

OPTIONAL ACCESSORIES

	MODEL #	Qty
DRAWER		
DRAWER LOCK		
CASTERS		
LOWER SHELVES		
MEAT BOAT RACK		
PAPER HOLDER		
POT RACK		
K.D. easy - to - assemble		

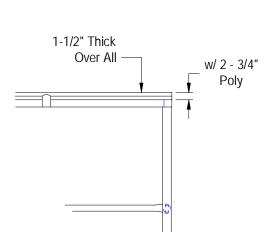
1 1/2" Square O.D. 18 gauge type 300 tubular stainless steel

1 1/4" Round O.D. 18 gauge type 300 tubular stainless steel

1 5/8" Round O.D., 16 gauge type 300 tubular stainless steel

John Boos & Co

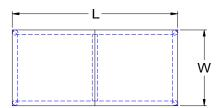
3601 S. Banker Street - Effingham, IL 62401 Phone: 217-347-7701 - Fax: 217-347-7705 Email: sales@johnboos.com - Web-site: www. johnboos.com

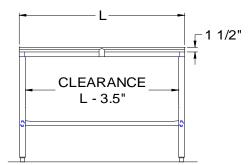


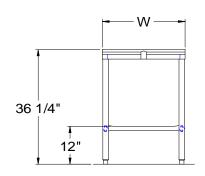


1 1/2" POLY TOP w/ STAINLESS STEEL BASE and BRACING							
24"WIDE	Qty	30"WIDE	Qty	36"WIDE	Qty		
GMT001		-		-			
GMT002		GMT008		-			
GMT003		GMT009		GMT014			
GMT004		GMT010		GMT015			
GMT005		GMT011		GMT016			
GMT006		GMT012		GMT017			
GMT007		GMT013		GMT018			

DETAILED SPECIFICATIONS







Shipped Standard Welded Set-Up Units 7 ft. and larger are furnished with six legs. All dimensions are typical.

Tolerance +/- .500".

1 1/2" HIGH DENSITY POLYETHYLENE TOP & BRACING

L	24" WIDE	WT.	30" WIDE	WT.	36" WIDE	WT.
24	GMT001	59	-	-	-	-
30	GMT002	67	GMT008	79	-	-
36	GMT003	76	GMT009	89	GMT014	102
40	GMT004	84	GMT010	96	GMT015	110
50	GMT005	101	GMT011	120	GMT016	133
60	GMT006	116	GMT012	137	GMT017	159
72	GMT007	133	GMT013	150	GMT018	183

John Boos & Co



3601 S. Banker Str.- Effingham, IL 62401 Phone: 217-347-7701 - Fax: 217-347-7705 Email: sales@johnboos.com - Web-site: www.johnboos.com

July 2013

John Boos is constantly engaged in a program of improving products and therefore reserves the right to change specification without prior notice