

"S14GB" Stainless Steel Top Work Tables

w/ 14 Gauge Stainless Steel Work Top w/ Galvanized Base and Bracing



AUTOQUOTES

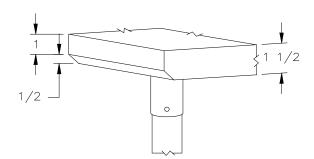






14 GAUGE TOP w/ BRACING								
24"WIDE	Qty	30"WIDE	Qty	36"WIDE	Qty			
S14103		S14109		-				
S14104		S14110		S14115				
S14105		S14111		S14116				
S14106		S14112		S14117				
S14106A		S14112A		S14117A				
S14107		S14113		S14118				
S14107A		S14113A		S14118A				
S14108		S14114		S14119				

Note: "S14GB" standard w/stallion edge front and rear. For 1 1/2" backsplash, use prefix "U" I.E. US14103, same price.



STALLION SAFETY EDGE

OPTIONAL ACCESSORIES

	MODEL#	Qty
DRAWER		
DRAWER LOCK		
CASTERS		
OVERSHELVES		
SINKS		
POT RACK		
WELDED SET-UP		

FEATURES:

- * 14 Gauge Stainless Steel Top
 Type 300 stainless steel with # 4 polish, satin finish
- * Top is Sound Deadened
- * Reinforced with 1"x2" channel running entire length of table
- * 1 1/2" **Stallion Edge** on front and rear with side edges 90 degree bend down for table line-up
- * Galvanized Base and Bracing
- * Bracing adjustable to desired height
- * Adjustable bullet feet
- * Shipped knocked-down, easy to assemble
- * Optional drawers, casters, pot racks, etc. available
- * All models are approved by the National Sanitation Foundation and the U.S. Department of Agriculture.

CONSTRUCTION:

Top: Stainless Steel Tops are TIG welded, Exposed welds are

polished to match adjacent surface.

MATERIAL:

Top: 14 gauge stainless Steel

Type 300 stainless steel with # 4 polish, satin finish
Bracing: 1 1/4" Round O.D. 18 gauge tubular galvanized steel
Legs: 1 5/8" Round O.D., 16 gauge tubular galvanized steel


Gussets: Galvanized Steel

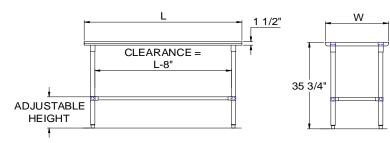
Feet: 1" adjustable galvanized bullet feet

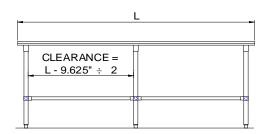
3601 S. Banker Street - Effingham, IL 62401 Phone: 217-347-7701 - Fax: 217-347-7705

Email: sales@johnboos.com - Web-site: www. johnboos.com

DETAILED SPECIFICATIONS







All units ship unassembled for reduced shipping cost.

Units 7 ft. and larger are furnished with six legs.

All dimensions are typical.

Tolerance +/- .500".

14 GAUGE TOP & BRACING

L	24" WIDE	WT.	30" WIDE	WT.	36" WIDE	WT.
36	S14103	50	S14109	55	-	-
48	S14104	60	S14110	67	S14115	75
60	S14105	70	S14111	79	S14116	88
72	S14106	80	S14112	91	S14117	101
84	S14106A	95	S14112A	107	S14117A	119
96	S14107	109	S14113	122	S14118	136
108	S14107A	119	S14113A	134	S14118A	150
120	S14108	129	S14114	146	S14119	163

John Boos & Co

3601 S. Banker Str. - Effingham, IL 62401 Phone: 217-347-7701 - Fax: 217-347-7705 Email: sales@johnboos.com - Web-site: www.johnboos.com



July 2013