

"S16B" Stainless Steel Top Work Tables

w/ 16 Gauge Stainless Steel Work Top w/ Stainless Steel Base and Bracing



AUTOQUOTES

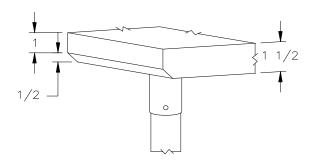






16 GAUGE TOP w/ BRACING								
24"WIDE	Qty	30"WIDE	Qty	36"WIDE	Qty			
S16035		S16041		-				
S16036		S16042		S16047				
S16037		S16043		S16048				
S16038		S16044		S16049				
S16038A		S16044A		S16049A				
S16039		S16045		S16050				
S16039A		S16045A		S16050A				
S16040		S16046		S16051				

Note: "S16B" standard w/stallion edge front and rear. For 1 1/2" backsplash, use prefix "U" I.E. US16035, same price.



STALLION SAFETY EDGE

OPTIONAL ACCESSORIES

	MODEL#	Qty			
DRAWER					
DRAWER LOCK					
CASTERS					
OVERSHELVES					
SINKS					
POT RACK					
WELDED SET-UP					

FEATURES:

- * 16 Gauge Stainless Steel Top
 Type 300 stainless steel with # 4 polish, satin finish
- * Top is Sound Deadened
- * Reinforced with 1"x2" channel running entire length of table
- * 1 1/2" **Stallion Edge** on front and rear with side edges 90 degree bend down for table line-up
- * Stainless Steel Base and Bracing
 Type 300 stainless steel with # 4 polish, satin finish
- * Bracing adjustable to desired height
- * Adjustable bullet feet
- * Shipped knocked-down, easy to assemble
- * Optional drawers, casters, pot racks, etc. available
- * All models are approved by the National Sanitation Foundation and the U.S. Department of Agriculture.

CONSTRUCTION:

Top: Stainless Steel Tops are TIG welded, Exposed welds are

polished to match adjacent surface.

MATERIAL:

Top: 16 gauge stainless Steel

Type 300 stainless steel with # 4 polish, satin finish

Bracing: 1 1/4" Round O.D. 18 gauge type 300 tubular stainless steel

4 polish, satin finish

Legs: 1 5/8" Round O.D., 16 gauge type 300 tubular stainless steel

4 polish, satin finish

Gussets: Stainless steel


Feet: 1" adjustable stainless steel bullet feet

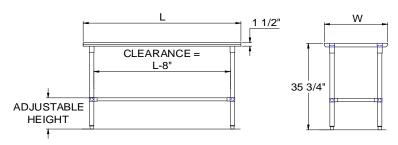
John Boos & Co

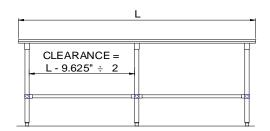
3601 S. Banker Street - Effingham, IL 62401 Phone: 217-347-7701 - Fax: 217-347-7705

Email: sales@johnboos.com - Web-site: www. johnboos.com

DETAILED SPECIFICATIONS







All units ship unassembled for reduced shipping cost.

Units 7 ft. and larger are furnished with six legs.

All dimensions are typical.

Tolerance +/- .500".

16 GAUGE TOP & BRACING

L	24" WIDE	WT.	30" WIDE	WT.	36" WIDE	WT.
36	S16035	46	S16041	50	-	-
48	S16036	54	S16042	60	S16047	66
60	S16037	63	S16043	70	S16048	77
72	S16038	72	S16044	80	S16049	89
84	S16038A	85	S16044A	94	S16049A	104
96	S16039	97	S16045	108	S16050	119
108	S16039	106	S16045A	118	S16050A	130
120	S16040	114	S16046	128	S16051	141

John Boos & Co

3601 S. Banker Str - Effingham, IL 62401 Phone: 217-347-7701 - Fax: 217-347-7705 Email: sales@johnboos.com - Web-site: www.johnboos.com



July 2013