

"TC-3" Stainless Steel Cutting Tables

w/ 3/4" High Density Polyethylene Flat Top w/ Stainless Steel Base and Bracing





3/4" POLY TOP w/ STAINLESS STEEL BASE and BRACING									
24"WIDE	Qty	30"WIDE	Qty	36"WIDE	Qty				
TC043		TC050		TC057					
TC044		TC051		TC058					
TC045		TC052		TC059					
TC046		TC053		TC060					
TC047		TC054		TC061					
TC048		TC055		TC062					
TC048A		TC055A		TC062A					
TC049		TC056		TC063					

FEATURES:

- * 3/4" thick **High Density Polyethylene Top**, sectioned per NSF regulation also available with 1/2" or 1" thick High Density Polyethylene and 1 1/2" thick Hard Rock Maple Top, top style "SCT" flat top
- * One piece High Density Polyethylene Top available at no extra charge must specify
- * Top is held in place by welded clips, removable for ease in cleaning
- * Stainless Steel Base, Bracing
 Type 300 stainless steel with # 4 polish, satin finish
- * Adjustable bullet feet
- * Shipped Standard **Welded Set-Up**, available knocked-down must specify
- * Optional drawers, casters, pot racks, etc. available
- * All models are approved by the National Sanitation Foundation and the U.S. Department of Agriculture.

3/4" Poly

CONSTRUCTION:

Stainless Steel Bases are TIG welded
 Exposed welds are polished to match adjacent surface

MATERIAL:

Top: High Density Polyethylene

Frame: 1 1/2" Square O.D. 18 gauge type 300 tubular stainless steel

4 polish, satin finish

Bracing: 1 1/4" Round O.D. 18 gauge type 300 tubular stainless steel

4 polish, satin finish

Legs: 1 5/8" Round O.D., 16 gauge type 300 tubular stainless steel

4 polish, satin finish

Feet: 1" adjustable stainless steel bullet feet

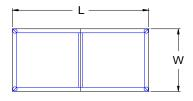
OPTIONAL ACCESSORIES

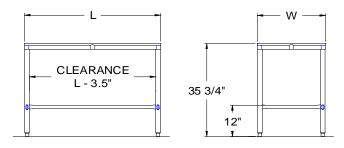
	MODEL#	Qty
DRAWER		
DRAWER LOCK		
CASTERS		
LOWER SHELVES		
MEAT BOAT RACK		
PAPER HOLDER		
K.D. easy - to - assemble		

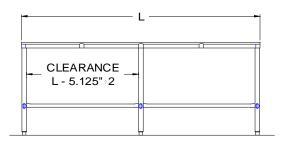
John Boos & Co

3601 S. Banker Street - Effingham, IL 62401 Phone: 217-347-7701 - Fax: 217-347-7705 Email: sales@johnboos.com - Web-site: www. johnboos.com

DETAILED SPECIFICATIONS







Shipped Standard Welded Set-Up

Units 7 ft. and larger are furnished with six legs.

All dimensions are typical.

Tolerance +/- .500".

3/4" HIGH DENSITY POLYETHYLENE TOP & BRACING

L	24" WIDE	WT.	30" WIDE	WT.	36" WIDE	WT.
36	TC043	48	TC050	55	TC057	62
48	TC044	58	TC051	69	TC058	78
60	TC045	68	TC052	85	TC059	91
72	TC046	81	TC053	98	TC060	111
84	TC047	94	TC054	119	TC061	135
96	TC048	104	TC055	126	TC062	149
108	TC048A	117	TC055A	138	TC062A	160
120	TC049	129	TC056	150	TC063	170

John Boos & Co

3601 S. Banker Str- Effingham, IL 62401 Phone: 217-347-7701 - Fax: 217-347-7705 Email: sales@johnboos.com - Web-site: www.johnboos.com



July 2013

John Boos is constantly engaged in a program of improving products and therefore reserves the right to change specification without prior notice