

TEM NO		
ROJECT		
OCATION		
DATE	QTY	



KSDD SERIES Direct Draw Beer Coolers

M	IODELS
	KSDD24

KSDD21
KSDD59
KSDD69
KSDD79
KSDD95

FEATURES

CONSTRUCTION

- Stainless steel top
- Black vinyl coated steel finish on front, door, sides and back
- Galvanized steel interior with stainless steel floors
- Foamed-in-place with low ODP polyurethane insulation
- Wall thickness: 1¹/₂"
- Interior fluorescent light (except for KSDD24)
- Standard analog thermostat
- 3" diameter polished stainless steel draft towers cooled by continuous cold air circulation through channel air distribution system
- KSDD59 and KSDD69 standard with (1) 2-way gas valve, KSDD79 has (1) 3-way valve and KSDD95 has (1) 4-way valve
- Heavy-duty stainless steel threshold guard
- Standard casters on KSDD24
- Standard glass rail on KSDD24

DOORS

- Standard door locks on each door
- Magnetic door gaskets, removable without tools
- Door openings have plastic breaker strips to reduce condensation

REFRIGERATION

- Self-contained refrigeration system metered by capillary tube
- Front breathing compressor on left side
- KSDD24 model is rear breathing with internal drain, internal CO2 chain harness. Other models have knockout plate for external CO2 placement.
- Evaporator coils are mounted to left side and are epoxy-coated to resist corrosion
- Evaporator coils feature large fan motor and blades for greater air flow
- Condensate evaporator
- Access to slide-out condensing unit behind front grille for easy cleaning and service

- Rear drain connection for drip pan located in rear of compressor housing
- Refrigerant: R-134a
- Temperature range: 33° to 38°F (.5° to 3°C)

WARRANTY

• Standard limited four year extended compressor and one year limited parts and labor

OPTIONS

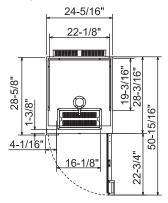
- □ Floor protector
- □ 3" casters
- □ Single tap draft tower
- Double tap draft tower

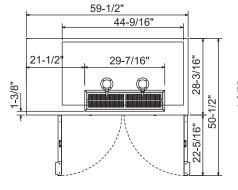


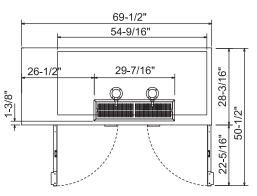
TECHNICAL SPECIFICATIONS

	DIMENSIONS (in.)		DIMENSIONS (mm)				UNIT	NO. OF	NO. OF	NO. OF	NO. OF	SHIP CU.	SHIP WT.		
MODEL	L	D	H*	L	D	H*	VOLTS	AMPS	H.P.	DOORS	TOWERS	TAPS	KEGS**	FT.	(LB/KG)
KSDD24	245/16	311/8	541/8	618	791	1375	115	2.5	1/6	1	1 single	1	1	21.0	181/82
KSDD59	591/2	283/16	511/4	1283	716	1302	115	6.6	1/3	2	2 single	2	3	51.0	310/141
KSDD69	69 ¹ / ₂	283/16	511/4	1765	716	1302	115	6.6	1/3	2	2 single	2	3	59.0	356/162
KSDD79	80	283/16	511/4	2032	716	1302	115	6.6	1/3	3	1 single, 1 double	3	4	68.0	375/170
KSDD95	95 ¹ / ₂	28 ³ /16	511/4	2426	716	1302	115	7.2	1/3	3	2 double	4	5	81.0	418/190

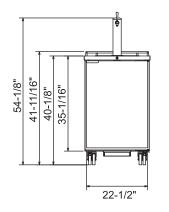
*Height includes draft towers **Keg capacity: 16 gallon.



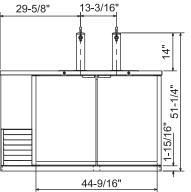




KSDD24 PLAN VIEW



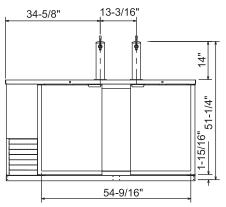
KSDD59 PLAN VIEW





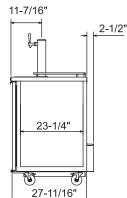
KSDD59 ELEVATION VIEW

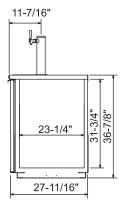
KSDD69 PLAN VIEW



KSDD69 ELEVATION VIEW

KSDD24 ELEVATION VIEW

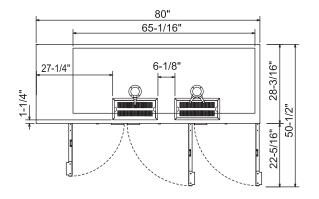


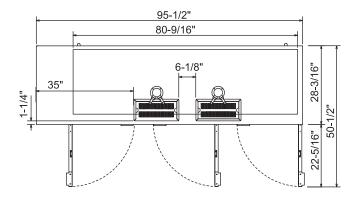


KSDD24 SIDE VIEW

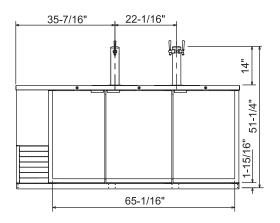
KSDD59 & KSDD69 SIDE VIEW





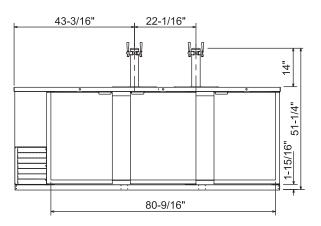


KSDD79 PLAN VIEW

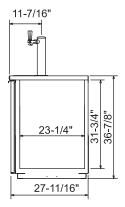


KSDD79 ELEVATION VIEW

KSDD95 PLAN VIEW



KSDD95 ELEVATION VIEW



KSDD79 & KSDD95 SIDE VIEW

LISTINGS



HOOKUP

All models via plug in, 8 foot long flexible three wire 16 gauge cord with molded plug.





BID SPECIFICATIONS

Item no. KSDD Provide _____ Direct Draw Beer Coolers, Kool Star model no. KSDD

Beer coolers will feature stainless steel top and black vinyl coated steel finish on front, door, sides and back. Interior will be galvanized steel with stainless steel floors. Doors will have standard locks. Door openings will have plastic breaker strips to reduce conden-sation. A heavy-duty stainless steel threshold guard will also be standard.

Standard three-inch diameter

polished stainless steel draft towers will be cooled by continuous cold air circulation through the channel air distribution system.

KSDD59 and KSDD69 models will be standard with (1) 2-way gas valve, the KSDD79 model will have (1) 3-way valve and the KSDD95 model will have (1) 4-way valve.

The refrigeration system will be self-contained and use R-134a refrigerant. The temperature range will be 33° to 38°F (.5° to 3°C). System will be equipped with coated evaporator coils and a condensate evaporator. Condensing unit will be slide-out type for easy cleaning and service.

KSDD24 model will be rear breathing with internal drain and internal CO² chain harness. Other models will have knockout plate for external CO² placement.

Beer cooler to have standard limited 4 year extended compressor warranty and one year limited parts and labor warranty.

Beer cooler to be ETL listed in the U.S. and Canada and ETL Sanitation listed.

NOTE: Cabinet designed for optimum performance in air-conditioned area at 75°F ambient and 55% relative humidity. All specifications subject to change without notice.



