

TEM NO	
PROJECT _	
LOCATION	
DATE	QTY



KSPT SERIES Pizza Prep Units

□ KSPT67

□ KSPT93

Drop-in section:

- Fans force cold air into this enclosed area keeping stored food items consistently cold
- A stainless steel divider prevents food spillage into the storage area beneath
- Accomodates 6" deep pans (4" standard)

FEATURES

CONSTRUCTION

- Stainless steel interior and exterior
- Foamed-in-place with low ODP polyurethane insulation
- Wall thickness: 1.75"
- Insulated top lids
- 1/2" thick, 19" deep reversible cutting
- Standard 1/3 size pans
- Adjustable heavy-duty vinyl-coated shelves
- 6" diameter casters

DOORS

- Self-closing
- Heavy-duty ergonomic handle
- Standard door swing configuration:
- KSPT44hinged left - KSPT67left hinged left, right hinged right
- KSPT93.....left hinged left, middle hinged left, right hinged right

- Door width:
- KSPT44......297/8"
- KSPT67 and KSPT9326"

REFRIGERATION

- Self-contained forced air refrigeration system
- Coated evaporator coil
- Refrigerant:

KSPT44 and KSPT67.....R134a KSPT93......R404A

• Temperature range: 32° to 40°F (0° to 4° C)

WARRANTY

- Standard limited three year parts and labor
- · Additional two year coverage on compressor part

O)	ľ.	Ц	O	N	5

☐ Single or double overshelf



□ Refrigerated drawers



BID SPECIFICATIONS

Item no. KSPT____. Provide _ Unit(s), Kool Star model no. KSPT_

Prep unit will be constructed of stainless steel interior and exterior. Standard features will include a 1/2" thick, 19" deep reversible cutting board, 1/3 size pans, insulated lids,

adjustable heavy-duty vinyl-coated shelves and 6" diameter casters.

The refrigeration system will be selfcontained. KSPT44 and KSPT67 will contain R-134a refrigerant while the KSPT93 will contain R404A. The temperature range will be 32° to 40° F (0° to 4° C).

Prep unit to have standard limited three year parts and labor with additional two year coverage on compressor part.

Prep unit to be UL, C-UL and ETL Sanitation listed.

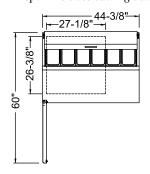


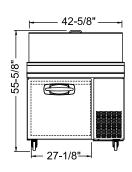


TECHNICAL SPECIFICATIONS

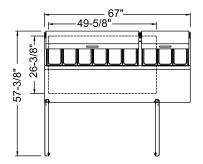
	DIMENSIONS (in.)			ENSI (mm)	-			UNIT	NO. OF	NO. OF	NO. OF	CAP. CU.	SHIP CU.	SHIP WT.	
MODEL	L	D*	H**	L	D*	H**	VOLTS	AMPS	H.P.	DOORS	SHELVES	PANS	FT.	FT.	(LB/KG)
KSPT44	443/8	361/2	427/8	1127	927	1089	115	6.5	3/8	1	2	(6) 1/3	9.7	43.2	309/140
KSPT67	67	361/2	427/8	1702	927	1089	115	6.5	3/8	2	4	(9) 1/3	17.8	64.4	548/249
KSPT93	931/4	361/2	427/8	2369	927	1089	115	7.5	1/2	3	6	(12) 1/3	27.2	89.0	698/317

^{*}Depth includes cutting board. **Height includes casters.

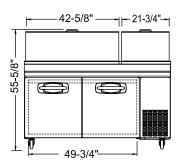


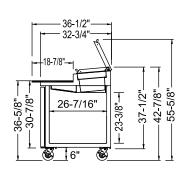


KSPT44 PLAN VIEW

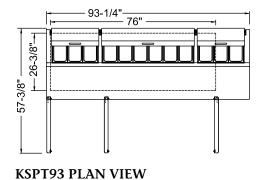


KSPT44 ELEVATION VIEW

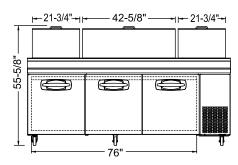




KSPT67 PLAN VIEW



KSPT67 ELEVATION VIEW



SIDE VIEW -ALL MODELS

KSPT93 ELEVATION VIEW

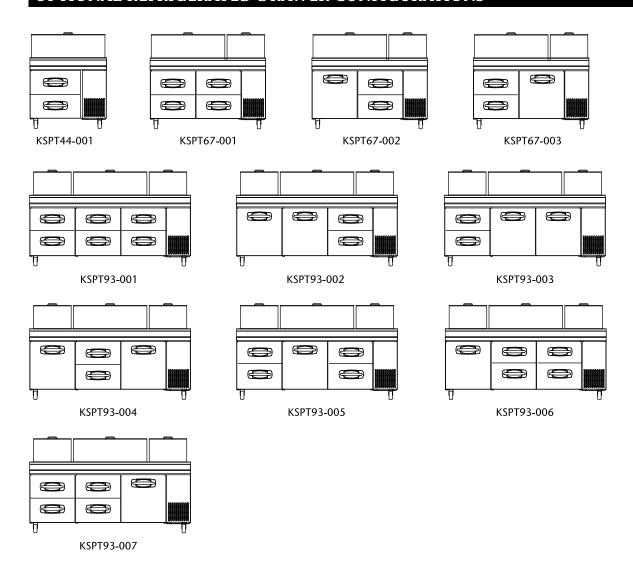
HOOKUP

All models via plug in, 9 foot long flexible three wire 14/3 cord with molded plug.

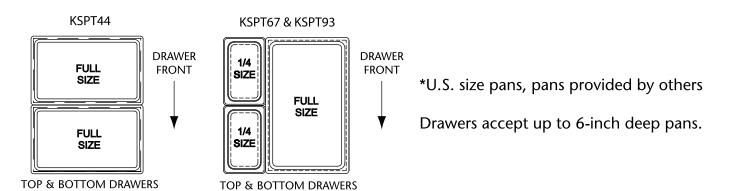




OPTIONAL REFRIGERATED DRAWER CONFIGURATIONS

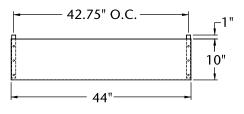


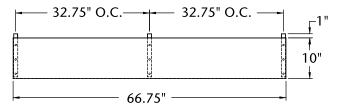
PAN CONFIGURATIONS FOR REFRIGERATED DRAWERS





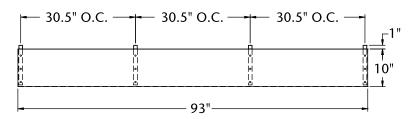
OPTIONAL OVERSHELF SPECIFICATIONS



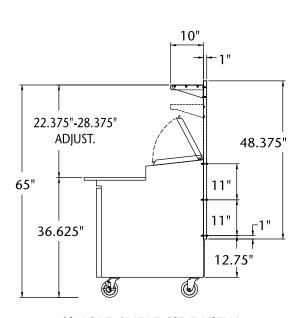


PLAN VIEW KSPT44

PLAN VIEW KSPT67



PLAN VIEW KSPT93



10" 1.25" 12" MIN. 18" MAX. 40.375" 60.375" 22.375"-28.375" ADJUST. 77" 11" 11" 36.625" 12.75"

SINGLE SHELF SIDE VIEW

DOUBLE SHELF SIDE VIEW

NOTE: Cabinet designed for optimum performance in air-conditioned area at 75°F ambient and 55% relative humidity. All specifications subject to change without notice.



