



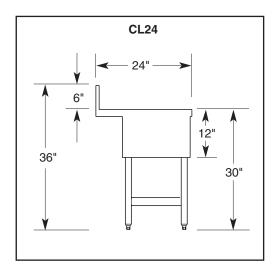
Model Nos.:

CL12HS
CL18HS
CL18RSC
CL18RSCH
CL18RLW
CL18RD
CL18RSD
CL18BSU
CL18DDGS
CL18RBSC
CLDC90

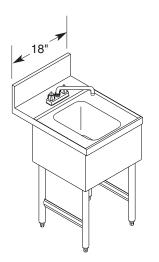
- 304 Stainless Steel, Welded and Polished Top Assembly, Front Apron and Ends
- 20-Gauge Polished, Deep-Drawn 304 Stainless Steel Tanks (Where Applicable)
- Galvanized Steel Understructure
- Legs: Stainless Steel Tube and Welded Cross-Brace Construction with High-Impact Plastic Adjustable Feet
- Stainless Steel Drain with 1 1/2" Standard Male Pipe Thread, Gasket and Nut -- Field Installed (Where Applicable)
- Constructed to Meet NSF Specifications



Specifications



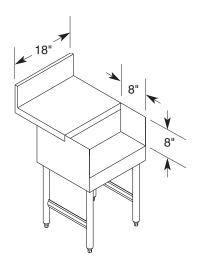
CL18HS Hand Sink



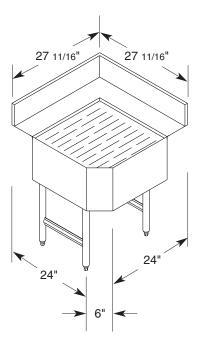
Dimensions on CL12HS are 12" left to right.

Includes:
Deck Mount Faucet (4" Centers)
3" Strainer Basket Drain Assembly
Bowl 10" x 14" x 9 1/2" Deep

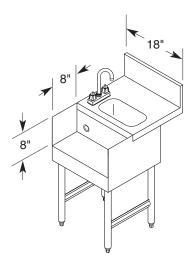
CL18RSD Recess Step Down



CLDC90 Drainboard Corner

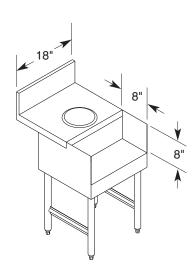


CL18RSC Recess/Sink Combination



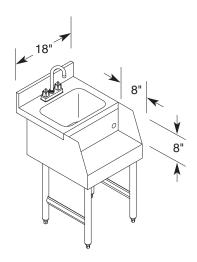
Includes: Gooseneck Faucet (4" Centers) 3" Strainer Basket Drain Assembly Bowl 6" x 12" x 6" Deep

CL18RLW Recess Liquid Waste



Includes: Liquid Waste with Removable Basket

CL18RSCH Recess/Sink Combination Hand Sink

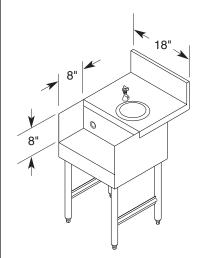


Includes: Gooseneck Faucet (4" Centers) 3" Strainer Basket Drain Assembly Bowl 10" x 14" x 9 3/4" Deep

Specifications

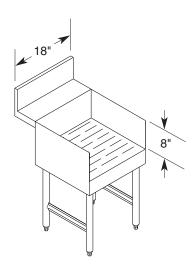
CL24

CL18RD Recess Dipperwell

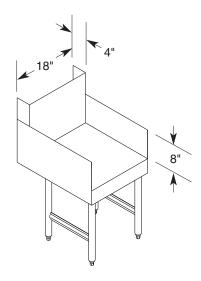


Includes: Dipperwell Dipperwell Faucet

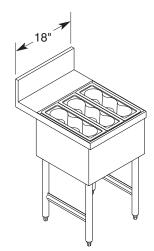
CL18DDGS <u>Drop Down Glass Shelf</u>



CL18RBSC Recess/Beer/Soda Chase



CL18BSU Bottle Storage Unit



Includes: 3 removable trays - storage for 9 bottles



La Crosse has a policy of continuous product improvement, and reserves the right to change design and specifications without notice.