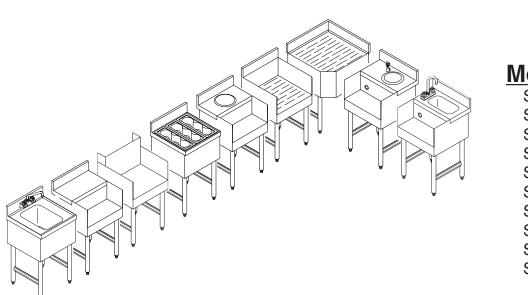
Specialty Units

SD19



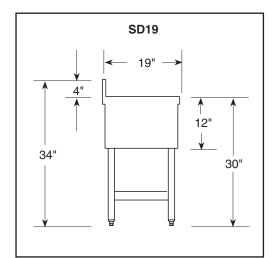


Model Nos.:

SD12HS SD18HS SD18RSC SD18RLW SD18RD SD18RSD SD18BSU SD18DDGS SD18RBSC SDDC90

- 304 Stainless Steel, Welded and Polished Top Assembly, Front Apron and Ends
- 20-Gauge Polished, Deep-Drawn 304 Stainless Steel Tanks (Where Applicable)
- Galvanized Steel Understructure
- Legs: Steel Tube and Welded Cross-Brace Construction, with Corrosion Resistant Hammertone Paint and High-Impact Plastic Adjustable Feet
- Stainless Steel Drain with 11/2" Standard Male Pipe Thread, Gasket and Nut -- Field Installed (Where Applicable)
- Constructed to Meet NSF Specifications

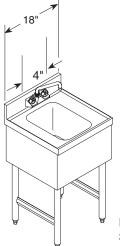




Specifications

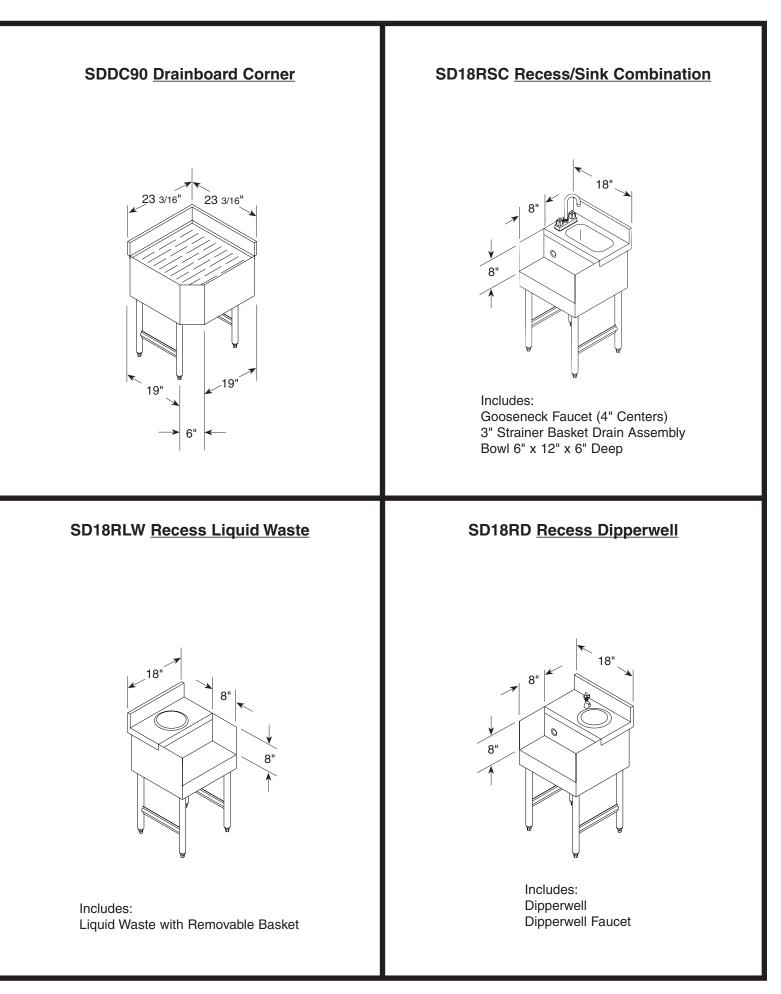
SD18RSD Recess Step Down

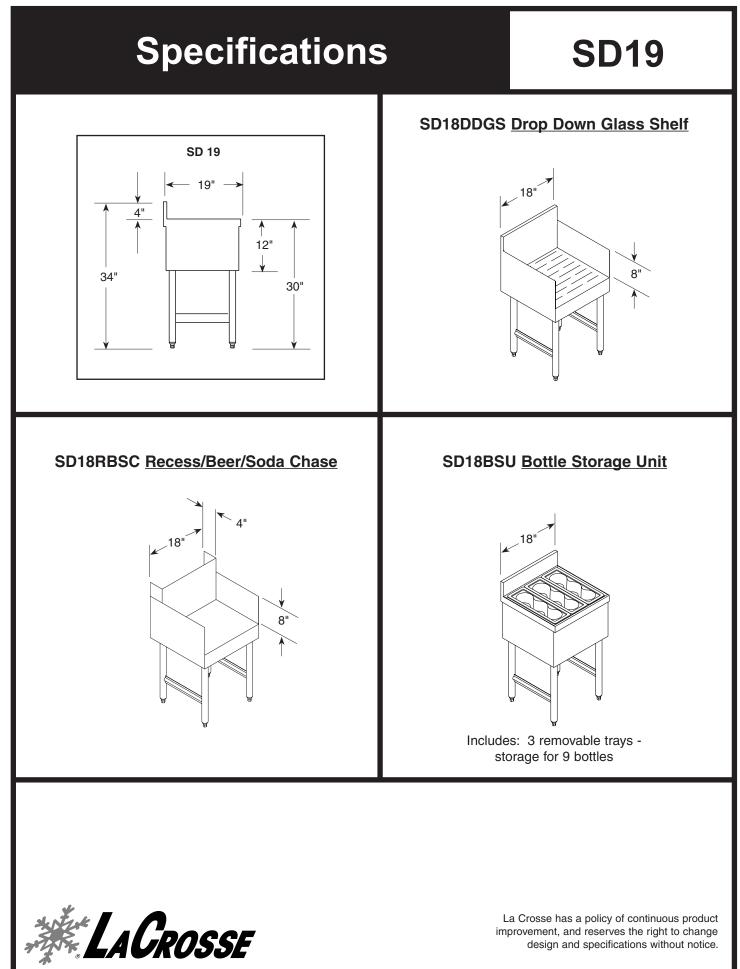
Includes: Wall Mount Faucet (4" Centers) 3" Strainer Basket Drain Assembly Bowl 10" x 14" x 9 3/4" Deep



Dimensions on SD12HS are 12" left to right.

SD18HS Hand Sink





W6636 L.B. White Road, Onalaska, WI 54650 | Ph: 608.783.2800 | Toll Free: 800.345.0018 | Fax: 608.783.6115 | www.lacrossecooler.com